



1

-

1



98:13 - NET PLAYING TIME 63:41 (1st 29:49 / 2nd 33:52)



# EKSTRAKLASA

## MATCH REPORT

Górnik Łęczna

v

Piaśt Gliwice

STADION GÓRNIKA ŁĘCZNA,  
2021-10-16, 12:30

47%	POSSESSION	53%
29:42 (16:03/13:39)	NET POSS. TIME	31:46 (12:23/19:23)
113223.51m	DISTANCE	111830.39m
79	SPRINTS	75
470	HIGH SPEED RUNS	465
1410.09m	SPRINT DISTANCE	1304.27m
S. Krykun (33.12km/h)	TOP SPEED	T. Alves (32.58km/h)
J. Gol (11343.49m)	MAX DISTANCE	P. Lipski (11333.94m)
S. Krykun (18)	MAX SPRINTS	T. Alves (17)



## GÓRNIK ŁĘCZNA PHYSICAL OVERVIEW

Player Name	Mins Played	Total Distance (m)	Top Speed (km/h)	Avg Speed (km/h)	High Intensity Activity	Sprints (> 25.20 km/h)		HSR (19.81-25.20 km/h)		Distance (m)			
						Dist (m)	No	Dist (m)	No	14.41-19.80 km/h	7.21-14.40 km/h	0.73-7.20 km/h	< 0.72 km/h
M. Gostomski	98:12	4993.80	26.70	3.05	None	0.00	None	0.00	0	79.08	954.50	3909.37	44.97
K. Pajnowski	98:12	9672.94	30.85	5.91	42	114.85	8	488.68	34	1159.26	4038.41	3758.42	113.32
Leandro	98:12	9604.62	30.56	5.87	57	206.18	9	657.54	48	1400.11	2768.23	4471.70	100.86
B. Rymaniak	98:12	9932.37	31.29	6.07	44	127.50	6	482.47	38	1127.49	3501.15	4644.88	48.88
T. Midzierski	98:12	9776.49	31.89	5.97	29	54.62	4	339.58	25	1169.22	3928.19	4220.28	64.60
A. Serrano	85:00	11287.95	28.48	7.97	70	78.93	5	853.80	65	2561.60	4644.16	2955.79	193.67
S. Krykun	89:43	10717.54	33.12	7.17	75	391.75	18	712.89	57	1625.41	4432.84	3497.91	56.74
T. Tymosiak	75:26	8236.57	28.90	6.55	35	70.73	5	381.69	30	1080.22	3476.79	3174.03	53.11
J. Gol	98:12	11343.49	26.58	6.93	29	15.17	1	364.21	28	2401.55	4810.49	3676.11	75.96
M. Wędrychowski (M)	85:17	10462.72	29.86	7.36	58	71.67	4	742.69	54	1522.80	4618.54	3433.58	73.44
B. Śpiączka	89:53	9516.45	31.75	6.35	57	207.47	12	518.01	45	1392.97	3299.80	3906.77	191.43
D. Gąska	13:12	1530.26	27.66	6.96	14	33.98	3	229.30	11	324.11	559.18	322.37	61.32
M. Mak	8:29	974.96	27.45	6.90	3	0.00	None	36.87	3	206.91	464.82	252.46	13.90
Ł. Szramowski (M)	12:56	1403.39	27.99	6.51	12	23.53	2	149.44	10	171.09	641.10	382.89	35.34
S. Drewniak	22:46	2694.90	25.46	7.10	14	6.89	1	143.76	13	477.45	1256.19	794.08	16.53
P. Banaszak	8:19	1075.06	26.94	7.75	10	6.82	1	159.00	9	164.64	376.37	322.48	45.75

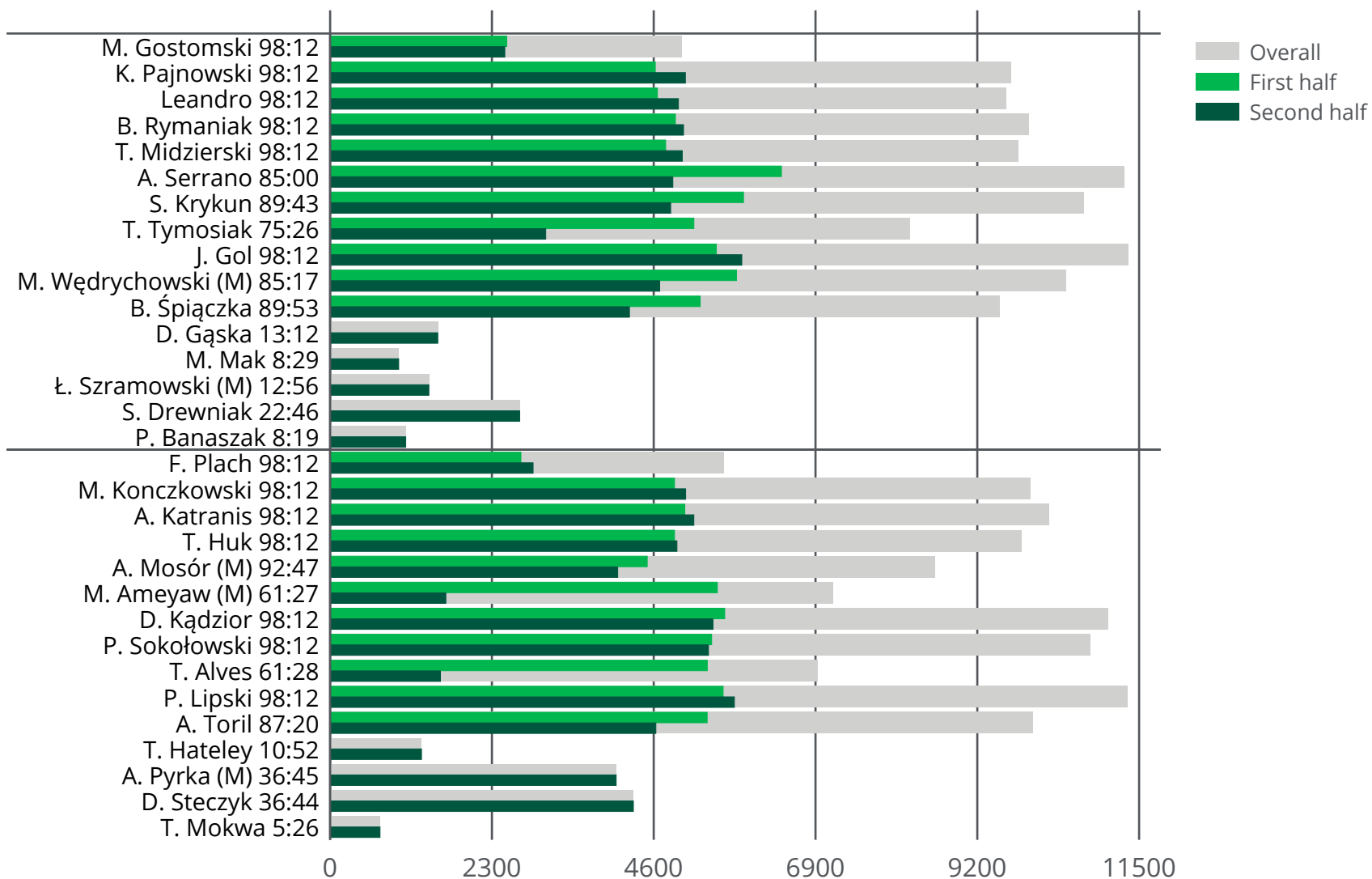


## PIAŚT GLIWICE PHYSICAL OVERVIEW

Player Name	Mins Played	Total Distance (m)	Top Speed (km/h)	Avg Speed (km/h)	High Intensity Activity	Sprints (> 25.20 km/h)		HSR (19.81-25.20 km/h)		Distance (m)			
						Dist (m)	No	Dist (m)	No	14.41-19.80 km/h	7.21-14.40 km/h	0.73-7.20 km/h	< 0.72 km/h
F. Plach	98:12	5598.41	22.26	3.42	2	0.00	None	49.84	2	119.08	900.40	4486.67	42.42
M. Konczkowski	98:12	9950.35	31.49	6.08	47	194.19	12	405.53	35	1272.30	4206.64	3666.51	205.18
A. Katranis	98:12	10212.91	30.53	6.24	57	100.64	5	751.28	52	1572.94	4205.53	3533.10	49.42
T. Huk	98:12	9826.46	29.51	6.00	38	35.38	2	384.72	36	1146.62	4533.04	3525.52	201.18
A. Mosór (M)	92:47	8596.40	30.18	5.56	37	73.59	6	367.46	31	1199.83	3274.88	3628.36	52.28
M. Ameyaw (M)	61:27	7150.04	28.86	6.98	57	113.74	6	801.99	51	1181.32	2375.19	2667.47	10.33
D. Kądzior	98:12	11052.42	30.50	6.75	50	157.88	8	559.41	42	1989.17	4188.33	4140.00	17.63
P. Sokołowski	98:12	10802.69	29.88	6.60	33	66.43	4	450.32	29	1782.12	4533.65	3897.44	72.73
T. Alves	61:28	6930.23	32.58	6.76	60	338.67	17	495.39	43	1208.82	2844.00	1979.27	64.08
P. Lipski	98:12	11333.94	29.04	6.92	55	31.05	2	692.14	53	2110.67	4925.00	3561.59	13.49
A. Toril	87:20	9990.99	29.68	6.86	54	123.73	8	610.24	46	1345.42	4207.27	3689.60	14.73
T. Hateley	10:52	1298.91	22.94	7.18	4	0.00	None	75.03	4	275.09	522.81	425.98	0.00
A. Pyrka (M)	36:45	4066.29	30.77	6.64	22	61.84	4	247.85	18	710.91	1543.32	1472.36	30.01
D. Steczyk	36:44	4311.04	27.61	7.04	24	7.13	1	315.43	23	823.47	1808.12	1317.34	39.55
T. Mokwa	5:26	709.31	21.94	7.84	None	0.00	None	0.00	0	139.72	321.51	195.33	42.25



## TECHNICAL DISTANCE CHART





## INDIVIDUAL POSSESSION CONTROL

Team	Mins Played	Total (#)			Time (Seconds)		Distance (m)		Top Speed PC (kmh)
Home		SPC	TC	PC	Total PC	Avg PC	Total	Avg	
M. Gostomski	98:12	3	1	5	12.520	2.504	14.55	2.91	12.430
K. Pajnowski	98:12	2	8	6	18.960	3.160	42.51	7.09	24.610
Leandro	98:12	2	9	6	10.800	1.800	35.97	6.00	22.190
B. Rymaniak	98:12	2	17	6	7.480	1.247	19.34	3.22	19.510
T. Midzierski	98:12	0	16	2	7.200	3.600	10.45	5.23	9.660
A. Serrano	85:00	2	15	3	5.680	1.893	7.28	2.43	18.730
S. Krykun	89:43	2	9	9	21.320	2.369	76.96	8.55	33.070
T. Tymosiak	75:26	0	11	3	6.440	2.147	19.29	6.43	20.690
J. Gol	98:12	2	24	7	20.200	2.886	41.53	5.93	21.830
M. Wędrychowski (M)	85:17	3	6	4	6.080	1.520	22.16	5.54	27.760
B. Śpiączka	89:53	1	5	10	25.040	2.504	56.82	5.68	30.660
D. Gąska	13:12	1	1	2	7.320	3.660	28.34	14.17	23.350
M. Mak	8:29	1	0	1	1.560	1.560	6.41	6.41	19.440
Ł. Szramowski (M)	12:56	0	0	0	0.000	0.000	0.00	0.00	0.000
S. Drewniak	22:46	1	0	1	1.560	1.560	3.17	3.17	16.430
P. Banaszak	8:19	0	0	0	0.000	0.000	0.00	0.00	0.000
Away									
F. Plach	98:12	2	6	3	15.240	5.080	19.50	6.50	12.780
M. Konczkowski	98:12	2	23	10	26.360	2.636	74.65	7.47	19.590
A. Katranis	98:12	1	14	6	12.240	2.040	12.45	2.08	15.420
T. Huk	98:12	2	20	1	3.760	3.760	7.42	7.42	11.080
A. Mosór (M)	92:47	3	15	6	17.320	2.887	32.53	5.42	25.740
M. Ameyaw (M)	61:27	0	3	5	10.680	2.136	22.08	4.42	17.110
D. Kądzior	98:12	5	13	11	33.080	3.007	81.63	7.42	21.610
P. Sokołowski	98:12	1	12	15	32.640	2.176	96.25	6.42	24.830
T. Alves	61:28	0	2	4	6.440	1.610	26.29	6.57	27.710
P. Lipski	98:12	5	21	14	31.200	2.229	112.38	8.03	29.040
A. Toril	87:20	0	1	6	10.640	1.773	33.56	5.59	24.850
T. Hateley	10:52	1	3	0	0.000	0.000	0.00	0.00	0.000
A. Pyrka (M)	36:45	0	2	5	9.800	1.960	30.02	6.00	18.490
D. Steczyk	36:44	0	4	2	3.840	1.920	7.44	3.72	13.110
T. Mokwa	5:26	0	0	0	0.000	0.000	0.00	0.00	0.000



## GÓRNIK ŁĘCZNA SUMMARY: BALL CONTROL

Player Name	Mins Played	Team in Ball Control				Opposition Team in Ball Control				Ball out of play			
		Total dist (m)	Sprint dist (m)	HSR dist (m)	High Int. Runs	Total dist (m)	Sprint dist (m)	HSR dist (m)	High Int. Runs	Total dist (m)	Sprint dist (m)	HSR dist (m)	High Int. Runs
M. Gostomski	98:12	1666.01	0.00	0.00	None	1828.06	0.00	0.00	None	1499.65	0.00	0.00	0
K. Pajnowski	98:12	3483.47	13.89	82.85	10	3977.10	92.55	347.63	32	2212.44	8.41	58.19	5
Leandro	98:12	3204.09	40.27	151.56	18	4254.92	154.70	440.65	42	2145.48	11.20	65.33	4
B. Rymaniak	98:12	3409.44	78.49	169.43	18	4194.22	49.01	255.74	26	2328.72	0.00	57.30	3
T. Midzierski	98:12	3559.65	2.21	60.81	8	4040.24	46.31	266.45	21	2176.64	6.10	11.29	3
A. Serrano	85:00	4372.55	16.16	361.57	33	4734.11	62.76	486.69	43	2181.24	0.00	5.56	1
S. Krykun	89:43	3986.21	234.61	400.95	53	4429.48	157.15	310.84	36	2301.92	0.00	0.00	0
T. Tymosiak	75:26	3245.37	0.00	65.45	9	3430.81	70.73	310.79	31	1560.36	0.00	5.45	3
J. Gol	98:12	4084.83	0.00	82.66	9	5095.26	15.17	274.84	21	2163.26	0.00	6.70	1
M. Wędrychowski (M)	85:17	4073.23	28.79	469.74	38	4168.03	42.88	256.20	27	2221.48	0.00	16.74	3
B. Śpiączka	89:53	3437.96	115.59	173.17	24	3865.69	91.87	317.55	36	2212.79	0.00	27.30	4
D. Gąska	13:12	417.73	7.05	91.22	10	807.38	26.93	138.08	11	305.10	0.00	0.00	0
M. Mak	8:29	263.94	0.00	0.00	0	489.29	0.00	36.87	3	221.75	0.00	0.00	0
Ł. Szramowski (M)	12:56	383.36	8.04	73.16	8	753.16	15.49	76.28	9	266.89	0.00	0.00	0
S. Drewniak	22:46	526.16	0.00	14.69	2	1667.80	6.89	129.07	12	500.92	0.00	0.00	0
P. Banaszak	8:19	263.39	6.82	65.49	8	557.13	0.00	93.50	6	254.50	0.00	0.00	0



## PIAST GLIWICE SUMMARY: BALL CONTROL

Player Name	Mins Played	Team in Ball Control				Opposition Team in Ball Control				Ball out of play			
		Total dist (m)	Sprint dist (m)	HSR dist (m)	High Int. Runs	Total dist (m)	Sprint dist (m)	HSR dist (m)	High Int. Runs	Total dist (m)	Sprint dist (m)	HSR dist (m)	High Int. Runs
F. Plach	98:12	2266.34	0.00	26.45	1	1795.93	0.00	23.39	1	1536.18	0.00	0.00	0
M. Konczkowski	98:12	3816.24	35.32	138.57	19	4013.48	158.87	243.15	31	2120.55	0.00	23.80	2
A. Katranis	98:12	4067.33	81.88	357.47	32	4079.02	18.76	384.98	31	2066.42	0.00	8.82	1
T. Huk	98:12	3858.96	20.81	118.72	17	3835.91	14.57	264.87	28	2131.62	0.00	1.12	1
A. Mosór (M)	92:47	3363.74	23.92	90.71	13	3694.90	49.67	276.74	28	1537.81	0.00	0.00	0
M. Ameyaw (M)	61:27	2454.03	79.39	425.88	30	2940.86	34.35	369.24	33	1755.09	0.00	6.86	1
D. Kądzior	98:12	4412.77	123.23	384.38	37	4169.11	34.65	146.83	17	2470.56	0.00	28.20	1
P. Sokołowski	98:12	4385.10	51.67	187.12	16	4367.66	14.76	260.11	19	2049.87	0.00	4.38	2
T. Alves	61:28	2561.91	222.26	255.13	32	3019.07	115.18	236.83	33	1349.22	0.00	3.40	2
P. Lipski	98:12	4845.48	31.05	307.68	27	4263.33	0.00	385.65	34	2225.05	0.00	0.00	0
A. Toril	87:20	4180.05	77.63	340.14	32	3802.61	46.10	236.72	23	2008.28	0.00	33.39	4
T. Hateley	10:52	658.09	0.00	51.44	2	300.71	0.00	12.30	2	340.15	0.00	11.30	1
A. Pyrka (M)	36:45	2044.85	35.33	122.42	12	1291.55	25.41	124.23	13	729.76	0.00	1.20	1
D. Steczyk	36:44	2271.17	7.13	200.26	20	1283.79	0.00	115.16	8	756.08	0.00	0.00	0
T. Mokwa	5:26	312.15	0.00	0.00	None	194.08	0.00	0.00	None	203.04	0.00	0.00	0



## PASSING OVERVIEW

TOTAL SUCCESSFUL PASSES:	137	33	5	3	20	2	88	22	7	6	13	18	77	27	17	8	19
PASS % UNDER H. PRESSURE:	20.44	33. M. Gostomski								1							
BYPASSED PLAYERS PASSING:	181	5. K. Pajnowski		1		2	1	2	3	2							
MOST SUCCESSFUL PASSES:	27 (J. Gol)	3. Leandro		4			2	2	1		1	1					
MOST SUCC. PASSES UNDER H. PRESSURE:	6 (J. Gol)	20. B. Rymaniak				4	4		2	4	3	1					
		2. T. Midzierski	1	2	1	2	1		3	6							
		88. A. Serrano		1	3	3		2	2	2	1	1					
		22. S. Krykun		1	4		2			2		1					
		7. T. Tymosiak				5	1	3		1	1	1					
		6. J. Gol		1	3	5	5	2	2	5	1	2		1			
		13. M. Wędrychowski (M)	1			2	1	2	1	1							
		18. B. Śpiączka							2	3	1						
		77. D. Gąska								1							
		27. M. Mak															
		17. Ł. Szramowski (M)															1
		8. S. Drewniak															
		19. P. Banaszak															

From Location	Releaser Pressure		
	High	Low	None
Attacking 3rd	6	12	8
Midfield 3rd	18	38	34
Defensive 3rd	4	5	12

In Location	Receiver Pressure		
	High	Low	None
Attacking 3rd	2	5	20
Midfield 3rd	1	11	74
Defensive 3rd	0	0	24





# PASSING OVERVIEW

TOTAL SUCCESSFUL PASSES:	26	20	98	5	2	19	92	18	7	17	9	24	77	16	22
163	26. F. Plach	1		3	2						1				
PASS % UNDER H. PRESSURE:	20. M. Konczkowski	2		2	8		4	7	2	2			1		
20.25	98. A. Katranis	1			1		4		1	5			1	2	
BYPASSED PLAYERS PASSING:	5. T. Huk	2	5	2		4		1		5		1			
215	2. A. Mosór (M)	3	2		4		1			5		1			
MOST SUCCESSFUL PASSES:	19. M. Ameyaw (M)		3												
28 (M. Konczkowski)	92. D. Kądzior		4			2	1		1	5	3				
MOST SUCC. PASSES UNDER H. PRESSURE:	18. P. Sokołowski		2	2		2	1	6		1	2				
5 (P. Lipski)	7. T. Alves		1							1					
	17. P. Lipski		2	4	1	2	3	5	1	3			1	3	
	9. A. Toril						1	1						1	
	24. T. Hateley		1				1								2
	77. A. Pyrka (M)		1							1				1	
	16. D. Steczyk			2			1	1							
	22. T. Mokwa											1			

From Location	Releaser Pressure		
	High	Low	None
Attacking 3rd	9	16	6
Midfield 3rd	18	29	43
Defensive 3rd	6	8	28

In Location	Receiver Pressure		
	High	Low	None
Attacking 3rd	4	9	26
Midfield 3rd	3	8	68
Defensive 3rd	0	1	44



## PASSING SUCCESSFUL

Player Name	Total	Set Piece	Open Play	Offensive	Defensive	Bypassed Players	Receiver Pressure			Release Pressure		
							None	Low	High	None	Low	High
M. Gostomski	1	0	1	1	0	2	1	0	0	1	0	0
K. Pajnowski	11	2	9	8	3	18	10	1	0	7	3	1
Leandro	11	1	10	5	6	16	10	1	0	4	2	5
B. Rymaniak	18	0	18	5	13	17	14	4	0	6	7	5
T. Midzierski	16	0	16	14	2	13	15	1	0	11	3	2
A. Serrano	15	0	15	6	9	25	13	1	1	2	9	4
S. Krykun	10	0	10	4	6	15	9	1	0	2	6	2
T. Tymosiak	12	0	12	6	6	9	11	1	0	4	7	1
J. Gol	27	1	26	18	9	42	23	3	1	11	10	6
M. Wędrychowski (M)	8	2	6	5	3	6	6	1	1	3	3	2
B. Śpiączka	6	0	6	2	4	16	5	1	0	1	5	0
D. Gąska	1	0	1	1	0	0	1	0	0	1	0	0
M. Mak	0	0	0	0	0	0	0	0	0	0	0	0
Ł. Szramowski (M)	1	0	1	1	0	2	0	1	0	1	0	0
S. Drewniak	0	0	0	0	0	0	0	0	0	0	0	0
P. Banaszak	0	0	0	0	0	0	0	0	0	0	0	0



## PASSING SUCCESSFUL

Player Name	Total	Set Piece	Open Play	Offensive	Defensive	Bypassed Players	Receiver Pressure			Release Pressure		
							None	Low	High	None	Low	High
F. Plach	7	1	6	7	0	12	7	0	0	6	1	0
M. Konczkowski	28	1	27	13	15	27	24	4	0	18	7	3
A. Katranis	15	0	15	10	5	20	10	3	2	6	5	4
T. Huk	20	0	20	16	4	9	20	0	0	17	1	2
A. Mosór (M)	16	0	16	11	5	12	16	0	0	12	1	3
M. Ameyaw (M)	3	0	3	0	3	7	3	0	0	0	3	0
D. Kądzior	16	1	15	5	11	31	10	4	2	3	9	4
P. Sokołowski	16	0	16	11	5	31	12	2	2	3	9	4
T. Alves	2	0	2	0	2	3	2	0	0	1	1	0
P. Lipski	25	1	24	18	7	51	22	2	1	9	11	5
A. Toril	3	0	3	2	1	2	1	2	0	0	1	2
T. Hateley	4	1	3	2	2	5	3	1	0	1	0	3
A. Pyrka (M)	3	0	3	2	1	0	3	0	0	0	1	2
D. Steczyk	4	0	4	2	2	4	4	0	0	1	2	1
T. Mokwa	1	0	1	0	1	1	1	0	0	0	1	0



## PLAYER TECHNICAL & PHYSICAL OVERVIEW



**NAME/NO.:** 33. M. Gostomski

**MINS PLAYED:** 98:12

**TOTAL DIST.:** 4993.80m

**SPRINT DIST.:** 0.00m

**NO. SPRINTS:** None

**HSR DIST:** 0.00m

**TOP SPEED:** 26.70km/h

**TOTAL BALL CONTROL EVENTS:** 9

**SET PIECE CONTROL:** 3

**TOUCH CONTROL:** 1

**NO. POSS. CONTROL:** 5

**TIME IN POSS. CONTROL:** 12.5s

**DISTANCE IN POSS. CONTROL:** 14.55m

**AVG TIME IN BALL CONTROL:** 1.7s

Receiver

No.

6. J. Gol

1

**BYPASSED PLAYERS PASSING:** 2

### Pass Details

Final 3rd

Midfield 3rd

Defensive 3rd

0

0

1



## PLAYER TECHNICAL & PHYSICAL OVERVIEW



**NAME/NO.:** 5. K. Pajnowski

**TOTAL BALL CONTROL EVENTS:** 16

**MINS PLAYED:** 98:12

**SET PIECE CONTROL:** 2

**TOTAL DIST.:** 9672.94m

**TOUCH CONTROL:** 8

**SPRINT DIST.:** 114.85m

**NO. POSS. CONTROL:** 6

**NO. SPRINTS:** 8

**TIME IN POSS. CONTROL:** 19.0s

**HSR DIST:** 488.68m

**DISTANCE IN POSS. CONTROL:** 42.51m

**TOP SPEED:** 30.85km/h

**AVG TIME IN BALL CONTROL:** 1.2s

Receiver	No.
7. T. Tymosiak	3
2. T. Midzierski	2
22. S. Krykun	2

**BYPASSED PLAYERS PASSING:** 18

Pass Details		
Final 3rd	Midfield 3rd	Defensive 3rd
0	8	3



## PLAYER TECHNICAL & PHYSICAL OVERVIEW



**NAME/NO.:** 3. Leandro

**MINS PLAYED:** 98:12

**TOTAL DIST.:** 9604.62m

**SPRINT DIST.:** 206.18m

**NO. SPRINTS:** 9

**HSR DIST:** 657.54m

**TOP SPEED:** 30.56km/h

**TOTAL BALL CONTROL EVENTS:** 17

**SET PIECE CONTROL:** 2

**TOUCH CONTROL:** 9

**NO. POSS. CONTROL:** 6

**TIME IN POSS. CONTROL:** 10.8s

**DISTANCE IN POSS. CONTROL:** 35.97m

**AVG TIME IN BALL CONTROL:** 1.0s

Receiver	No.
5. K. Pajnowski	4
22. S. Krykun	2
88. A. Serrano	2

**BYPASSED PLAYERS PASSING:** 16

Pass Details		
Final 3rd	Midfield 3rd	Defensive 3rd
4	6	1



## PLAYER TECHNICAL & PHYSICAL OVERVIEW



**NAME/NO.:** 20. B. Rymaniak

**TOTAL BALL CONTROL EVENTS:** 25

**MINS PLAYED:** 98:12

**SET PIECE CONTROL:** 2

**TOTAL DIST.:** 9932.37m

**TOUCH CONTROL:** 17

**SPRINT DIST.:** 127.50m

**NO. POSS. CONTROL:** 6

**NO. SPRINTS:** 6

**TIME IN POSS. CONTROL:** 7.5s

**HSR DIST:** 482.47m

**DISTANCE IN POSS. CONTROL:** 19.34m

**TOP SPEED:** 31.29km/h

**AVG TIME IN BALL CONTROL:** 0.7s

Receiver	No.
2. T. Midzierski	4
6. J. Gol	4
88. A. Serrano	4

**BYPASSED PLAYERS PASSING:** 17

Pass Details		
Final 3rd	Midfield 3rd	Defensive 3rd
6	10	2



## PLAYER TECHNICAL & PHYSICAL OVERVIEW



**NAME/NO.:** 2. T. Midzierski

**MINS PLAYED:** 98:12

**TOTAL DIST.:** 9776.49m

**SPRINT DIST.:** 54.62m

**NO. SPRINTS:** 4

**HSR DIST:** 339.58m

**TOP SPEED:** 31.89km/h

**TOTAL BALL CONTROL EVENTS:** 18

**SET PIECE CONTROL:** 0

**TOUCH CONTROL:** 16

**NO. POSS. CONTROL:** 2

**TIME IN POSS. CONTROL:** 7.2s

**DISTANCE IN POSS. CONTROL:** 10.45m

**AVG TIME IN BALL CONTROL:** 0.5s

Receiver	No.
6. J. Gol	6
7. T. Tymosiak	3
5. K. Pajnowski	2

**BYPASSED PLAYERS PASSING:** 13

Pass Details		
Final 3rd	Midfield 3rd	Defensive 3rd
0	7	9





## PLAYER TECHNICAL & PHYSICAL OVERVIEW



**NAME/NO.:** 88. A. Serrano

**MINS PLAYED:** 85:00

**TOTAL DIST.:** 11287.95m

**SPRINT DIST.:** 78.93m

**NO. SPRINTS:** 5

**HSR DIST:** 853.80m

**TOP SPEED:** 28.48km/h

**TOTAL BALL CONTROL EVENTS:** 20

**SET PIECE CONTROL:** 2

**TOUCH CONTROL:** 15

**NO. POSS. CONTROL:** 3

**TIME IN POSS. CONTROL:** 5.7s

**DISTANCE IN POSS. CONTROL:** 7.28m

**AVG TIME IN BALL CONTROL:** 0.5s

Receiver	No.
3. Leandro	3
20. B. Rymaniak	3
22. S. Krykun	2

**BYPASSED PLAYERS PASSING:** 25

Pass Details		
Final 3rd	Midfield 3rd	Defensive 3rd
5	10	0



## PLAYER TECHNICAL & PHYSICAL OVERVIEW



**NAME/NO.:** 22. S. Krykun

**MINS PLAYED:** 89:43

**TOTAL DIST.:** 10717.54m

**SPRINT DIST.:** 391.75m

**NO. SPRINTS:** 18

**HSR DIST:** 712.89m

**TOP SPEED:** 33.12km/h

**TOTAL BALL CONTROL EVENTS:** 20

**SET PIECE CONTROL:** 2

**TOUCH CONTROL:** 9

**NO. POSS. CONTROL:** 9

**TIME IN POSS. CONTROL:** 21.3s

**DISTANCE IN POSS. CONTROL:** 76.96m

**AVG TIME IN BALL CONTROL:** 1.2s

Receiver	No.
3. Leandro	4
88. A. Serrano	2
6. J. Gol	2

**BYPASSED PLAYERS PASSING:** 15

Pass Details		
Final 3rd	Midfield 3rd	Defensive 3rd
4	6	0



## PLAYER TECHNICAL & PHYSICAL OVERVIEW



**NAME/NO.:** 7. T. Tymosiak

**MINS PLAYED:** 75:26

**TOTAL DIST.:** 8236.57m

**SPRINT DIST.:** 70.73m

**NO. SPRINTS:** 5

**HSR DIST:** 381.69m

**TOP SPEED:** 28.90km/h

**TOTAL BALL CONTROL EVENTS:** 14

**SET PIECE CONTROL:** 0

**TOUCH CONTROL:** 11

**NO. POSS. CONTROL:** 3

**TIME IN POSS. CONTROL:** 6.4s

**DISTANCE IN POSS. CONTROL:** 19.29m

**AVG TIME IN BALL CONTROL:** 0.6s

Receiver	No.
20. B. Rymaniak	5
88. A. Serrano	3
2. T. Midzierski	1

**BYPASSED PLAYERS PASSING:** 9

Pass Details		
Final 3rd	Midfield 3rd	Defensive 3rd
0	11	1



## PLAYER TECHNICAL & PHYSICAL OVERVIEW



**NAME/NO.:** 6. J. Gol

**MINS PLAYED:** 98:12

**TOTAL DIST.:** 11343.49m

**SPRINT DIST.:** 15.17m

**NO. SPRINTS:** 1

**HSR DIST:** 364.21m

**TOP SPEED:** 26.58km/h

**TOTAL BALL CONTROL EVENTS:** 33

**SET PIECE CONTROL:** 2

**TOUCH CONTROL:** 24

**NO. POSS. CONTROL:** 7

**TIME IN POSS. CONTROL:** 20.2s

**DISTANCE IN POSS. CONTROL:** 41.53m

**AVG TIME IN BALL CONTROL:** 0.7s

Receiver	No.
7. T. Tymosiak	5
20. B. Rymaniak	5
2. T. Midzierski	5

**BYPASSED PLAYERS PASSING:** 42

Pass Details		
Final 3rd	Midfield 3rd	Defensive 3rd
3	20	4



## PLAYER TECHNICAL & PHYSICAL OVERVIEW



**NAME/NO.:** 13. M. Wędrychowski (M)

**TOTAL BALL CONTROL EVENTS:** 13

**MINS PLAYED:** 85:17

**SET PIECE CONTROL:** 3

**TOTAL DIST.:** 10462.72m

**TOUCH CONTROL:** 6

**SPRINT DIST.:** 71.67m

**NO. POSS. CONTROL:** 4

**NO. SPRINTS:** 4

**TIME IN POSS. CONTROL:** 6.1s

**HSR DIST:** 742.69m

**DISTANCE IN POSS. CONTROL:** 22.16m

**TOP SPEED:** 29.86km/h

**AVG TIME IN BALL CONTROL:** 1.2s

Receiver	No.
20. B. Rymaniak	2
22. S. Krykun	2
88. A. Serrano	1

**BYPASSED PLAYERS PASSING:** 6

Pass Details		
Final 3rd	Midfield 3rd	Defensive 3rd
4	4	0



## PLAYER TECHNICAL & PHYSICAL OVERVIEW



**NAME/NO.:** 18. B. Śpiączka

**MINS PLAYED:** 89:53

**TOTAL DIST.:** 9516.45m

**SPRINT DIST.:** 207.47m

**NO. SPRINTS:** 12

**HSR DIST:** 518.01m

**TOP SPEED:** 31.75km/h

**TOTAL BALL CONTROL EVENTS:** 16

**SET PIECE CONTROL:** 1

**TOUCH CONTROL:** 5

**NO. POSS. CONTROL:** 10

**TIME IN POSS. CONTROL:** 25.0s

**DISTANCE IN POSS. CONTROL:** 56.82m

**AVG TIME IN BALL CONTROL:** 1.8s

Receiver	No.
6. J. Gol	3
7. T. Tymosiak	2
13. M. Wędrychowski (M)	1

**BYPASSED PLAYERS PASSING:** 16

Pass Details		
Final 3rd	Midfield 3rd	Defensive 3rd
0	6	0



## PLAYER TECHNICAL & PHYSICAL OVERVIEW



**NAME/NO.:** 77. D. Gąska

**MINS PLAYED:** 13:12

**TOTAL DIST.:** 1530.26m

**SPRINT DIST.:** 33.98m

**NO. SPRINTS:** 3

**HSR DIST:** 229.30m

**TOP SPEED:** 27.66km/h

**TOTAL BALL CONTROL EVENTS:** 4

**SET PIECE CONTROL:** 1

**TOUCH CONTROL:** 1

**NO. POSS. CONTROL:** 2

**TIME IN POSS. CONTROL:** 7.3s

**DISTANCE IN POSS. CONTROL:** 28.34m

**AVG TIME IN BALL CONTROL:** 2.3s

Receiver

No.

6. J. Gol

1

**BYPASSED PLAYERS PASSING:** 0

### Pass Details

Final 3rd

Midfield 3rd

Defensive 3rd

0

1

0



## PLAYER TECHNICAL & PHYSICAL OVERVIEW



**NAME/NO.:** 27. M. Mak

**MINS PLAYED:** 8:29

**TOTAL DIST.:** 974.96m

**SPRINT DIST.:** 0.00m

**NO. SPRINTS:** None

**HSR DIST:** 36.87m

**TOP SPEED:** 27.45km/h

**TOTAL BALL CONTROL EVENTS:** 2

**SET PIECE CONTROL:** 1

**TOUCH CONTROL:** 0

**NO. POSS. CONTROL:** 1

**TIME IN POSS. CONTROL:** 1.6s

**DISTANCE IN POSS. CONTROL:** 6.41m

**AVG TIME IN BALL CONTROL:** 2.6s

Receiver

No.

**BYPASSED PLAYERS PASSING:** 0

### Pass Details

Final 3rd

Midfield 3rd

Defensive 3rd

0

0

0





## PLAYER TECHNICAL & PHYSICAL OVERVIEW



**NAME/NO.:** 17. Ł. Szramowski (M)

**MINS PLAYED:** 12:56

**TOTAL DIST.:** 1403.39m

**SPRINT DIST.:** 23.53m

**NO. SPRINTS:** 2

**HSR DIST:** 149.44m

**TOP SPEED:** 27.99km/h

**TOTAL BALL CONTROL EVENTS:** 0

**SET PIECE CONTROL:** 0

**TOUCH CONTROL:** 0

**NO. POSS. CONTROL:** 0

**TIME IN POSS. CONTROL:** 0.0s

**DISTANCE IN POSS. CONTROL:** 0.00m

**AVG TIME IN BALL CONTROL:** 0.0s

Receiver

No.

19. P. Banaszak

1

**BYPASSED PLAYERS PASSING:** 2

### Pass Details

Final 3rd

Midfield 3rd

Defensive 3rd

0

1

0



## PLAYER TECHNICAL & PHYSICAL OVERVIEW



**NAME/NO.:** 8. S. Drewniak

**MINS PLAYED:** 22:46

**TOTAL DIST.:** 2694.90m

**SPRINT DIST.:** 6.89m

**NO. SPRINTS:** 1

**HSR DIST:** 143.76m

**TOP SPEED:** 25.46km/h

**TOTAL BALL CONTROL EVENTS:** 2

**SET PIECE CONTROL:** 1

**TOUCH CONTROL:** 0

**NO. POSS. CONTROL:** 1

**TIME IN POSS. CONTROL:** 1.6s

**DISTANCE IN POSS. CONTROL:** 3.17m

**AVG TIME IN BALL CONTROL:** 0.8s

Receiver

No.

**BYPASSED PLAYERS PASSING:** 0

### Pass Details

Final 3rd

Midfield 3rd

Defensive 3rd

0

0

0



## PLAYER TECHNICAL & PHYSICAL OVERVIEW



**NAME/NO.:** 19. P. Banaszak

**MINS PLAYED:** 8:19

**TOTAL DIST.:** 1075.06m

**SPRINT DIST.:** 6.82m

**NO. SPRINTS:** 1

**HSR DIST:** 159.00m

**TOP SPEED:** 26.94km/h

**TOTAL BALL CONTROL EVENTS:** 0

**SET PIECE CONTROL:** 0

**TOUCH CONTROL:** 0

**NO. POSS. CONTROL:** 0

**TIME IN POSS. CONTROL:** 0.0s

**DISTANCE IN POSS. CONTROL:** 0.00m

**AVG TIME IN BALL CONTROL:** 0.0s

Receiver

No.

**BYPASSED PLAYERS PASSING:** 0

### Pass Details

Final 3rd

Midfield 3rd

Defensive 3rd



0

0

0



## PLAYER TECHNICAL & PHYSICAL OVERVIEW



**NAME/NO.:** 26. F. Plach

**MINS PLAYED:** 98:12

**TOTAL DIST.:** 5598.41m

**SPRINT DIST.:** 0.00m

**NO. SPRINTS:** None

**HSR DIST:** 49.84m

**TOP SPEED:** 22.26km/h

**TOTAL BALL CONTROL EVENTS:** 11

**SET PIECE CONTROL:** 2

**TOUCH CONTROL:** 6

**NO. POSS. CONTROL:** 3

**TIME IN POSS. CONTROL:** 15.2s

**DISTANCE IN POSS. CONTROL:** 19.50m

**AVG TIME IN BALL CONTROL:** 1.4s

Receiver	No.
5. T. Huk	3
2. A. Mosór (M)	2
9. A. Toril	1

**BYPASSED PLAYERS PASSING:** 12

Pass Details		
Final 3rd	Midfield 3rd	Defensive 3rd
0	0	7



## PLAYER TECHNICAL & PHYSICAL OVERVIEW



**NAME/NO.:** 20. M. Konczkowski

**TOTAL BALL CONTROL EVENTS:** 35

**MINS PLAYED:** 98:12

**SET PIECE CONTROL:** 2

**TOTAL DIST.:** 9950.35m

**TOUCH CONTROL:** 23

**SPRINT DIST.:** 194.19m

**NO. POSS. CONTROL:** 10

**NO. SPRINTS:** 12

**TIME IN POSS. CONTROL:** 26.4s

**HSR DIST:** 405.53m

**DISTANCE IN POSS. CONTROL:** 74.65m

**TOP SPEED:** 31.49km/h

**AVG TIME IN BALL CONTROL:** 0.8s

Receiver	No.
5. T. Huk	8
18. P. Sokołowski	7
92. D. Kądzior	4

**BYPASSED PLAYERS PASSING:** 27

Pass Details		
Final 3rd	Midfield 3rd	Defensive 3rd
6	18	4



## PLAYER TECHNICAL & PHYSICAL OVERVIEW



**NAME/NO.:** 98. A. Katranis

**MINS PLAYED:** 98:12

**TOTAL DIST.:** 10212.91m

**SPRINT DIST.:** 100.64m

**NO. SPRINTS:** 5

**HSR DIST:** 751.28m

**TOP SPEED:** 30.53km/h

**TOTAL BALL CONTROL EVENTS:** 21

**SET PIECE CONTROL:** 1

**TOUCH CONTROL:** 14

**NO. POSS. CONTROL:** 6

**TIME IN POSS. CONTROL:** 12.2s

**DISTANCE IN POSS. CONTROL:** 12.45m

**AVG TIME IN BALL CONTROL:** 0.8s

Receiver	No.
17. P. Lipski	5
92. D. Kądzior	4
16. D. Steczyk	2

**BYPASSED PLAYERS PASSING:** 20

Pass Details		
Final 3rd	Midfield 3rd	Defensive 3rd
2	11	2



## PLAYER TECHNICAL & PHYSICAL OVERVIEW



**NAME/NO.:** 5. T. Huk

**MINS PLAYED:** 98:12

**TOTAL DIST.:** 9826.46m

**SPRINT DIST.:** 35.38m

**NO. SPRINTS:** 2

**HSR DIST:** 384.72m

**TOP SPEED:** 29.51km/h

**TOTAL BALL CONTROL EVENTS:** 23

**SET PIECE CONTROL:** 2

**TOUCH CONTROL:** 20

**NO. POSS. CONTROL:** 1

**TIME IN POSS. CONTROL:** 3.8s

**DISTANCE IN POSS. CONTROL:** 7.42m

**AVG TIME IN BALL CONTROL:** 0.3s

Receiver	No.
17. P. Lipski	5
20. M. Konczkowski	5
2. A. Mosór (M)	4

**BYPASSED PLAYERS PASSING:** 9

Pass Details		
Final 3rd	Midfield 3rd	Defensive 3rd
0	9	11



## PLAYER TECHNICAL & PHYSICAL OVERVIEW



**NAME/NO.:** 2. A. Mosór (M)

**MINS PLAYED:** 92:47

**TOTAL DIST.:** 8596.40m

**SPRINT DIST.:** 73.59m

**NO. SPRINTS:** 6

**HSR DIST:** 367.46m

**TOP SPEED:** 30.18km/h

**TOTAL BALL CONTROL EVENTS:** 24

**SET PIECE CONTROL:** 3

**TOUCH CONTROL:** 15

**NO. POSS. CONTROL:** 6

**TIME IN POSS. CONTROL:** 17.3s

**DISTANCE IN POSS. CONTROL:** 32.53m

**AVG TIME IN BALL CONTROL:** 0.9s

Receiver	No.
17. P. Lipski	5
5. T. Huk	4
26. F. Plach	3

**BYPASSED PLAYERS PASSING:** 12

Pass Details		
Final 3rd	Midfield 3rd	Defensive 3rd
0	7	9





## PLAYER TECHNICAL & PHYSICAL OVERVIEW



**NAME/NO.:** 19. M. Ameyaw (M)

**MINS PLAYED:** 61:27

**TOTAL DIST.:** 7150.04m

**SPRINT DIST.:** 113.74m

**NO. SPRINTS:** 6

**HSR DIST:** 801.99m

**TOP SPEED:** 28.86km/h

**TOTAL BALL CONTROL EVENTS:** 8

**SET PIECE CONTROL:** 0

**TOUCH CONTROL:** 3

**NO. POSS. CONTROL:** 5

**TIME IN POSS. CONTROL:** 10.7s

**DISTANCE IN POSS. CONTROL:** 22.08m

**AVG TIME IN BALL CONTROL:** 1.4s

Receiver	No.
20. M. Konczkowski	3

**BYPASSED PLAYERS PASSING:** 7

Pass Details		
Final 3rd	Midfield 3rd	Defensive 3rd
2	0	1



## PLAYER TECHNICAL & PHYSICAL OVERVIEW



**NAME/NO.:** 92. D. Kądzior

**MINS PLAYED:** 98:12

**TOTAL DIST.:** 11052.42m

**SPRINT DIST.:** 157.88m

**NO. SPRINTS:** 8

**HSR DIST:** 559.41m

**TOP SPEED:** 30.50km/h

**TOTAL BALL CONTROL EVENTS:** 29

**SET PIECE CONTROL:** 5

**TOUCH CONTROL:** 13

**NO. POSS. CONTROL:** 11

**TIME IN POSS. CONTROL:** 33.1s

**DISTANCE IN POSS. CONTROL:** 81.63m

**AVG TIME IN BALL CONTROL:** 1.4s

Receiver	No.
17. P. Lipski	5
20. M. Konczkowski	4
9. A. Toril	3

**BYPASSED PLAYERS PASSING:** 31

Pass Details		
Final 3rd	Midfield 3rd	Defensive 3rd
7	9	0



## PLAYER TECHNICAL & PHYSICAL OVERVIEW



**NAME/NO.:** 18. P. Sokołowski

**TOTAL BALL CONTROL EVENTS:** 28

**MINS PLAYED:** 98:12

**SET PIECE CONTROL:** 1

**TOTAL DIST.:** 10802.69m

**TOUCH CONTROL:** 12

**SPRINT DIST.:** 66.43m

**NO. POSS. CONTROL:** 15

**NO. SPRINTS:** 4

**TIME IN POSS. CONTROL:** 32.6s

**HSR DIST:** 450.32m

**DISTANCE IN POSS. CONTROL:** 96.25m

**TOP SPEED:** 29.88km/h

**AVG TIME IN BALL CONTROL:** 1.2s

Receiver	No.
92. D. Kądzior	6
9. A. Toril	2
2. A. Mosór (M)	2

**BYPASSED PLAYERS PASSING:** 31

Pass Details		
Final 3rd	Midfield 3rd	Defensive 3rd
3	12	1



## PLAYER TECHNICAL & PHYSICAL OVERVIEW



**NAME/NO.:** 7. T. Alves

**MINS PLAYED:** 61:28

**TOTAL DIST.:** 6930.23m

**SPRINT DIST.:** 338.67m

**NO. SPRINTS:** 17

**HSR DIST:** 495.39m

**TOP SPEED:** 32.58km/h

**TOTAL BALL CONTROL EVENTS:** 6

**SET PIECE CONTROL:** 0

**TOUCH CONTROL:** 2

**NO. POSS. CONTROL:** 4

**TIME IN POSS. CONTROL:** 6.4s

**DISTANCE IN POSS. CONTROL:** 26.29m

**AVG TIME IN BALL CONTROL:** 1.1s

Receiver	No.
17. P. Lipski	1
20. M. Konczkowski	1

**BYPASSED PLAYERS PASSING:** 3

Pass Details		
Final 3rd	Midfield 3rd	Defensive 3rd
0	2	0



## PLAYER TECHNICAL & PHYSICAL OVERVIEW



**NAME/NO.:** 17. P. Lipski

**MINS PLAYED:** 98:12

**TOTAL DIST.:** 11333.94m

**SPRINT DIST.:** 31.05m

**NO. SPRINTS:** 2

**HSR DIST:** 692.14m

**TOP SPEED:** 29.04km/h

**TOTAL BALL CONTROL EVENTS:** 40

**SET PIECE CONTROL:** 5

**TOUCH CONTROL:** 21

**NO. POSS. CONTROL:** 14

**TIME IN POSS. CONTROL:** 31.2s

**DISTANCE IN POSS. CONTROL:** 112.38m

**AVG TIME IN BALL CONTROL:** 1.0s

Receiver	No.
92. D. Kądzior	5
98. A. Katranis	4
16. D. Steczyk	3

**BYPASSED PLAYERS PASSING:** 51

Pass Details		
Final 3rd	Midfield 3rd	Defensive 3rd
6	14	5



## PLAYER TECHNICAL & PHYSICAL OVERVIEW



**NAME/NO.:** 9. A. Toril

**MINS PLAYED:** 87:20

**TOTAL DIST.:** 9990,99m

**SPRINT DIST.:** 123.73m

**NO. SPRINTS:** 8

**HSR DIST:** 610.24m

**TOP SPEED:** 29.68km/h

**TOTAL BALL CONTROL EVENTS:** 7

**SET PIECE CONTROL:** 0

**TOUCH CONTROL:** 1

**NO. POSS. CONTROL:** 6

**TIME IN POSS. CONTROL:** 10.6s

**DISTANCE IN POSS. CONTROL:** 33.56m

**AVG TIME IN BALL CONTROL:** 1.5s



Receiver	No.
18. P. Sokołowski	1
92. D. Kądzior	1
16. D. Steczyk	1

**BYPASSED PLAYERS PASSING: 2**

Pass Details		
Final 3rd	Midfield 3rd	Defensive 3rd
2	1	0



## PLAYER TECHNICAL & PHYSICAL OVERVIEW



**NAME/NO.:** 24. T. Hateley

**MINS PLAYED:** 10:52

**TOTAL DIST.:** 1298.91m

**SPRINT DIST.:** 0.00m

**NO. SPRINTS:** None

**HSR DIST:** 75.03m

**TOP SPEED:** 22.94km/h

**TOTAL BALL CONTROL EVENTS:** 4

**SET PIECE CONTROL:** 1

**TOUCH CONTROL:** 3

**NO. POSS. CONTROL:** 0

**TIME IN POSS. CONTROL:** 0.0s

**DISTANCE IN POSS. CONTROL:** 0.00m

**AVG TIME IN BALL CONTROL:** 18.4s

Receiver	No.
22. T. Mokwa	2
92. D. Kądzior	1
20. M. Konczkowski	1

**BYPASSED PLAYERS PASSING:** 5

Pass Details		
Final 3rd	Midfield 3rd	Defensive 3rd
1	2	1



## PLAYER TECHNICAL & PHYSICAL OVERVIEW



**NAME/NO.:** 77. A. Pyrka (M)

**MINS PLAYED:** 36:45

**TOTAL DIST.:** 4066.29m

**SPRINT DIST.:** 61.84m

**NO. SPRINTS:** 4

**HSR DIST:** 247.85m

**TOP SPEED:** 30.77km/h

**TOTAL BALL CONTROL EVENTS:** 7

**SET PIECE CONTROL:** 0

**TOUCH CONTROL:** 2

**NO. POSS. CONTROL:** 5

**TIME IN POSS. CONTROL:** 9.8s

**DISTANCE IN POSS. CONTROL:** 30.02m

**AVG TIME IN BALL CONTROL:** 1.4s

Receiver	No.
17. P. Lipski	1
20. M. Konczkowski	1
16. D. Steczyk	1

**BYPASSED PLAYERS PASSING:** 0

Pass Details		
Final 3rd	Midfield 3rd	Defensive 3rd
1	1	1





## PLAYER TECHNICAL & PHYSICAL OVERVIEW



**NAME/NO.:** 16. D. Steczyk

**MINS PLAYED:** 36:44

**TOTAL DIST.:** 4311.04m

**SPRINT DIST.:** 7.13m

**NO. SPRINTS:** 1

**HSR DIST:** 315.43m

**TOP SPEED:** 27.61km/h

**TOTAL BALL CONTROL EVENTS:** 6

**SET PIECE CONTROL:** 0

**TOUCH CONTROL:** 4

**NO. POSS. CONTROL:** 2

**TIME IN POSS. CONTROL:** 3.8s

**DISTANCE IN POSS. CONTROL:** 7.44m

**AVG TIME IN BALL CONTROL:** 0.7s

Receiver	No.
98. A. Katranis	2
18. P. Sokołowski	1
92. D. Kądzior	1

**BYPASSED PLAYERS PASSING:** 4

Pass Details		
Final 3rd	Midfield 3rd	Defensive 3rd
0	4	0



## PLAYER TECHNICAL & PHYSICAL OVERVIEW



**NAME/NO.:** 22. T. Mokwa

**MINS PLAYED:** 5:26

**TOTAL DIST.:** 709.31m

**SPRINT DIST.:** 0.00m

**NO. SPRINTS:** None

**HSR DIST:** 0.00m

**TOP SPEED:** 21.94km/h

**TOTAL BALL CONTROL EVENTS:** 0

**SET PIECE CONTROL:** 0

**TOUCH CONTROL:** 0

**NO. POSS. CONTROL:** 0

**TIME IN POSS. CONTROL:** 0.0s

**DISTANCE IN POSS. CONTROL:** 0.00m

**AVG TIME IN BALL CONTROL:** 0.0s

Receiver	No.
24. T. Hateley	1

**BYPASSED PLAYERS PASSING:** 1

Pass Details		
Final 3rd	Midfield 3rd	Defensive 3rd
1	0	0



## ABOUT CHYRONHEGO

ChyronHego, a portfolio company of Vector Capital, is a global leader in products, services, and solutions for the broadcast and sports industries. Specializing in live television, news, and sports production, ChyronHego offers some of the industry's most widely deployed solutions — including Lyric®, the world's most popular broadcast graphics creation and playout offering; the all-new CAMIO® Universe newsroom workflow; and TRACAB® Optical Tracking, the global leader in optical sports tracking systems as well as Click Effects, the most proven and versatile stadium broadcast family of graphics products. Headquartered in Melville, New York, ChyronHego also has offices in the Czech Republic, Denmark, Finland, Germany, Mexico, the Netherlands, Norway, Singapore, Slovak Republic, Sweden, and the United Kingdom.

For more information on ChyronHego, visit [www.chyronhego.com](http://www.chyronhego.com).

CONTACT SALES AND  
SCHEDULE A DEMO @

### NORTH AMERICA

+1.631.845.2000 | [noram@chyronhego.com](mailto:noram@chyronhego.com)

### EMEA

+44.(0)20.8867.9050 | [emea@chyronhego.com](mailto:emea@chyronhego.com)

### LATIN AMERICA

+1.305.972.1396 | [latam@chyronhego.com](mailto:latam@chyronhego.com)

### ASIA/PACIFIC

+65.64071330 | [asia@chyronhego.com](mailto:asia@chyronhego.com)

JOIN THE CONVERSATION  
ONLINE WITH CHYRONHEGO @



[www.chyronhego.com](http://www.chyronhego.com)

Copyright 2017 ChyronHego Corporation. All rights reserved. ChyronHego is a trademark of ChyronHego Corporation. All other tradenames referenced are service marks, trademarks, or registered trademarks of their respective companies. Specifications subject to change without notice.