

Pizza



Sales

Total Revenue
\$8,17,860

Avg Order Value
38.30

Total pizzas Sold
49574

Total Orders
21350

Avg pizza's Per Order
2.32

Busiest Days & Time

DAYS

Orders are **highest** on weekends, **Friday/Saturday** evening.

TIMES

There are **maximum** orders from 12-01PM & 4-8PM.

Daily Trends for Total Orders



Hourly Trends for Total Orders



Sales by category & Size

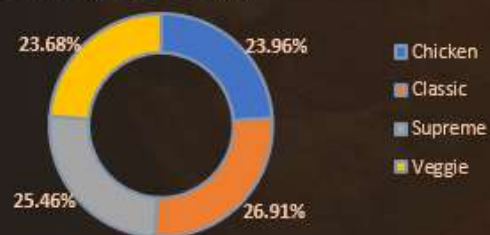
CATEGORY

Classic Category Contributis **maximum** sales & Total Order.

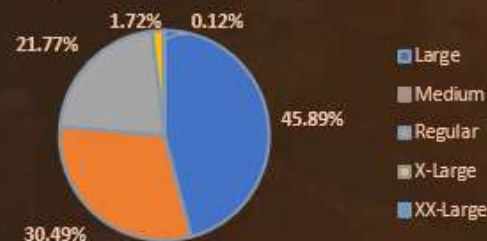
SIZES

Large Size Pizzas contributes to **maximum** sales.

% of Sales by Pizza Category



% of Sales by Pizza Size



Total Pizzas Sold by Pizza Category



Best & Worst Sellers

BEST

Classic Deluxe & Chicken Pizzas are the **top** sellers and revenue generator.

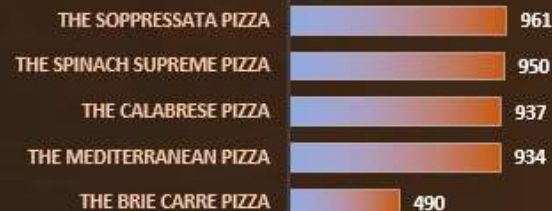
WORST

Brie Carre is the **bottom** in both orders and revenue.

Top 5 Best sellers by Total Pizza Sold



Top 5 Worst sellers by Total Pizza Sold



% of Sales by Pizza Category

