



Overview Analysis

Time Analysis

Details



Created by
Saptarshi
Karmakar

Uber Trip Analysis / Overview analysis

Date

01-06-2024

30-06-2024

City

All

349K Miles

Total Trip Distance

104K

Total Bookings

\$1.6M

Total Booking Amount

16min

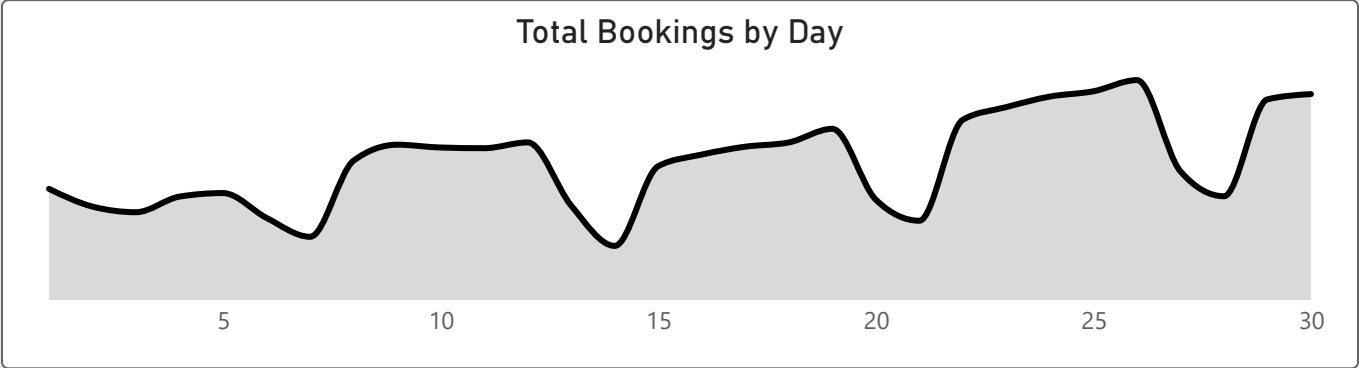
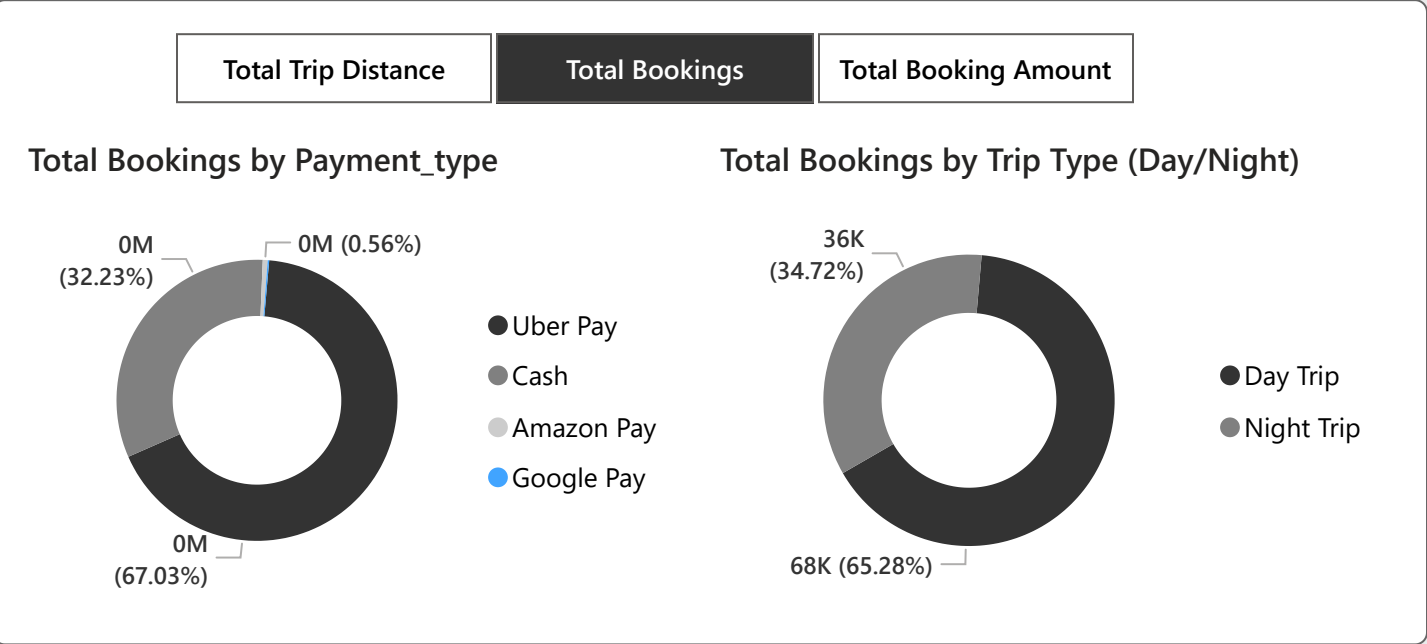
Avg Trip Time

3 Miles

Avg Trip Distance

\$15

Avg Booking Amount



Location Analysis

Most Frequent Pickup Point

Penn Station/Madison Sq West

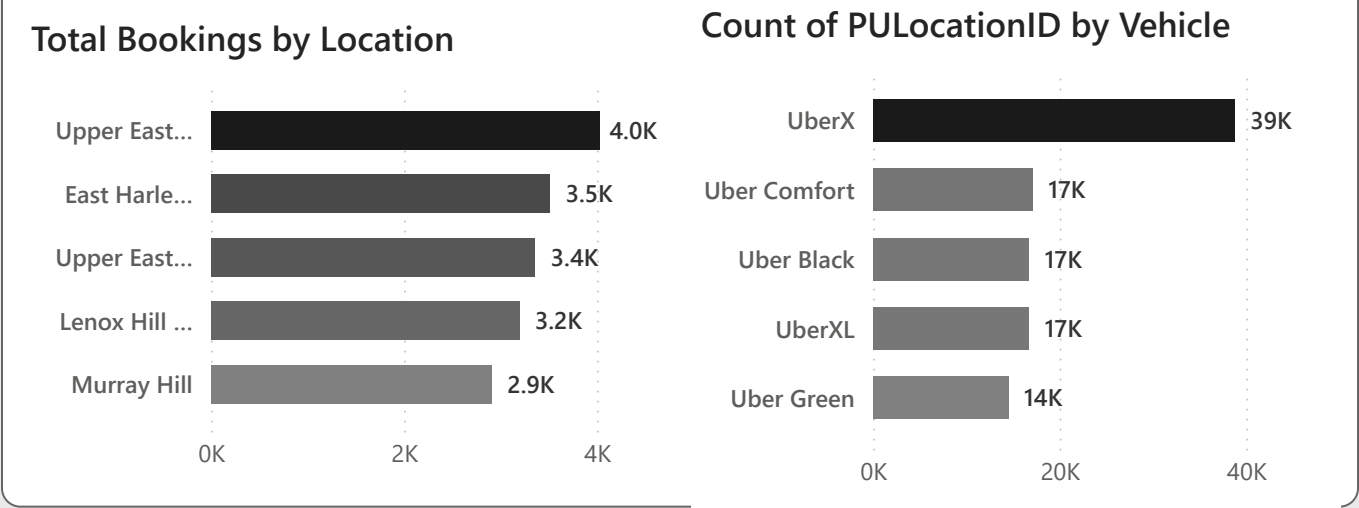
Most Frequent Dropoff Point

Upper East Side North

Farthest Trip

Pickup: Lower East Side → Drop-off: Crown Heights North (144.1 miles)

Vehicle Trip Analysis					
	Vehicle	Total Bookings	Total Booking Amount	Avg Booking Amount	Total Trip Distance
	UberXL	16698	\$2,49,424	\$15	55,721
	UberX	38744	\$5,83,880	\$15	1,31,496
	Uber Green	14498	\$2,16,181	\$15	48,778
	Uber Comfort	17078	\$2,53,995	\$15	56,790
	Uber Black	16710	\$2,50,192	\$15	56,149





Uber Trip Analysis / Time analysis

Date

01-06-2024

30-06-2024

City

All

349K Miles

Total Trip Distance

104K

Total Bookings

\$1.6M

Total Booking Amount

16min

Avg Trip Time

3 Miles

Avg Trip Distance

\$15

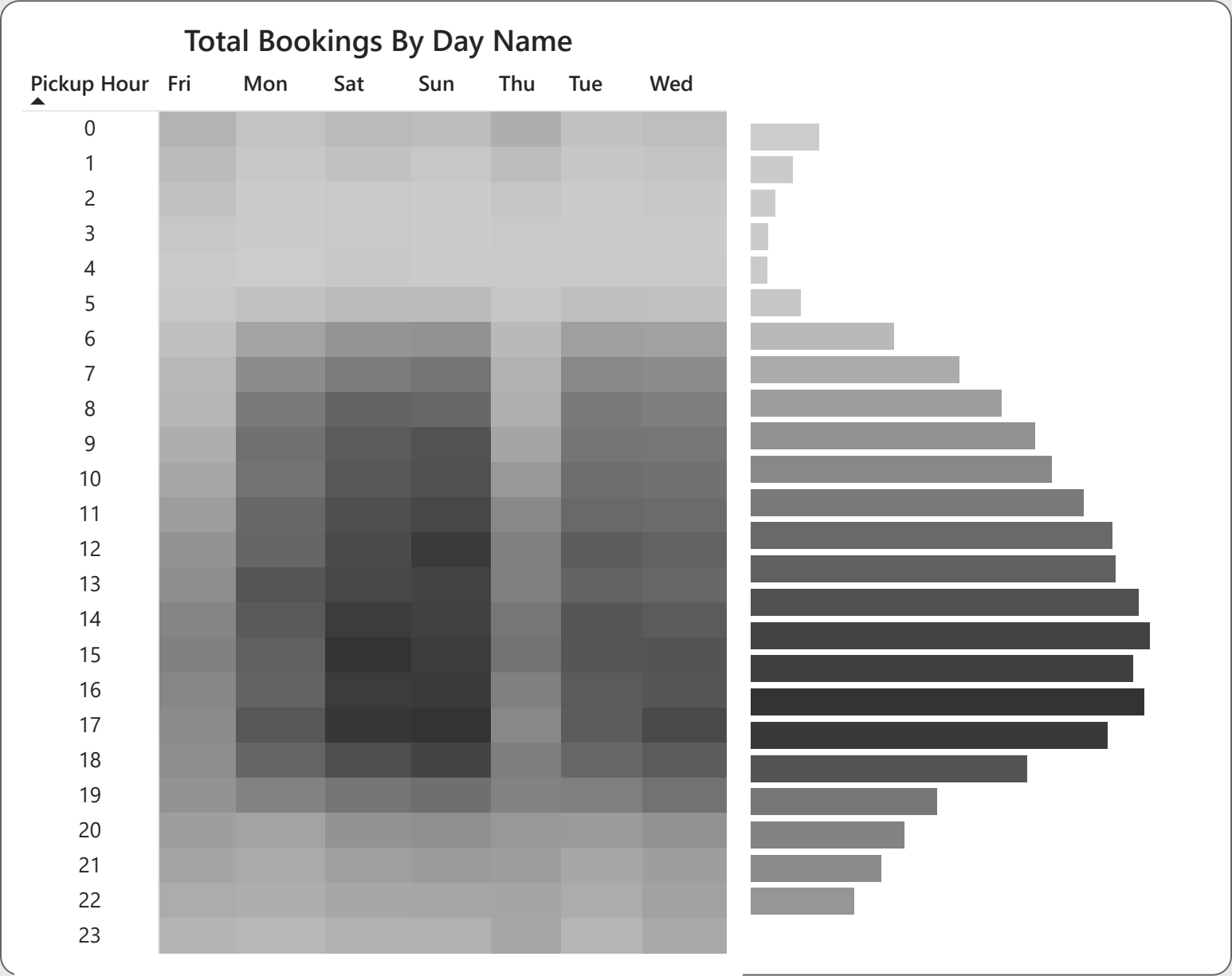
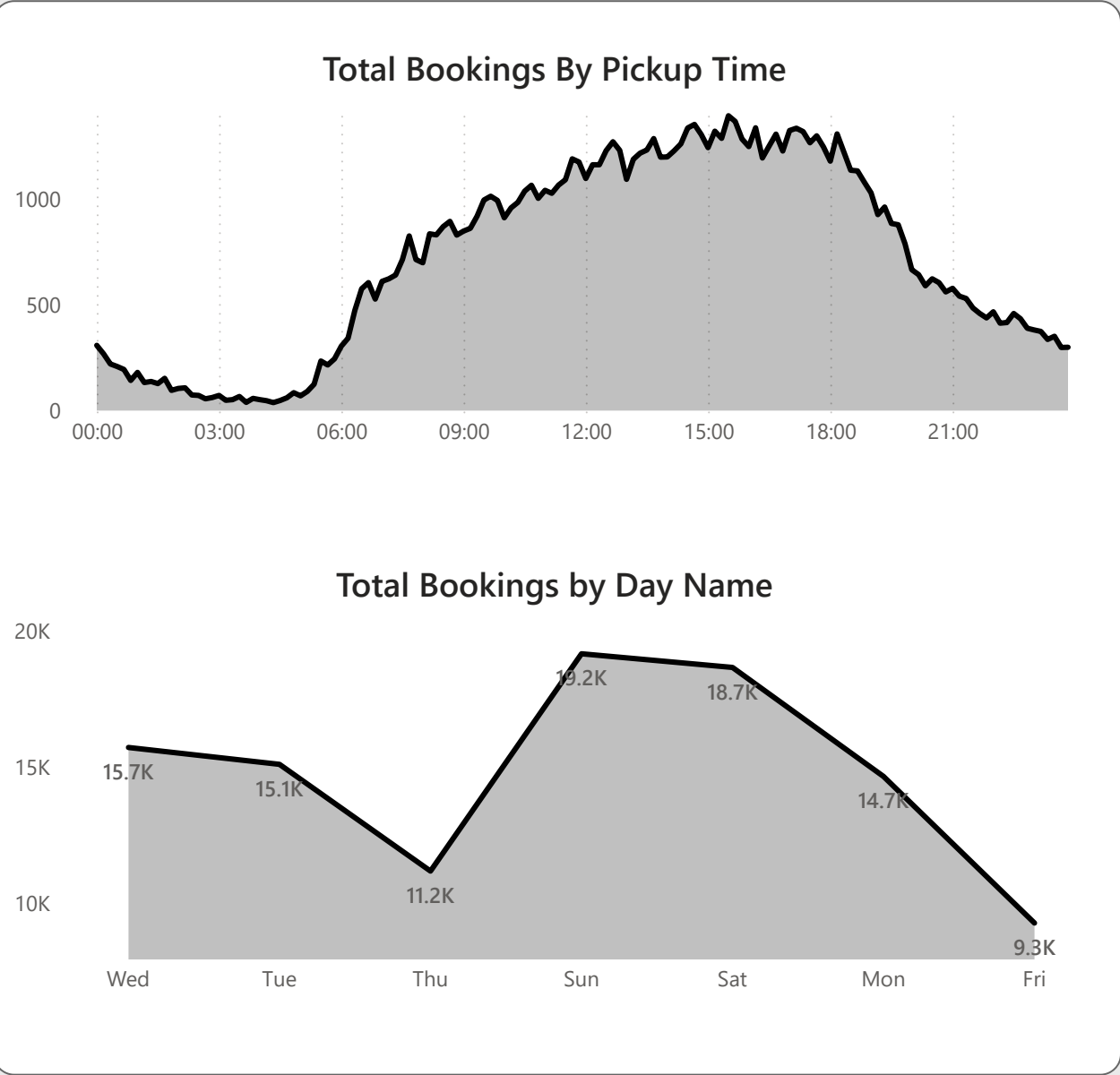
Avg Booking Amount

- Overview Analysis
- Time Analysis
- Details

Total Trip Distance

Total Bookings

Total Booking Amount





Uber Trip Analysis / Details



Overview Analysis

Time Analysis

Details



Trip ID	Pickup date	Vehicle	Payment_type	Passenger_count	Trip Distance	Booking Amount	Pickup Location	Total Bookings	Pickup Hour
1	01 June 2024	UberX	Uber Pay	1	5.60	\$21.5	Sunnyside	1	00:42:50
4	01 June 2024	UberX	Cash	1	1.81	\$9.0	Brownsville	1	00:28:20
6	01 June 2024	UberX	Cash	6	3.29	\$14.0	Lincoln Square West	1	00:06:00
7	01 June 2024	UberX	Cash	2	2.05	\$8.5	Lenox Hill West	1	00:40:41
10	01 June 2024	UberX	Uber Pay	2	1.90	\$11.6	Times Sq/Theatre District	1	00:54:40
15	01 June 2024	UberX	Cash	1	9.00	\$27.0	Lower East Side	1	00:29:31
26	01 June 2024	UberX	Cash	1	1.08	\$7.0	Gramercy	1	00:02:46
28	01 June 2024	UberX	Uber Pay	1	8.18	\$33.2	Crown Heights North	1	00:42:11
31	01 June 2024	UberX	Cash	1	1.90	\$8.5	Lower East Side	1	00:17:36
33	01 June 2024	UberX	Uber Pay	1	7.50	\$22.5	Marble Hill	1	01:23:40
36	01 June 2024	UberX	Uber Pay	1	5.30	\$18.0	East Harlem North	1	01:13:35
38	01 June 2024	UberX	Cash	2	2.33	\$9.5	East Harlem North	1	01:25:39
39	01 June 2024	UberX	Cash	1	1.60	\$8.0	Long Island City/Hunters Point	1	01:08:08
40	01 June 2024	UberX	Uber Pay	1	4.30	\$17.0	East Harlem North	1	01:05:57
43	01 June 2024	UberX	Amazon Pay	1	7.50	\$23.5	Morningside Heights	1	01:43:19
48	01 June 2024	UberX	Cash	1	3.84	\$14.0	Bedford	1	01:25:38
52	01 June 2024	UberX	Cash	1	11.70	\$35.5	Stuyvesant Heights	1	01:16:47
54	01 June 2024	UberX	Uber Pay	1	4.95	\$21.0	Central Harlem North	1	01:19:28
57	01 June 2024	UberX	Uber Pay	1	2.60	\$16.4	Greenwich Village South	1	01:47:02
58	01 June 2024	UberX	Uber Pay	4	3.27	\$15.2	Park Slope	1	01:13:13
60	01 June 2024	UberX	Cash	1	7.90	\$24.5	Woodside	1	01:17:15
62	01 June 2024	UberX	Cash	1	11.59	\$32.0	Van Cortlandt Village	1	02:06:06
63	01 June 2024	UberX	Cash	1	1.86	\$8.0	Greenwich Village South	1	02:51:42
65	01 June 2024	UberX	Cash	1	5.70	\$21.0	Jackson Heights	1	02:03:30
71	01 June 2024	UberX	Cash	1	5.38	\$18.5	Penn Station/Madison Sq West	1	02:00:59
73	01 June 2024	UberX	Uber Pay	2	2.30	\$10.5	Times Sq/Theatre District	1	02:01:56
Total				54464	1,31,496.06	\$5,83,879.6		38744	