

Credit Card Transaction Report

Total Revenue

55M

Total Interest

8M

Transaction
Amount

45M

Transaction
Count

655.7K

F

M

Q4

Q3

Q2

Q1

week_start_date

All

Silver

Blue

Gold

Platinum

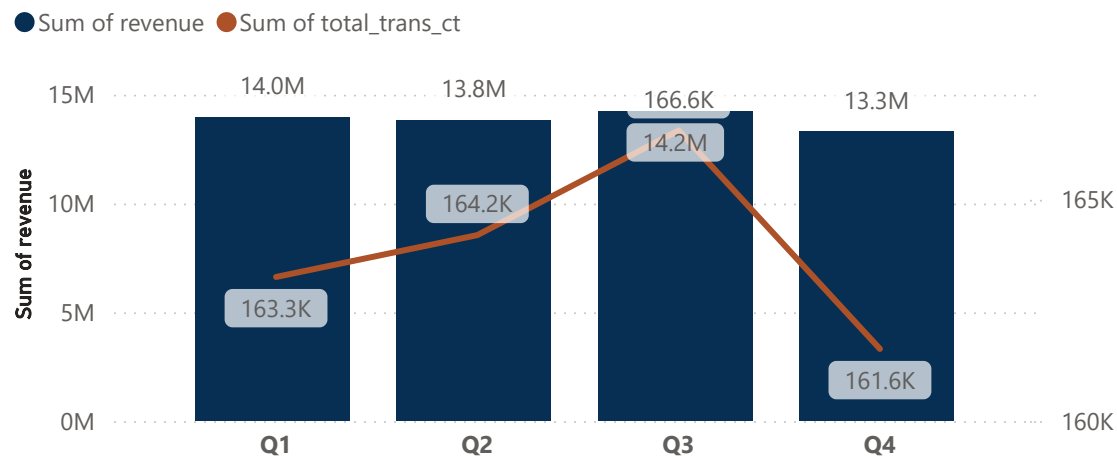
Medium

Low

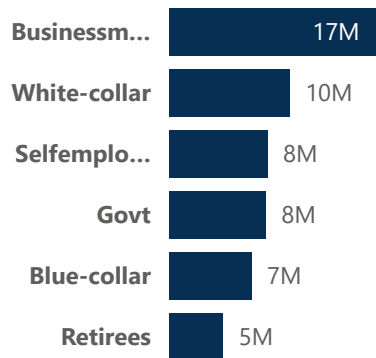
High

card_category	Sum of revenue	Sum of total_trans_amt	Sum of interest_earned
Blue	46139398	36957875	6495888
Silver	5586332	4586746	812081
Gold	2454072	2024078	373784
Platinum	1135608	953314	161629
Total	55315410	44522013	7843382

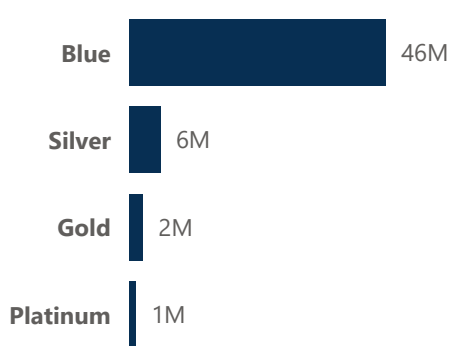
Qtr revenue and total transaction count



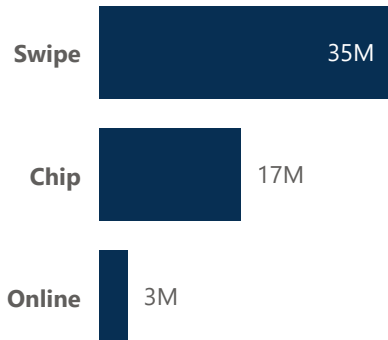
Sum of revenue by customer_job



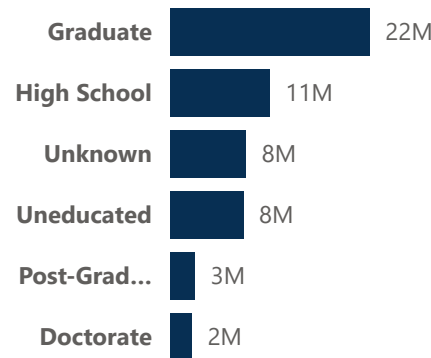
Sum of revenue by card_category



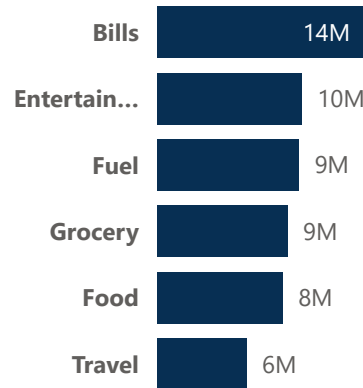
Sum of revenue by use_chip



Sum of revenue by education_level



Sum of revenue by exp_type



Credit Card Customer Report

Q4

Q3

Q2

Q1

week_start_date

All

Total
Revenue

55M

Total
Interstet

8M

Income

576M

CSS

3.19

Revenue by Marital
Status

Married

28M

Single

23M

Unknown

4M

M

Medium

Low

High

F

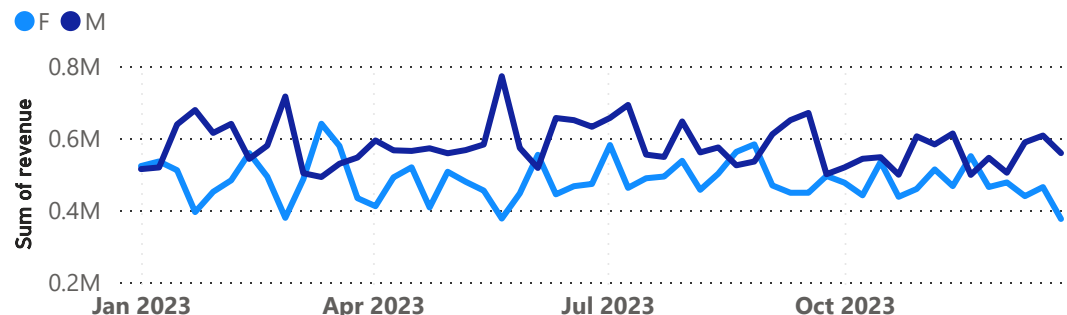
Silver

Blue

Gold

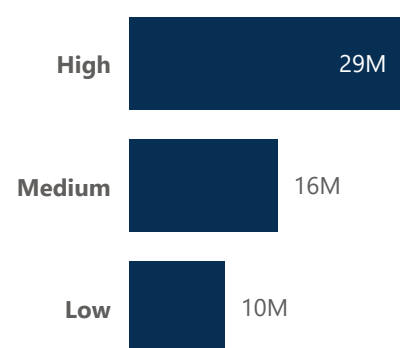
Platinum

Revenue by week

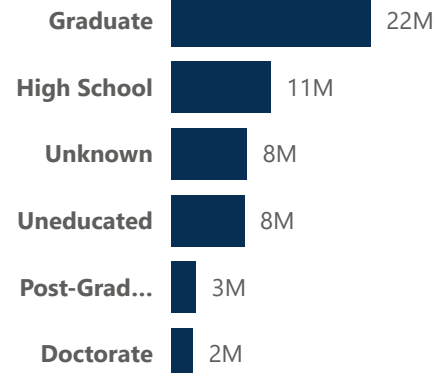


customer_job	Sum of revenue	Sum of income	Sum of interest_earned
Businessman	17387832	186959919	2539390
White-collar	10114656	103930055	1441074
Govt	8111701	88773989	1160016
Selfemployed	8261758	75313288	1119742
Blue-collar	6904279	72262158	952801
Total	55315410	575914439	7843382

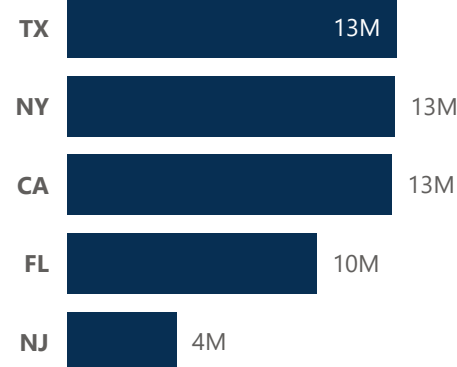
Revenue by income group



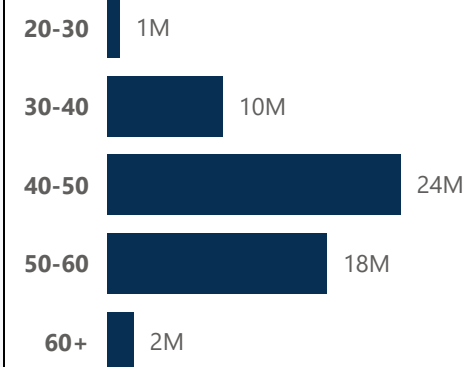
Revenue By Education



Top 5 state Code by Revenue



Revenue by Age Group



Revenue by Job

