

Coronavirus COVID-19 Infection Numbers

Saradha Venkatachalapathy

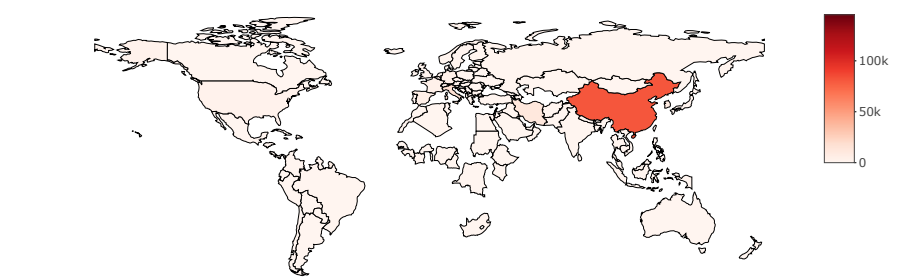
3/14/2020

Source:Johns Hopkins (<https://engineering.jhu.edu/novel-coronavirus-information/>).

Infection numbers around the world

Select an indicator:

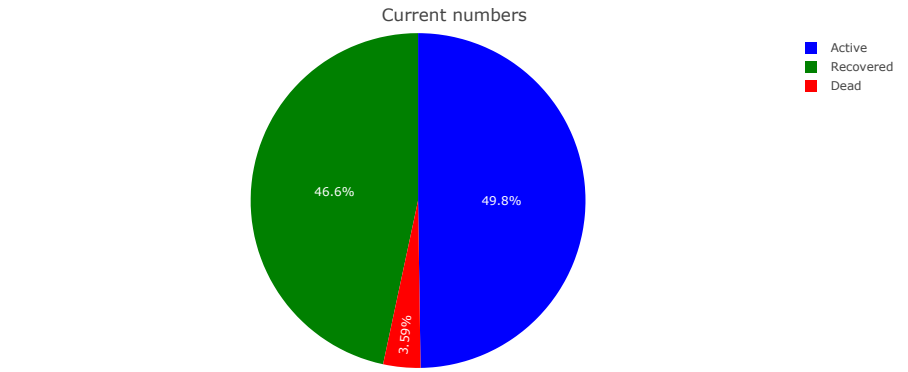
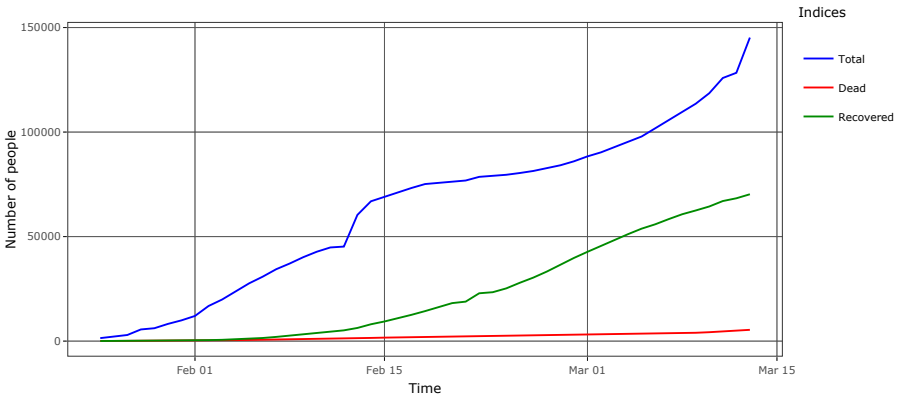
Total



Infection rates

Select a Country:

World



Data

Show 100 entries

Search:

	Country	Total	Recovered	Active	Dead	Recent Infections	Duration of Infection	Infections per day	Infection Doubling time(days)	Death Percent (%)	Deaths per day	Recovery Percent (%)	Recovery per day
1	Afghanistan	7	0	7	0	0	18	0.39	4	0	0	0	0
2	Albania	33	0	33	1	10	4	8.25	2	3.03	0.25	0	0
3	Algeria	26	8	18	2	2	17	1.53	8	7.69	0.12	30.77	0.47
4	Andorra	1	0	1	0	0	11	0.09	0	0	0	0	0
5	Antigua and Barbuda	1	0	1	0	1	1	1	0	0	0	0	0
6	Argentina	31	0	31	2	12	10	3.1	3	6.45	0.2	0	0
7	Armenia	8	0	8	0	4	12	0.67	1	0	0	0	0
8	Aruba	2	0	2	0	2	1	2	0	0	0	0	0
9	Australia	200	23	177	3	72	47	4.26	3	1.5	0.06	11.5	0.49

	Country	Total	Recovered	Active	Dead	Recent Infections	Duration of Infection	Infections per day	Infection Doubling time(days)	Death Percent (%)	Deaths per day	Recovery Percent (%)	Recovery per day
10	Austria	504	6	498	1	202	17	29.65	2	0.2	0.06	1.19	0.35
11	Azerbaijan	15	3	12	1	4	12	1.25	4	6.67	0.08	20	0.25
12	Bahrain	189	44	145	0	-6	18	10.5	4	0	0	23.28	2.44
13	Bangladesh	3	0	3	0	0	5	0.6	0	0	0	0	0
14	Belarus	27	3	24	0	15	14	1.93	1	0	0	11.11	0.21
15	Belgium	559	1	558	3	245	38	14.71	3	0.54	0.08	0.18	0.03
16	Bhutan	1	0	1	0	0	7	0.14	0	0	0	0	0
17	Bolivia	3	0	3	0	1	2	1.5	1	0	0	0	0
18	Bosnia and Herzegovina	13	0	13	0	2	8	1.62	2	0	0	0	0
19	Brazil	151	0	151	0	99	16	9.44	1	0	0	0	0
20	Brunei	37	0	37	0	26	4	9.25	1	0	0	0	0
21	Bulgaria	23	0	23	1	16	5	4.6	1	4.35	0.2	0	0
22	Burkina Faso	2	0	2	0	0	3	0.67	3	0	0	0	0
23	Cambodia	5	1	4	0	2	46	0.11	1	0	0	20	0.02
24	Cameroon	2	0	2	0	0	7	0.29	6	0	0	0	0
25	Canada	193	8	185	1	76	47	4.11	2	0.52	0.02	4.15	0.17
26	Cayman Islands	1	0	1	0	1	1	1	0	0	0	0	0
27	Chile	43	0	43	0	20	10	4.3	1	0	0	0	0
28	China	80945	64196	16749	3180	13	47	1722.23	33	3.93	67.66	79.31	1365.87
29	Colombia	13	0	13	0	4	7	1.86	1	0	0	0	0
30	Congo (Kinshasa)	2	0	2	0	1	2	1	1	0	0	0	0
31	Costa Rica	23	0	23	0	1	7	3.29	2	0	0	0	0
32	Cote d'Ivoire	1	0	1	0	0	2	0.5	0	0	0	0	0
33	Croatia	32	1	31	0	13	17	1.88	3	0	0	3.12	0.06
34	Cruise Ship	696	325	371	7	0	35	19.89	26	1.01	0.2	46.7	9.29
35	Cuba	4	0	4	0	1	1	4	1	0	0	0	0
36	Cyprus	14	0	14	0	8	4	3.5	1	0	0	0	0
37	Czechia	141	0	141	0	47	12	11.75	2	0	0	0	0
38	Denmark	804	1	803	0	187	15	53.6	2	0	0	0.12	0.07
39	Dominican Republic	5	0	5	0	0	12	0.42	6	0	0	0	0
40	Ecuador	17	0	17	0	0	12	1.42	9	0	0	0	0
41	Egypt	80	27	53	2	13	28	2.86	5	2.5	0.07	33.75	0.96
42	Estonia	79	0	79	0	63	15	5.27	1	0	0	0	0
43	Ethiopia	1	0	1	0	1	1	1	0	0	0	0	0
44	Finland	155	1	154	0	96	44	3.52	1	0	0	0.65	0.02
45	France	3667	12	3655	79	1383	47	78.02	3	2.15	1.68	0.33	0.26
46	French Guiana	5	0	5	0	0	6	0.83	0	0	0	0	0
47	Georgia	25	0	25	0	1	16	1.56	5	0	0	0	0
48	Germany	3675	46	3629	7	1597	46	79.89	2	0.19	0.15	1.25	1
49	Greece	190	0	190	1	91	16	11.88	1	0.53	0.06	0	0
50	Guadeloupe	1	0	1	0	1	1	1	0	0	0	0	0
51	Guinea	1	0	1	0	1	1	1	0	0	0	0	0
52	Guyana	1	0	1	1	0	1	1	0	100	1	0	0
53	Holy See	1	0	1	0	0	7	0.14	0	0	0	0	0
54	Honduras	2	0	2	0	0	2	1	0	0	0	0	0
55	Hungary	19	0	19	0	6	9	2.11	3	0	0	0	0
56	Iceland	134	1	133	0	31	14	9.57	3	0	0	0.75	0.07
57	India	82	4	78	2	9	43	1.91	4	2.44	0.05	4.88	0.09
58	Indonesia	69	2	67	4	35	11	6.27	1	5.8	0.36	2.9	0.18
59	Iran	11364	2959	8405	514	1289	23	494.09	6	4.52	22.35	26.04	128.65
60	Iraq	101	24	77	9	30	18	5.61	6	8.91	0.5	23.76	1.33
61	Ireland	90	0	90	1	47	13	6.92	1	1.11	0.08	0	0
62	Israel	161	4	157	0	30	21	7.67	3	0	0	2.48	0.19
63	Italy	17660	1439	16221	1266	5198	42	420.48	4	7.17	30.14	8.15	34.26
64	Jamaica	8	0	8	0	6	2	4	1	0	0	0	0

	Country	Total	Recovered	Active	Dead	Recent Infections	Duration of Infection	Infections per day	Infection Doubling time(days)	Death Percent (%)	Deaths per day	Recovery Percent (%)	Recovery per day
65	Japan	701	118	583	19	62	47	14.91	8	2.71	0.4	16.83	2.51
66	Jordan	1	1	0	0	0	10	0.1	0	0	0	100	0.1
67	Kazakhstan	4	0	4	0	4	1	4	0	0	0	0	0
68	Kenya	1	0	1	0	1	1	1	0	0	0	0	0
69	Korea, South	7979	510	7469	66	110	47	169.77	12	0.83	1.4	6.39	10.85
70	Kuwait	80	5	75	0	0	18	4.44	15	0	0	6.25	0.28
71	Latvia	17	1	16	0	7	11	1.55	3	0	0	5.88	0.09
72	Lebanon	77	1	76	3	16	21	3.67	3	3.9	0.14	1.3	0.05
73	Liechtenstein	1	0	1	0	0	9	0.11	0	0	0	0	0
74	Lithuania	6	0	6	0	3	14	0.43	1	0	0	0	0
75	Luxembourg	34	0	34	0	15	13	2.62	1	0	0	0	0
76	Malaysia	197	26	171	0	48	47	4.19	5	0	0	13.2	0.55
77	Maldives	9	0	9	0	1	5	1.8	4	0	0	0	0
78	Malta	12	1	11	0	6	6	2	1	0	0	8.33	0.17
79	Martinique	3	0	3	0	0	6	0.5	3	0	0	0	0
80	Mexico	12	4	8	0	0	14	0.86	6	0	0	33.33	0.29
81	Moldova	6	0	6	0	3	5	1.2	1	0	0	0	0
82	Monaco	2	0	2	0	0	13	0.15	2	0	0	0	0
83	Mongolia	1	0	1	0	0	3	0.33	0	0	0	0	0
84	Morocco	7	1	6	1	1	11	0.64	3	14.29	0.09	14.29	0.09
85	Nepal	1	1	0	0	0	47	0.02	0	0	0	100	0.02
86	Netherlands	804	0	804	10	301	15	53.6	3	1.24	0.67	0	0
87	New Zealand	5	0	5	0	0	14	0.36	8	0	0	0	0
88	Nigeria	2	0	2	0	0	14	0.14	5	0	0	0	0
89	North Macedonia	14	1	13	0	7	16	0.88	1	0	0	7.14	0.06
90	Norway	996	1	995	0	294	16	62.25	3	0	0	0.1	0.06
91	Oman	19	9	10	0	1	18	1.06	10	0	0	47.37	0.5
92	Pakistan	28	2	26	0	8	16	1.75	3	0	0	7.14	0.12
93	Panama	27	0	27	1	16	3	9	1	3.7	0.33	0	0
94	Paraguay	6	0	6	0	1	5	1.2	1	0	0	0	0
95	Peru	28	0	28	0	13	7	4	1	0	0	0	0
96	Philippines	64	2	62	5	12	43	1.49	3	7.81	0.12	3.12	0.05
97	Poland	68	0	68	2	19	9	7.56	2	2.94	0.22	0	0
98	Portugal	112	1	111	0	53	11	10.18	1	0	0	0.89	0.09
99	Qatar	320	0	320	0	58	13	24.62	1	0	0	0	0
100	Reunion	5	0	5	0	4	2	2.5	1	0	0	0	0

Showing 1 to 100 of 126 entries