

HR DASHBOARD

Apr-22

May-22

Jun-22

Jul-22

Aug-22

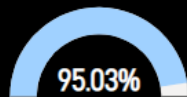
Sep-22

Oct-22

Nov-22

Dec-22

Attendance %



1.22%

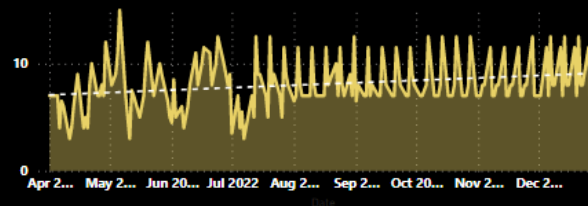
Sick Leave %

10.3%

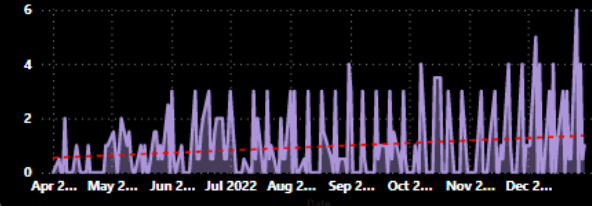
WFH %

Name	01 April 2022	04 April 2022	05 April 2022	06 April 2022	07 April 2022
Aditya Walls					
Adriel Pace	P	P	P	P	P
Adyson Moyer	P	P	P	P	P
Alexander Davenport					
Alyson Huber					
Ana Little	P	P	HPL	PL	SL
Andrew Cummings	P	P	P	P	P
April Ayers	P	P	P	P	P
Athena Rios					
Ayanna Atkins	WFH	P	P	P	ML
Bo Cordova	P	P	P	P	WFH
Boston Morse	P	P	P	P	P
Briley Orr	P	P	P	P	P
Cason David	P	HSL	P	P	P
Caylee Meadows	P	P	P	P	P
Chad Macias	P	P	P	LWP	P
Charity Singleton					
Chris Frye	WFH	P	WFH	P	WFH
Ciara Allison	P	P	P	P	P
Cristofer Bernard	P	P	P	P	P
Dallas Weeks	P	P	P	P	P
Dean McLaughlin	P	P	P	P	P
Demarcus Gordon	P	P	P	P	P
Dominique Benjamin	P	P	P	P	P
Ella Roth	P	P	P	HPL	P
Emma Freeman	P	WFH	WFH	P	P
Esperanza Irwin	P	P	P	P	P
Faith Hamilton	P	P	P	P	P
Finnegan Gilbert	P	P	P	P	P

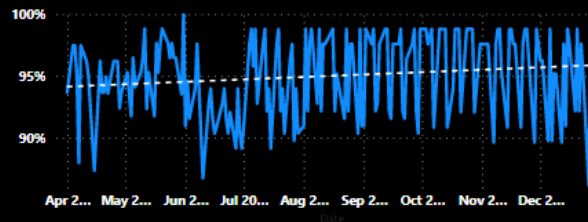
WFH by Date and Month



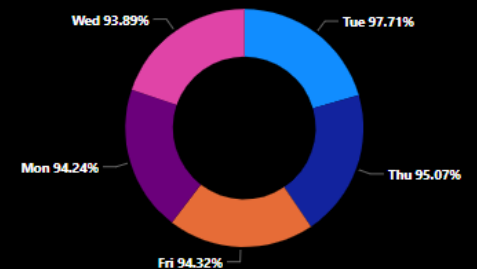
Sick Leave by Date and Month



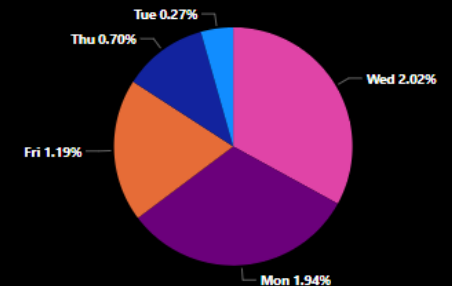
Attendance by Date and Month



Attendance % by Day of week



Sick Leave % by Day of week



month name	Apr-22			May-22		
Name	Attendance %	WFH %	Sick Leave %	Attendance %	WFH %	Sick Leave %
Aditya Walls				100.00%		9.5%
Adriel Pace	100.00%	0.0%	0.00%	100.00%		9.5%
Adyson Moyer	100.00%	5.0%	0.00%	95.24%		25.0%
Alexander Davenport						
Alyson Huber						
Ana Little	75.00%	0.0%	6.67%	100.00%		0.0%
Andrew Cummings	95.00%	42.1%	0.00%			
April Ayers	95.00%	0.0%	0.00%	100.00%		0.0%
Athena Rios				95.24%		5.0%
Ayanna Atkins	95.00%	5.3%	0.00%	80.95%		11.8%
Bo Cordova	70.00%	21.4%	0.00%	95.24%		15.0%
Boston Morse	100.00%	0.0%	0.00%	100.00%		0.0%
Briley Orr	100.00%	5.0%	0.00%	95.24%		10.0%
Cason David	95.00%	5.3%	2.63%	95.24%		0.0%
Caylee Meadows	90.00%	16.7%	0.00%	100.00%		0.0%
Chad Macias	95.00%	21.1%	0.00%	95.24%		15.0%
Total	94.33%	8.8%	0.47%	95.97%	9.7%	

HR DASHBOARD

Apr-22

May-22

Jun-22

Jul-22

Aug-22

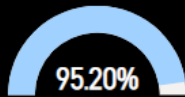
Sep-22

Oct-22

Nov-22

Dec-22

Attendance %



0.75%

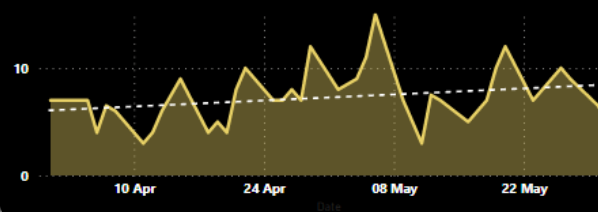
Sick Leave %

9.3%

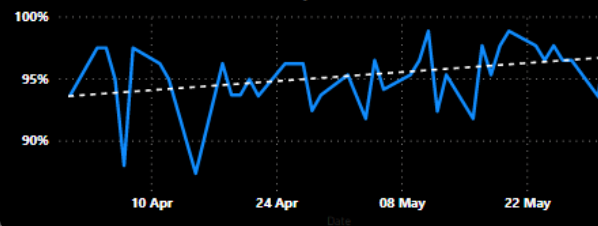
WFH %

Name	01 April 2022	04 April 2022	05 April 2022	06 April 2022	07 April 2022
Aditya Walls					
Adriel Pace	P	P	P	P	P
Adyson Moyer	P	P	P	P	P
Ana Little	P	P	HPL	PL	SL
Andrew Cummings	P	P	P	P	P
April Ayers	P	P	P	P	P
Athena Rios					
Ayanna Atkins	WFH	P	P	P	ML
Bo Cordova	P	P	P	P	WFH
Boston Morse	P	P	P	P	P
Briley Orr	P	P	P	P	P
Cason David	P	HSL	P	P	P
Caylee Meadows	P	P	P	P	P
Chad Macias	P	P	P	LWP	P
Chris Frye	WFH	P	WFH	P	WFH
Ciara Allison	P	P	P	P	P
Cristofer Bernard	P	P	P	P	P
Dallas Weeks	P	P	P	P	P
Dean McLaughlin	P	P	P	P	P
Demarcus Gordon	P	P	P	P	P
Dominique Benjamin	P	P	P	P	P
Ella Roth	P	P	P	HPL	P
Emma Freeman	P	WFH	WFH	P	P
Esperanza Irwin	P	P	P	P	P
Faith Hamilton	P	P	P	P	P
Finnegan Gilbert	P	P	P	P	P
Grace Stone	P	P	P	P	P
Gregory Carr	WFH	WFH	WFH	WFH	WFH
Greta Horton	P	P	P	P	P

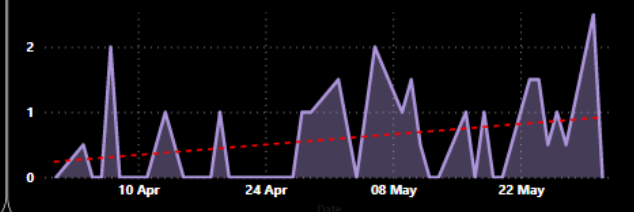
WFH by Date and Month



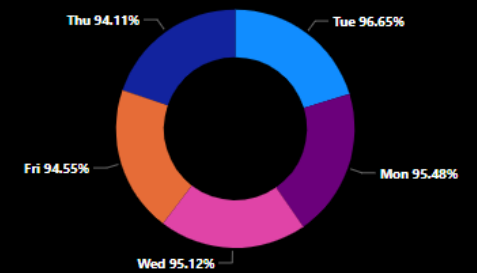
Attendance by Date and Month



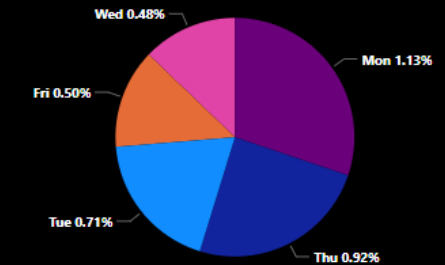
Sick Leave by Date and Month



Attendance % by Day of week



Sick Leave % by Day of week



month name	Apr-22			May-22		
Name	Attendance %	WFH %	Sick Leave %	Attendance %	WFH %	Sick
Aditya Walls				100.00%	9.5%	
Adriel Pace	100.00%	0.0%	0.00%	100.00%	9.5%	
Adyson Moyer	100.00%	5.0%	0.00%	95.24%	25.0%	
Ana Little	75.00%	0.0%	6.67%	100.00%	0.0%	
Andrew Cummings	95.00%	42.1%	0.00%			
April Ayers	95.00%	0.0%	0.00%	100.00%	0.0%	
Athena Rios				95.24%	5.0%	
Ayanna Atkins	95.00%	5.3%	0.00%	80.95%	11.8%	
Bo Cordova	70.00%	21.4%	0.00%	95.24%	15.0%	
Boston Morse	100.00%	0.0%	0.00%	100.00%	0.0%	
Briley Orr	100.00%	5.0%	0.00%	95.24%	10.0%	
Cason David	95.00%	5.3%	2.63%	95.24%	0.0%	
Caylee Meadows	90.00%	16.7%	0.00%	100.00%	0.0%	
Chad Macias	95.00%	21.1%	0.00%	95.24%	15.0%	
Chris Frye	95.00%	36.8%	0.00%	100.00%	38.1%	
Ciara Allison	95.00%	0.0%	0.00%			
Total	94.33%	8.8%	0.47%	95.97%	9.7%	

HR DASHBOARD

Apr-22

May-22

Jun-22

Jul-22

Aug-22

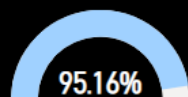
Sep-22

Oct-22

Nov-22

Dec-22

Attendance %



1.19%

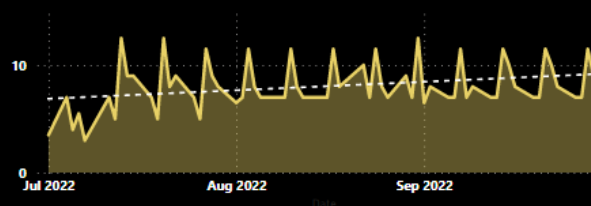
Sick Leave %

10.2%

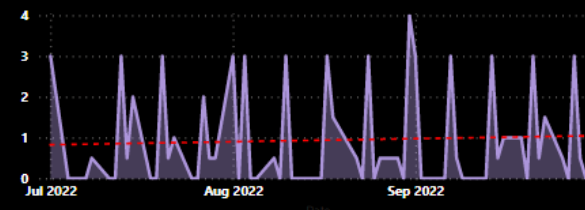
WFH %

Name	01 July 2022	04 July 2022	05 July 2022	06 July 2022	07 July 2022
Aditya Walls	P	P	P	P	P
Adriel Pace	P	WFH	P	WFH	P
Adyson Moyer	P	P	P	P	P
Alexander Davenport	WFH	WFH	WFH	WFH	WFH
Alyson Huber	P	P	P	P	P
Ana Little	PL	P	P	P	P
April Ayers	P	P	P	P	P
Athena Rios	P	P	P	P	P
Ayanna Atkins	HSL	HLWP	HLWP	HLWP	HLWP
Bo Cordova	SL	P	P	P	P
Boston Morse	P	P	P	P	P
Briley Orr	P	PL	P	PL	P
Cason David	P	P	P	P	P
Charity Singleton	P	P	P	P	P
Chris Frye	P	P	P	P	P
Cristofer Bernard	P	P	P	P	P
Dallas Weeks	P	P	P	P	P
Demarcus Gordon	P	P	P	P	P
Dominique Benjamin	P	P	P	P	P
Ella Roth	P	P	P	P	P
Emma Freeman	P	P	P	P	P
Esperanza Irwin	HSL	P	P	HWFH	P
Faith Hamilton	P	P	P	P	P
Grace Stone	P	P	P	P	P
Gustavo Ritter	WFH	WFH	WFH	WFH	WFH
Hailee Fitzpatrick	P	P	P	P	P
Hillary Kirk	WFH	WFH	WFH	WFH	WFH
Iris Woodard	P	P	P	P	P
Isiah Small	P	P	P	P	P

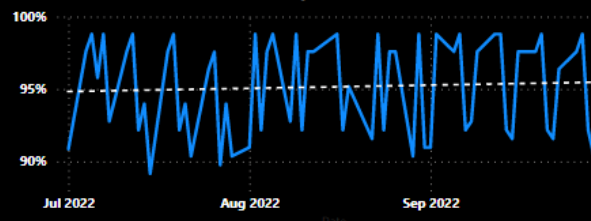
WFH by Date and Month



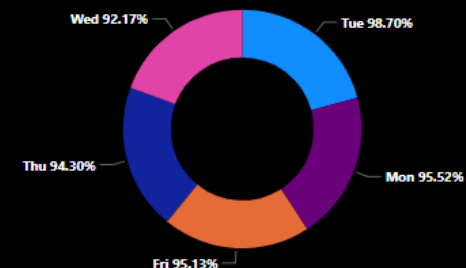
Sick Leave by Date and Month



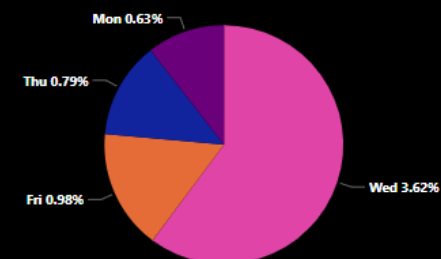
Attendance by Date and Month



Attendance % by Day of week



Sick Leave % by Day of week



month name	Jul-22			Aug-22		
Name	Attendance %	WFH %	Sick Leave %	Attendance %	WFH %	Sick
Aditya Walls	100.00%	0.0%	0.00%	100.00%	0.0%	
Adriel Pace	100.00%	38.1%	0.00%	100.00%	57.1%	
Adyson Moyer	95.24%	0.0%	2.50%	100.00%	0.0%	
Alexander Davenport	100.00%	100.0%	0.00%	100.00%	100.0%	
Alyson Huber	100.00%	0.0%	0.00%	95.24%	0.0%	
Ana Little	66.67%	0.0%	0.00%	85.71%	0.0%	
April Ayers	100.00%	0.0%	0.00%	100.00%	0.0%	
Athena Rios	100.00%	14.3%	0.00%	100.00%	23.8%	
Ayanna Atkins	0.00%	0.0%	0.00%	0.00%	0.0%	
Bo Cordova	95.24%	45.0%	5.00%	95.24%	35.0%	
Boston Morse	100.00%	0.0%	0.00%	100.00%	0.0%	
Briley Orr	76.19%	0.0%	0.00%	80.95%	0.0%	
Cason David	100.00%	0.0%	0.00%	100.00%	0.0%	
Charity Singleton	100.00%	0.0%	0.00%	100.00%	0.0%	
Chris Frye	100.00%	0.0%	0.00%	100.00%	0.0%	
Cristofer Bernard	95.24%	0.0%	2.50%	100.00%	0.0%	
Total	94.62%	9.2%	1.00%	95.30%	10.8%	

HR DASHBOARD

Apr-22

May-22

Jun-22

Jul-22

Aug-22

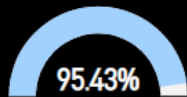
Sep-22

Oct-22

Nov-22

Dec-22

Attendance %



1.62%

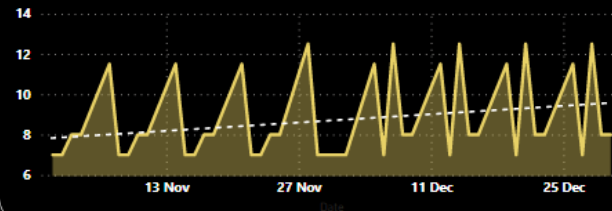
Sick Leave %

11.1%

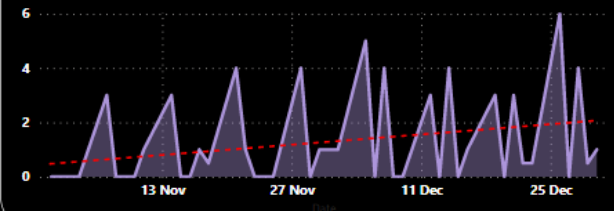
WFH %

Name	01 November 2022	02 November 2022	03 November 2022	04 November 2022
Aditya Walls	P	P	P	P
Adriel Pace	P	WFH	WFH	P
Adyson Moyer	P	P	P	P
Alexander Davenport	WFH	WFH	WFH	WFH
Alyson Huber	P	P	P	P
Ana Little	P	P	P	P
April Ayers	P	P	P	P
Athena Rios	P	P	P	P
Ayanna Atkins	HLWP	HLWP	HLWP	HLWP
Bo Cordova	P	P	P	P
Boston Morse	P	P	P	P
Briley Orr	P	P	P	P
Cason David	P	P	P	P
Charity Singleton	P	P	P	P
Chris Frye	P	P	P	P
Cristofer Bernard	P	P	P	P
Dallas Weeks	P	P	P	P
Demarcus Gordon	P	P	P	P
Dominique Benjamin	P	P	P	P
Ella Roth	P	P	P	P
Emma Freeman	P	P	P	P
Esperanza Irwin	P	P	P	P
Faith Hamilton	WFH	P	P	WFH
Grace Stone	P	P	P	P
Gustavo Ritter	WFH	WFH	WFH	WFH
Hailee Fitzpatrick	PL	PL	PL	PL
Hillary Kirk	WFH	WFH	WFH	WFH
Iris Woodard	P	P	P	P
Isiah Small	P	P	P	P

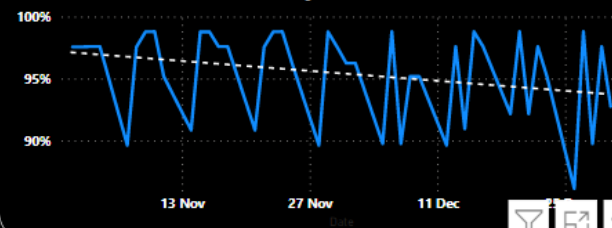
WFH by Date and Month



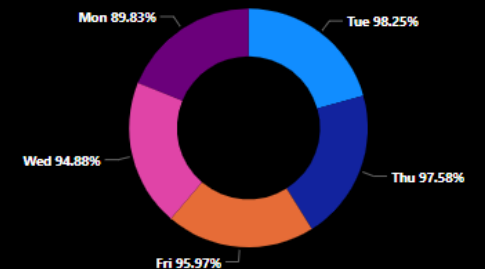
Sick Leave by Date and Month



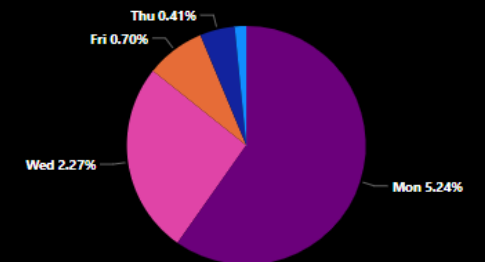
Attendance by Date and Month



Attendance % by Day of week



Sick Leave % by Day of week



month name	Nov-22			Dec-22		
Name	Attendance %	WFH %	Sick Leave %	Attendance %	WFH %	Sick Leave %
Aditya Walls	100.00%	0.0%	0.00%	100.00%	0.0%	0.00%
Adriel Pace	100.00%	59.1%	0.00%	100.00%	59.1%	0.00%
Adyson Moyer	100.00%	0.0%	0.00%	100.00%	0.0%	0.00%
Alexander Davenport	100.00%	100.0%	0.00%	100.00%	100.0%	0.00%
Alyson Huber	100.00%	0.0%	0.00%	100.00%	0.0%	0.00%
Ana Little	95.45%	0.0%	0.00%	95.45%	0.0%	4.76%
April Ayers	100.00%	0.0%	0.00%	100.00%	0.0%	0.00%
Athena Rios	100.00%	18.2%	0.00%	100.00%	36.4%	0.00%
Ayanna Atkins	100.00%	0.0%	0.00%	100.00%	0.0%	0.00%
Bo Cordova	100.00%	18.2%	0.00%	100.00%	36.4%	0.00%
Boston Morse	100.00%	0.0%	0.00%	100.00%	0.0%	0.00%
Briley Orr	100.00%	0.0%	0.00%	100.00%	0.0%	0.00%
Cason David	100.00%	0.0%	0.00%	100.00%	0.0%	0.00%
Charity Singleton	100.00%	0.0%	0.00%	100.00%	0.0%	0.00%
Chris Frye	100.00%	0.0%	0.00%	100.00%	0.0%	0.00%
Cristofer Bernard	95.45%	0.0%	0.00%	95.45%	0.0%	4.76%
Total	94.39%	10.4%	1.06%	94.39%	11.8%	2.18%