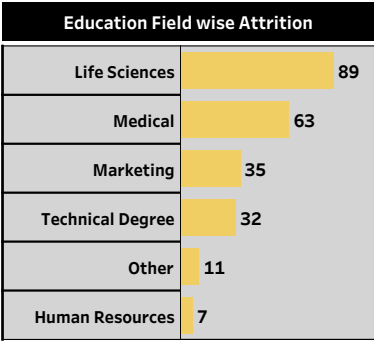
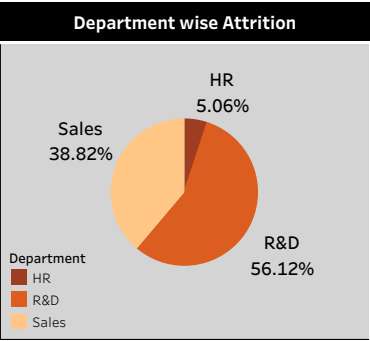
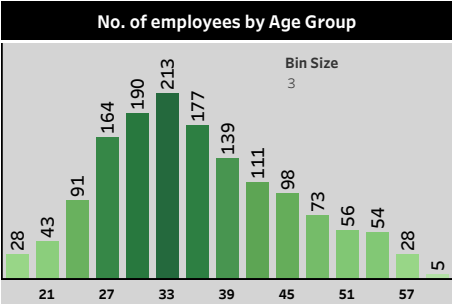
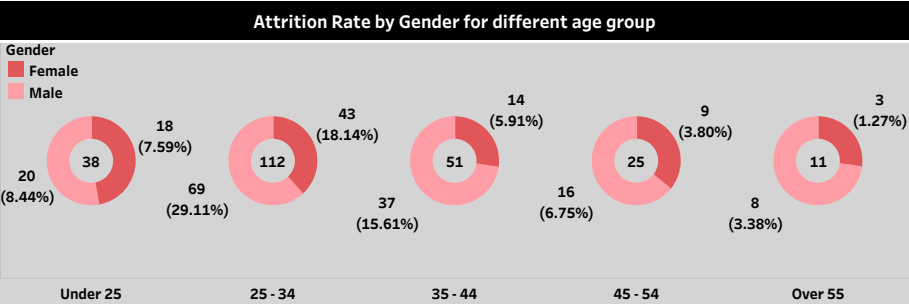
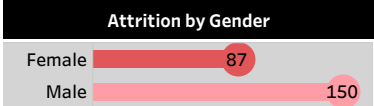


HR ANALYTICS DASHBOARD

Education
All

Employee Count	Attrition Count	Attrition Rate	Active Employees	Avg. Age
1,470	237	16.12%	1,233	37



Job Role	Job Satisfaction				Grand To..
	1	2	3	4	
Healthcare Represe..	26	19	43	43	131
Human Resources	10	16	13	13	52
Laboratory Technici..	56	48	75	80	259
Manager	21	21	27	33	102
Manufacturing Direc..	26	32	49	38	145
Research Director	15	16	27	22	80
Research Scientist	54	53	90	95	292
Sales Executive	69	54	91	112	326
Sales Representative	12	21	27	23	83
Grand Total	289	280	442	459	1,470