

Dr.Zakir Husain College
UG Department of Physics
Charting the Course of Innovation: A Startup Analysis

Submitted by,

Name of the student	Uni Reg No	Nm Id	Smartinternz ID
R.SNEKA	0620122019	asalu6620122019	NM2023TMID24629
A.SUMAIYA BEGUM	0620122020	asalu6620122020	NM2023TMID24629
P.SARATHA DEVI	0620122017	asalu6620122017	NM2023TMID24629
J.SEENIMEHARAJ	0620122018	asalu6620122018	NM2023TMID24629

Faculty Incharge:

MR.P.KALEEL AHAMED,
ASSISTANT PROFESSOR,
DEPARTMENT OF PHYSICS,
DR. ZAHIR HUSAIN COLLEGE, ILAYANGUDI.

Project Report Template

1. Introduction

1.1 Overview

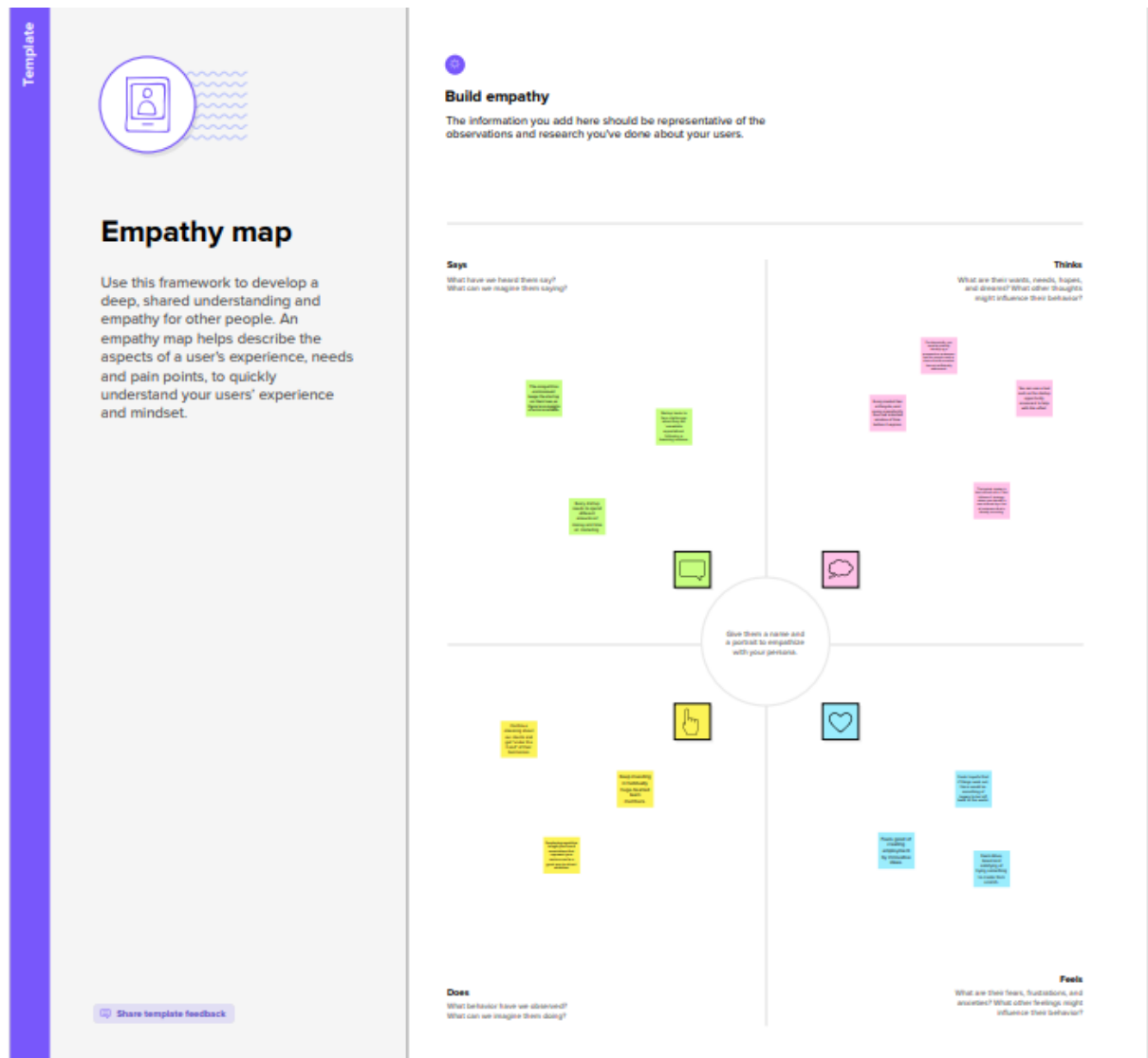
Starting a new company can be an exciting and rewarding experience, but it also requires careful planning and analysis to ensure that the business is viable and successful. There are several key areas that you should focus on when conducting a startup company analysis. Conducting a thorough analysis of these areas can help you identify potential challenges and opportunities, and develop strategies to address them. It is also important to regularly review and update your analysis as the business progresses, in order to adapt to changing market conditions.

1.2 Purpose


Startup investors pride themselves on being good judges of potential. Betting on being good judges of potential. Betting what founders can become and build. Hoping that their investment will unlock some of that future growth. It lends itself to a constructive discussion around the current team setup and future hiring needs, which in itself might give interesting new insights into how founders think about their company and their people. The Startup Analysis canvas provides a framework to create the value proposition and financial strategy. For startups, market analysis is essential because it allows them to decide the type of marketing strategy that will reach and resonate with the most people in their target demographic.

2.Problem Definition & Design Thinking

2.1Empathy Map



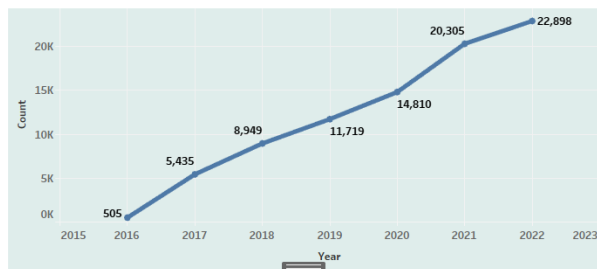
2.2 Ideation & Brainstroming Map



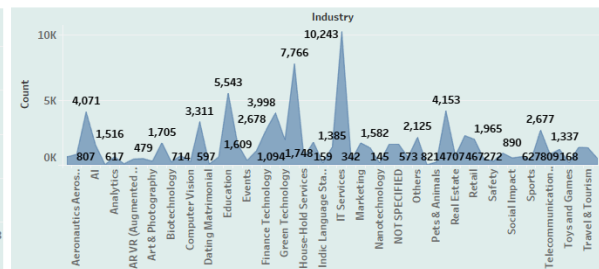
3.RESULT

Dashboard I

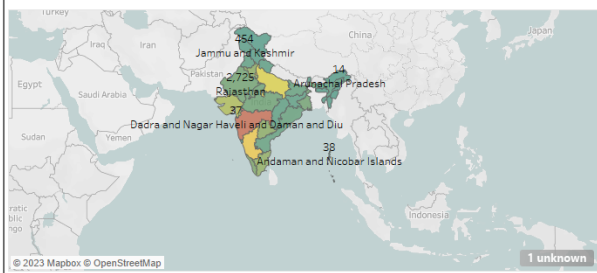
No of startups by year



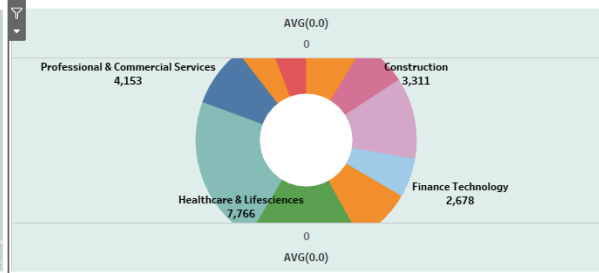
No of Startups by industry wise



No of startups by state



Top 10 Industry by no of Startups



STORY 1

Story 1

<

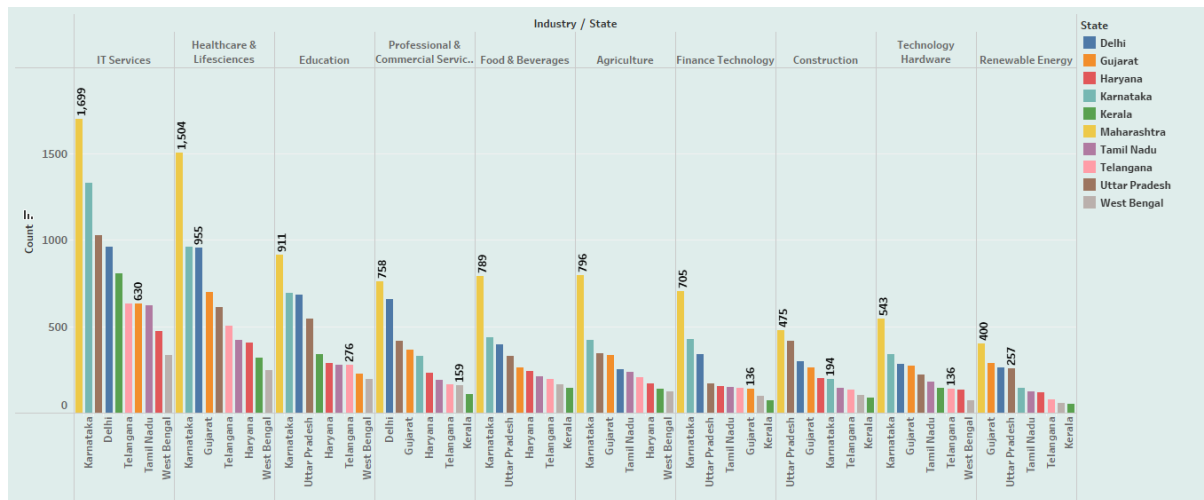
There is a gradual increase in the no of startups in India

In most of the Industries year by year no of startuo

Maharashtra has the more no of startups from the top 10

>





4.ADVANTAGES & DISADVANTAGES

ADVANTAGE :

To achieve competitive advantages, business owners must get to know about what, when, where and how successfully enter a new market. The process of gathering, collecting, analysing data and preparing information in advisory reports for improving strategic decision-making processes.

DISADVANTAGE:

Even with all the benefits, the startup in India is not that easy as compared to other parts of the world. Even these regulations and tax benefits are insufficient to encourage people for startups. According to business owners, reasons for failure include money running out, being in the wrong market, a lack of research, bad partnerships, ineffective marketing, and not being an expert in the industry. Ways to avoid failing include setting goals, accurate research, loving the work, and not quitting.

5.APPLICATIONS

The primary aim is to answer market demand by creating new and innovative products or services. While most small businesses might intend to stay small, a startup focuses on fast growth in a designated market. Usually, such companies start as an idea and gradually grow into a viable product, service or platform.

6.CONCLUSION

Conclusion. In present times startups in India are witnessing a golden chapter in the history of Indian entrepreneurship. However, still the Indian government has a crucial role to play in positioning India as the tech garage of the world.

7.FUTURE SCOPE

Since start-ups are centers of novel innovations, they generate jobs, which implies more career opportunities. More employment leads to a stronger economy, and a healthier economy has a direct bearing on the growth of cities where startups locate. The number of startups rose from 471 in 2016 to 72,993 in 2022 and created more than 7,00,000 jobs by March 2022.

8.APPENDIX

A.SOURCE CODE <!DOCTYPE html>

```
<html lang="en">
  <head>
    <meta charset="utf-8" />
    <title>StartUp</title>

    <!-- mobile responsive meta -->
    <meta name="viewport" content="width=device-width, initial-scale=1" />
    <meta
      name="viewport"
      content="width=device-width, initial-scale=1, maximum-scale=1"
    />

    <!-- theme meta -->
    <meta name="theme-name" content="dtox" />

    <!-- ** Plugins Needed for the Project ** -->
    <!-- Bootstrap -->
    <link rel="stylesheet" href="plugins/bootstrap/bootstrap.min.css" />
    <!-- themefy-icon -->
    <link rel="stylesheet" href="plugins/themify-icons/themify-icons.css" />
    <!-- slick slider -->
    <link rel="stylesheet" href="plugins/slick/slick.css" />
    <!-- venobox popup -->
    <link rel="stylesheet" href="plugins/Venobox/venobox.css" />
    <!-- aos -->
    <link rel="stylesheet" href="plugins/aos/aos.css" />

    <!-- Main Stylesheet -->
    <link href="css/style.css" rel="stylesheet" />

    <!--Favicon-->
    <link rel="shortcut icon" href="images/favicon.ico" type="image/x-icon" />
    <link rel="icon" href="images/favicon.ico" type="image/x-icon" />
  </head>

  <body>
    <!-- navigation -->
    <section class="fixed-top navigation">
```

```

<div class="container">
  <nav class="navbar navbar-expand-lg navbar-light">
    <a class="navbar-brand" href="index.html"
      ></a>
    <button
      class="navbar-toggler border-0"
      type="button"
      data-toggle="collapse"
      data-target="#navbar"
      aria-controls="navbar"
      aria-expanded="false"
      aria-label="Toggle navigation"
    >
      <span class="navbar-toggler-icon"></span>
    </button>
    <!-- navbar -->
    <div class="collapse navbar-collapse text-center" id="navbar">
      <ul class="navbar-nav ml-auto">
        <li class="nav-item">
          <a class="nav-link" href="index.html">Home</a>
        </li>
        <li class="nav-item">
          <a class="nav-link" href="about.html">About</a>
        </li>
        <!-- <li class="nav-item">
          <a class="nav-link page-scroll" href="#feature">Feature</a>
        </li> -->
        <li class="nav-item">
          <a class="nav-link" href="dashboard.html">Dashboard</a>
        </li>
        <li class="nav-item">
          <a class="nav-link page-scroll" href="story.html">Story</a>
        </li>
        <li class="nav-item">
          <a class="nav-link" href="contact.html">Contact</a>
        </li>
      </ul>
      <!-- <a href="#" class="btn btn-primary ml-lg-3 primary-shadow"
        >Try Free</a>
      > -->
    </div>
  </nav>
</div>
</section>
<!-- /navigation -->

<!-- hero area -->

```



```

<section
  class="hero-section hero"
  data-background=""
  style="background-image: url(images/hero-area/banner-bg.png)"
>
  <div class="container">
    <div class="row">
      <div class="col-lg-12 text-center zindex-1">
        <h1 class="mb-3">
          Indian StartUp <br>
          Analysis and Visualization
        </h1>
        <p class="mb-4">
          We have anyalized and about the startups that are especially in
India and approved by Indian Govt.
        </p>
        <a href="about.html" class="btn btn-secondary btn-lg">explore
us</a>

        <!-- banner image -->
        <!--  -->
      </div>
    </div>
  </div>
  <!-- background shapes -->
  <div id="scene">
    
    
    
    
  </div>

```

```

    />
    
    
    
    
    
  </div>
</section>
<!-- /hero-area -->

<!-- feature -->
<section class="section feature mb-0" id="feature">
  <div class="container">
    <div class="row">
      <div class="col-lg-12 text-center">
        <h2 class="section-title">Awesome Features</h2>
        <p class="mb-100">

      </p>
      </div>
      <!-- feature item -->
      <div class="col-md-6 mb-80">
        <div class="d-flex feature-item">
          <div>
            <i class="ti-ruler-pencil feature-icon mr-4"></i>
          </div>
          <div>
            <h4>Awesome Design</h4>

```

```
<p>
    The Graphs aND Charts used in here for Visualization will be
more understanding at a quick glance.
```

```
</p>
</div>
</div>
</div>
<!-- feature item -->
<div class="col-md-6 mb-80">
    <div class="d-flex feature-item">
        <div>
            <i class="ti-layout-cta-left feature-icon mr-4"></i>
        </div>
        <div>
            <h4>Easy Customize</h4>
            <p>
```

The Dashboard that is created in the responsive and dynamic dashboard that you can use to analyze and understand more.

```
</p>
        </div>
    </div>
</div>
<!-- feature item -->
<div class="col-md-6 mb-80">
    <div class="d-flex feature-item">
        <div>
            <i class="ti-split-v-alt feature-icon mr-4"></i>
        </div>
        <div>
            <h4>Saving Time</h4>
            <p>
```

To start you startup, now need to keep hours of your time to just understand what the stage of all startups here you can understand quickly by just looking the Visualization.

```
</p>
        </div>
    </div>
</div>
<!-- feature item -->
<div class="col-md-6 mb-80">
    <div class="d-flex feature-item">
        <div>
            <i class="ti-layers-alt feature-icon mr-4"></i>
        </div>
        <div>
            <h4>Story</h4>
            <p>
```

The Narration of data based the Visualization and analysis is super engaging.

```
        </p>
      </div>
    </div>
  </div>
</div>


</section>
<!-- /feature -->

<!-- newsletter -->
<section class="newsletter">
  <div class="container">
    <div class="row">
      <div class="col-lg-12 text-center">
        <h2>Subscribe to our newsletter</h2>
        <p class="mb-5">Receive updates, news and deals</p>
      </div>
      <div class="col-lg-8 col-sm-10 col-12 mx-auto">
        <form action="#">
          <div class="input-wrapper position-relative">
            <input
              type="email"
              class="newsletter-form"
              id="newsletter"
              placeholder="Enter your email"
            />
            <button type="submit" value="send" class="btn newsletter-btn">
              subscribe
            </button>
          </div>
        </form>
      </div>
    </div>
  </div>
</div>
<!-- background shapes -->

</section>
<!-- /newsletter -->

<!-- footer -->
<footer
    class="footer-section footer"
    style="background-image: url(images/backgrounds/footer-bg.png)"
>
    <div class="container">
        <div class="row">
            <div class="col-lg-4 text-center text-lg-left mb-4 mb-lg-0">
                <!-- logo -->
                <a href="index.html">
                    
                </a>
            </div>
            <!-- footer menu -->
            <nav class="col-lg-8 align-self-center mb-5">
                <ul class="list-inline text-lg-right text-center footer-menu">
                    <li class="list-inline-item active">
                        <a href="index.html">Home</a>
                    </li>
                    <li class="list-inline-item">
                        <a class="page-scroll" href="#feature">Feature</a>
                    </li>
                    <li class="list-inline-item"><a href="about.html">About</a></li>
                    <li class="list-inline-item">
                        <a class="page-scroll" href="#team">Team</a>
                    </li>
                    <li class="list-inline-item">
                        <a class="page-scroll" href="#pricing">Pricing</a>
                    </li>
                    <li class="list-inline-item">
                        <a href="contact.html">Contact</a>
                    </li>
                </ul>
            </nav>
            <!-- footer social icon -->

```

```

    <nav class="col-12">
      <ul class="list-inline text-lg-right text-center social-icon">
        <li class="list-inline-item">
          <a class="facebook" href="#"><i class="ti-facebook"></i></a>
        </li>
        <li class="list-inline-item">
          <a class="twitter" href="#"><i class="ti-twitter-alt"></i></a>
        </li>
        <li class="list-inline-item">
          <a class="linkedin" href="#"><i class="ti-linkedin"></i></a>
        </li>
        <li class="list-inline-item">
          <a class="black" href="#"><i class="ti-github"></i></a>
        </li>
      </ul>
    </nav>
  </div>
</div>
</footer>
<!-- /footer -->

<!-- jQuery -->
<script src="plugins/jquery/jquery.min.js"></script>
<!-- Bootstrap JS -->
<script src="plugins/bootstrap/bootstrap.min.js"></script>
<!-- slick slider -->
<script src="plugins/slick/slick.min.js"></script>
<!-- venobox -->
<script src="plugins/Venobox/venobox.min.js"></script>
<!-- aos -->
<script src="plugins/aos/aos.js"></script>
<!-- Main Script -->
<script src="js/script.js"></script>
</body>
</html>

```

<https://drive.google.com/file/d/1fjKH-i8aR18xLwXpzB6Bvydhr4ldglDX/view?usp=drivesdk>