

Blink it

India's Last Minute App

Outlet Location Type

All

Outlet Size

All

Item Type

All

\$1.2M

TOTAL SALES

141

AVG. SALES

8523

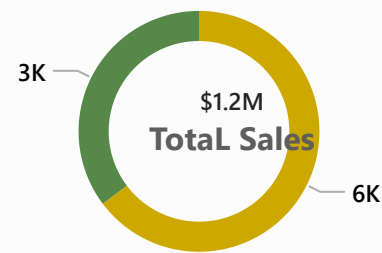
NO. OF ITEMS

3.92

AVG. RATINGS

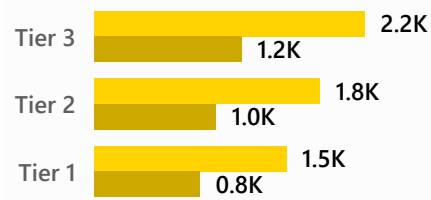
FAT CONTENT

Low Fat Regular



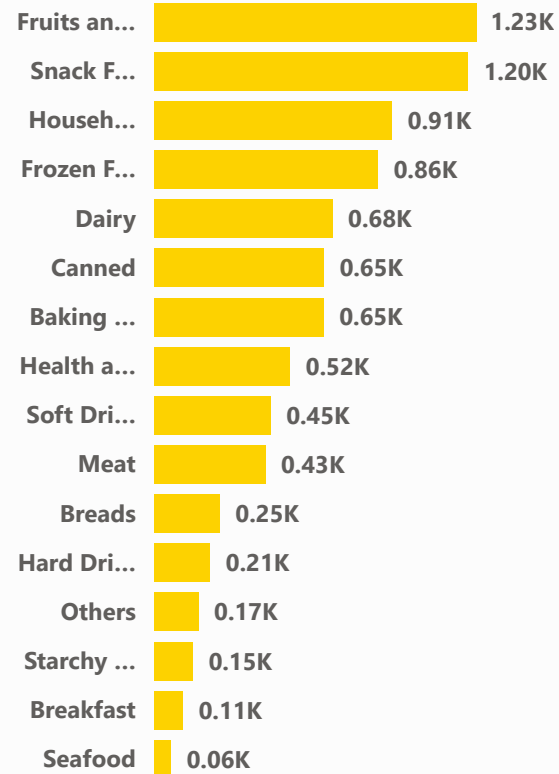
FAT BY OUTLET

Low Fat Regular

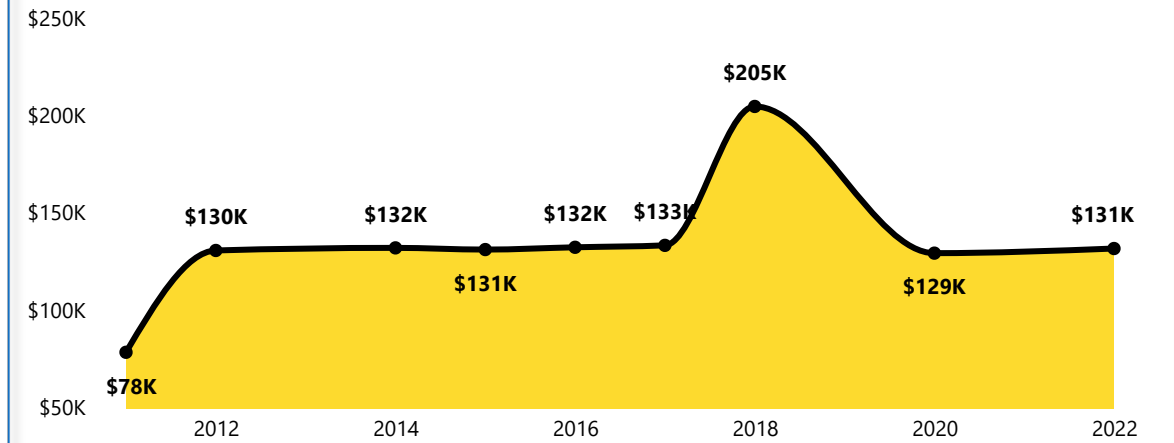


NO. OF ITEMS

ITEM TYPE

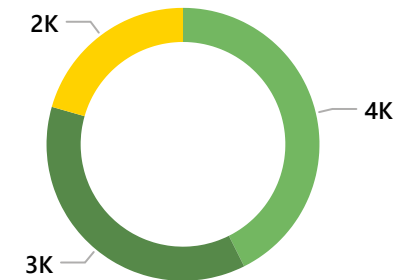


OUTLET ESTABLISHMENT

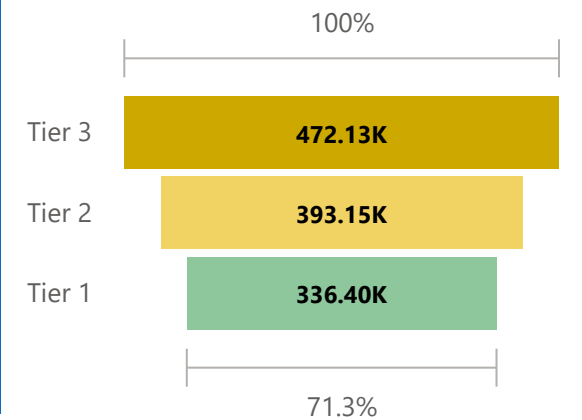


OUTLET SIZE

Medium Small High



OUTLET LOCATION



Outlet type

Outlet Type	TOTAL SALES	NO. OF ITEMS	AVG. SALES	AVG. RATINGS	Items Visibility
Grocery Store	\$151.9K	1083	140.29	3.93	113.57
Supermarket Type1	\$787.5K	5577	141.21	3.92	338.65
Supermarket Type2	\$131.5K	928	141.68	3.93	56.62
Supermarket Type3	\$130.7K	935	139.80	3.91	54.80