

Cucumber Report

Dec 21, 2022, 5:16:33 PM

Start : Dec 21, 5:16:07.214 PM

End : Dec 21, 5:16:32.391 PM

Duration : 25.177 s

Features

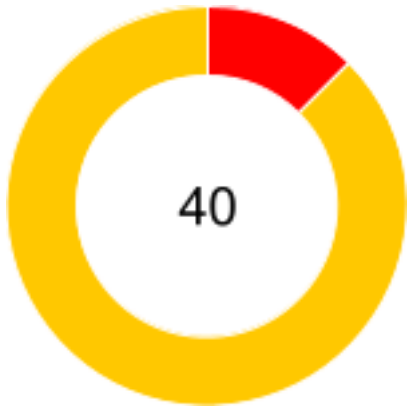
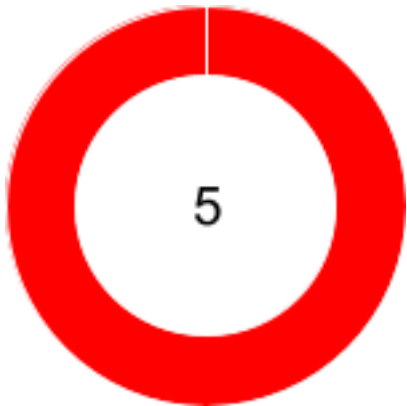
Scenarios

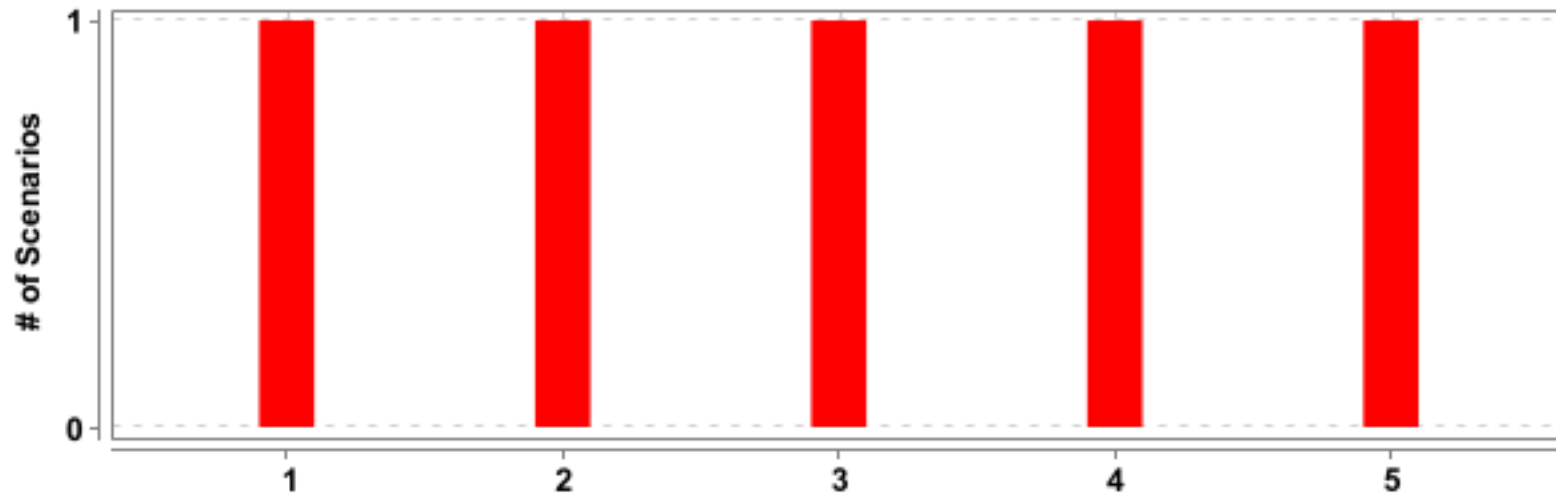
Steps

PASSED - 0
FAILED - 5
SKIPPED - 0

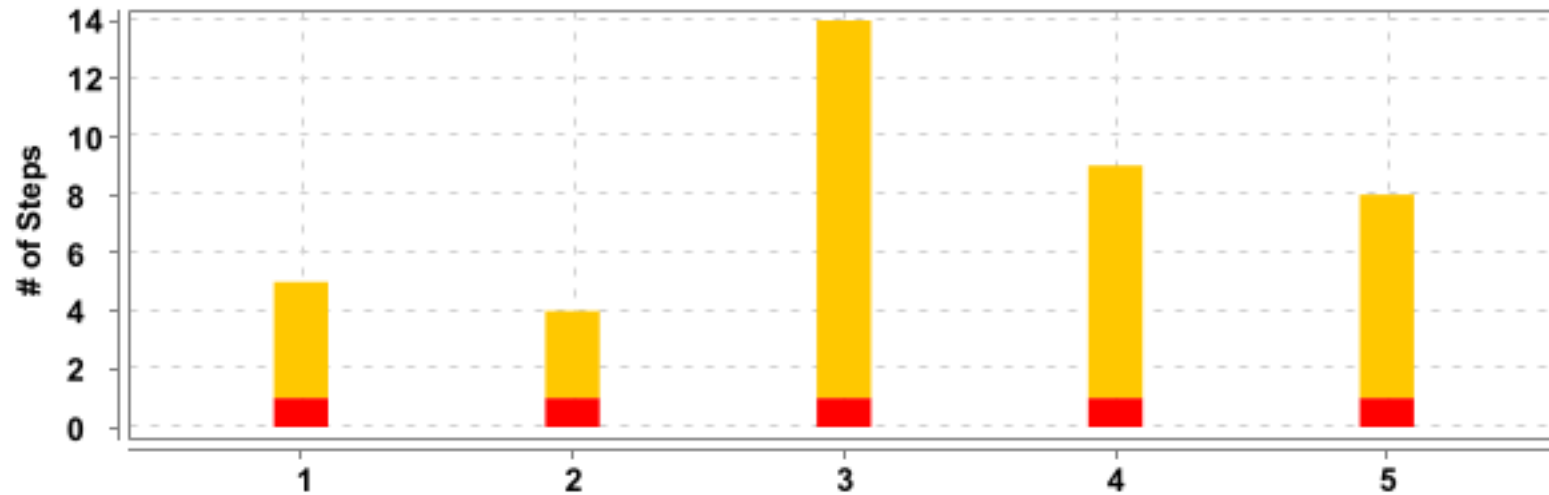
PASSED - 0
FAILED - 5
SKIPPED - 0

PASSED - 0
FAILED - 5
SKIPPED - 35







#	Feature Name	<i>T</i>	<i>P</i>	<i>F</i>	<i>S</i>	Duration
1	<u>Portal HomePage Feature</u>	1	0	1	0	4.472 s
2	<u>Portal Login Feature</u>	1	0	1	0	3.834 s
3	<u>MerchantManagement Boarding feature</u>	1	0	1	0	3.924 s
4	<u>SUBISO Boarding Feature</u>	1	0	1	0	6.223 s
5	<u>ISO Boarding Feature</u>	1	0	1	0	6.593 s

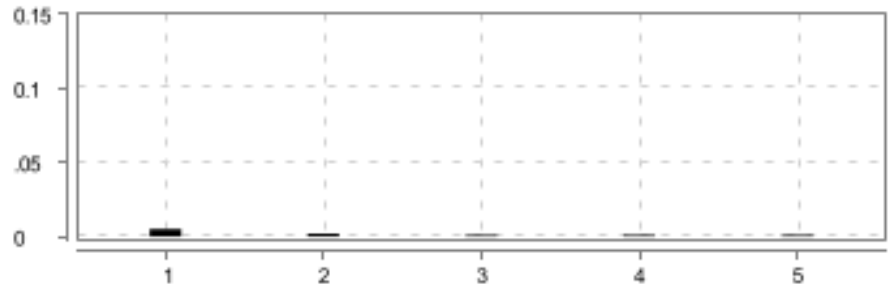
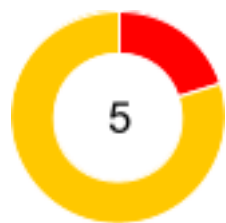


#	Feature Name	Scenario Name	T	P	F	S	Duration
1	<u>Portal HomePage Feature</u>	<u>user logged in to Home page</u>	5	0	1	4	4.468 s
2	<u>Portal Login Feature</u>	<u>Login withcorrect credentials</u>	4	0	1	3	3.834 s
3	<u>MerchantManagement Boarding feature</u>	<u>MerchantManagementPage scenario with different set of data</u>	14	0	1	13	3.922 s
4	<u>SUBISO Boarding Feature</u>	<u>Subisopage scenario with different set of data</u>	9	0	1	8	6.223 s
5	<u>ISO Boarding Feature</u>	<u>UseraddPage scenario with different set of data</u>	8	0	1	7	6.592 s

(F)- Portal HomePage Feature



FAILED	DURATION - 4.472 s	Scenarios		Steps	
/ 5:16:07.214 PM // 5:16:11.686 PM /		Total - 1		Total - 5	
		Pass - 0		Pass - 0	
		Fail - 1		Fail - 1	
		Skip - 0		Skip - 4	

(S)- user logged in to Home page

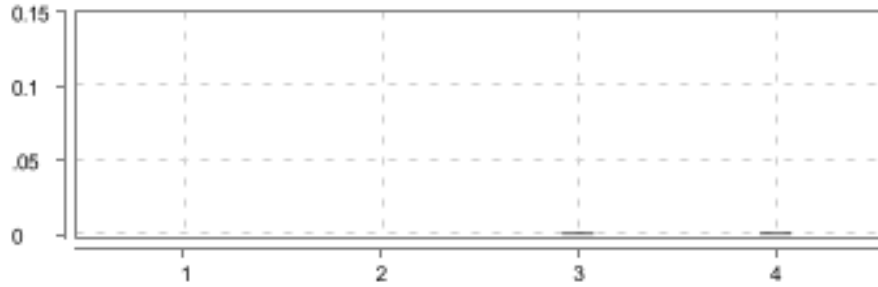

<div>FAILED</div> <div>DURATION - 4.468 s</div>			Steps	<div>Total - 5</div> <div>Pass - 0</div> <div>Fail - 1</div> <div>Skip - 4</div>	
/ 5:16:07.218 PM // 5:16:11.686 PM /					
Portal HomePage Feature					

#	Step / Hook Details	Status	Duration	
1	Given user has already logged in to application	FAILED	0.005 s	
	username			password
	sarojini+adminv1100@valorpaytech.com			Demo@123
	Step undefined			
2	When user is on Home Page	SKIPPED	0.002 s	
3	When user click user button	SKIPPED	0.001 s	
4	When user cli user button	SKIPPED	0.001 s	
5	When user clicks user button	SKIPPED	0.001 s	

(F)- Portal Login Feature


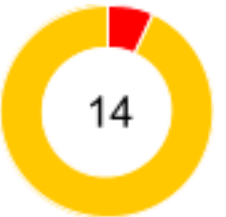
FAILED	DURATION - 3.834 s	Scenarios		Steps	
/ 5:16:11.718 PM // 5:16:15.552 PM /		Total - 1		Total - 4	
		Pass - 0		Pass - 0	
		Fail - 1		Fail - 1	
		Skip - 0		Skip - 3	

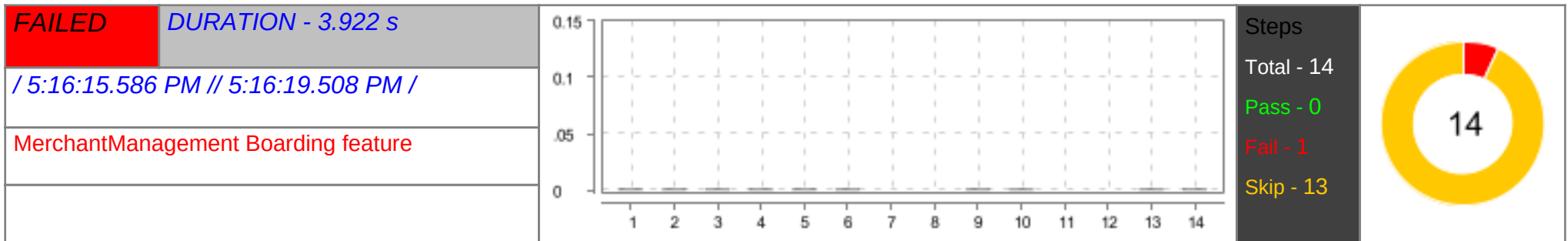
(S)- Login with correct credentials

<div>FAILED</div> <div>DURATION - 3.834 s</div>			Steps	
/ 5:16:11.718 PM // 5:16:15.552 PM /			Total - 4	
Portal Login Feature			Pass - 0	
			Fail - 1	
			Skip - 3	

#	Step / Hook Details	Status	Duration
1	Given user is on loginpage	FAILED	0.000 s
	Step undefined		
2	When user enters username "sarojini+adminvl100@valorpaytech.com"	SKIPPED	0.000 s
3	And user enters password "Demo@123"	SKIPPED	0.001 s
4	And user clicks on Login button	SKIPPED	0.001 s


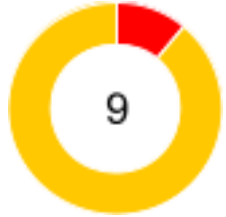
(F)- MerchantManagement Boarding feature

FAILED	DURATION - 3.924 s	Scenarios		Steps	
/ 5:16:15.584 PM // 5:16:19.508 PM /		Total - 1		Total - 14	
		Pass - 0		Pass - 0	
		Fail - 1		Fail - 1	
		Skip - 0		Skip - 13	

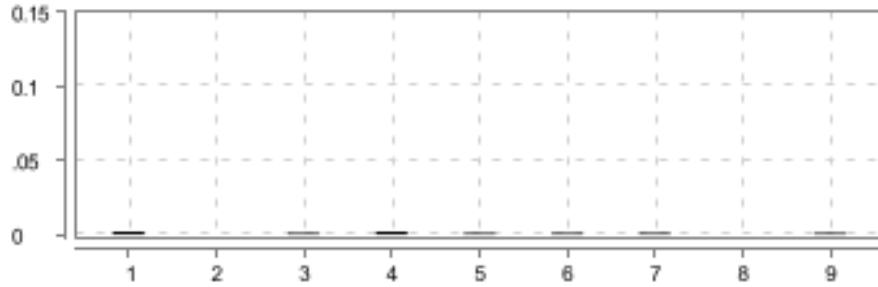
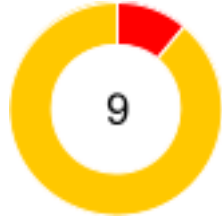
(S)- MerchantManagementPage scenario with different set of data

#	Step / Hook Details		Status	Duration
1	Given FullBoard is on MerchantManagementPage		FAILED	0.001 s
	username	password		
	sarojini+isovl100@valorpaytech.com	Demo@123		
	Step undefined			
2	When User clicks add button for merchant		SKIPPED	0.001 s
3	When user click full board button		SKIPPED	0.001 s
4	When User fill the contact form from given sheetname "Contacts" and rownumber 0		SKIPPED	0.001 s
5	When User click Timezone button		SKIPPED	0.001 s
6	And User click the contact next button		SKIPPED	0.001 s
7	When User click Timezone2 button		SKIPPED	0.000 s
8	When User click MCC CODE button		SKIPPED	0.000 s
9	When User add store button		SKIPPED	0.001 s
10	And user click the store detail next button		SKIPPED	0.001 s
11	When user select the device from the list		SKIPPED	0.000 s
12	When user select the processor		SKIPPED	0.000 s
13	When add debitshare		SKIPPED	0.001 s
14	When user fil the cash discount values from the sheetname "Contacts" and rownumber 0		SKIPPED	0.001 s

(F)- SUBISO Boarding Feature



FAILED	DURATION - 6.223 s	Scenarios		Steps	
/ 5:16:19.551 PM // 5:16:25.774 PM /		Total - 1		Total - 9	
		Pass - 0		Pass - 0	
		Fail - 1		Fail - 1	
		Skip - 0		Skip - 8	

(S)- Subisopage scenario with different set of data

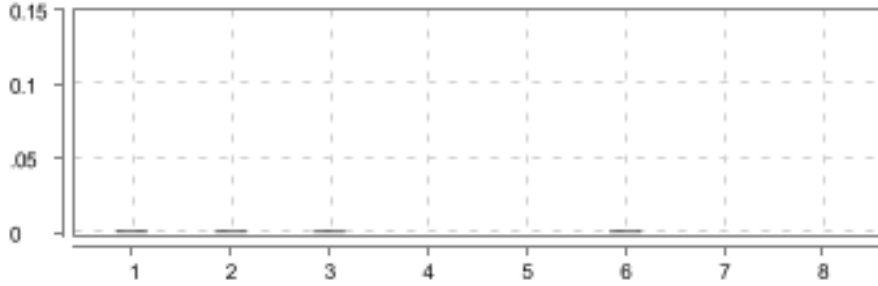

<div>FAILED</div> <div>DURATION - 6.223 s</div>	<div></div>	<div>Steps</div> <div>Total - 9</div> <div>Pass - 0</div> <div>Fail - 1</div> <div>Skip - 8</div>	<div></div>
<div>/ 5:16:19.551 PM // 5:16:25.774 PM /</div>			
<div>SUBISO Boarding Feature</div>			

#	Step / Hook Details		Status	Duration
1	Given User is on UserManagementPage		FAILED	0.002 s
	username	password		
	sarojini+isovl100@valorpaytech.com	Demo@123		
	Step undefined			
2	When User click the add button		SKIPPED	0.000 s
3	When user click Add subiso customer button		SKIPPED	0.001 s
4	When User fill the forms from given sheetname "Subiso" and rownumber 0		SKIPPED	0.002 s
5	And User Click the contact next button		SKIPPED	0.001 s
6	And User select the process info module		SKIPPED	0.001 s
7	And User Click the processor info next button		SKIPPED	0.001 s
8	And user select all the subiso modules		SKIPPED	0.000 s
9	Then user click submit button		SKIPPED	0.001 s

(F)- ISO Boarding Feature

FAILED	DURATION - 6.593 s	Scenarios		Steps	
/ 5:16:25.798 PM // 5:16:32.391 PM /		Total - 1	1	Total - 8	8
		Pass - 0		Pass - 0	
		Fail - 1		Fail - 1	
		Skip - 0		Skip - 7	

(S)- UseraddPage scenario with different set of data

FAILED	DURATION - 6.592 s		Steps	
/ 5:16:25.799 PM // 5:16:32.391 PM /			Total - 8	
ISO Boarding Feature			Pass - 0	
			Fail - 1	
			Skip - 7	

#	Step / Hook Details		Status	Duration
1	Given User is on UserManagement Page		FAILED	0.001 s
	username	password		
	sarojini+adminvl100@valorpaytech.com	Demo@123		
	Step undefined			
2	When User click add button		SKIPPED	0.001 s
3	When user click add customer		SKIPPED	0.001 s
4	When User fill the form from given sheetname "User" and rownumber 0		SKIPPED	0.000 s
5	And User Click the next button		SKIPPED	0.000 s
6	When user files the processor details from given sheetname "User" and rownumber 0		SKIPPED	0.001 s
7	And user click the next button		SKIPPED	0.000 s
8	When user select all the modules		SKIPPED	0.000 s