

US Household Products Report

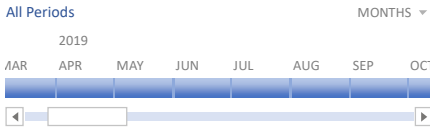
Sales Region

Central East
N Central East
N Central West
Northeast
Northwest
S Central East
S Central West
Southeast
Southwest

Quantity

1	2	3	4
5	6	7	8
9	10	11	12
13	14		

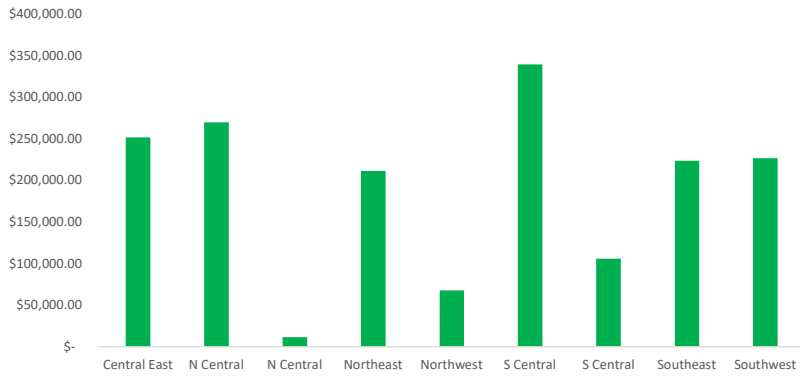
Order Timeline



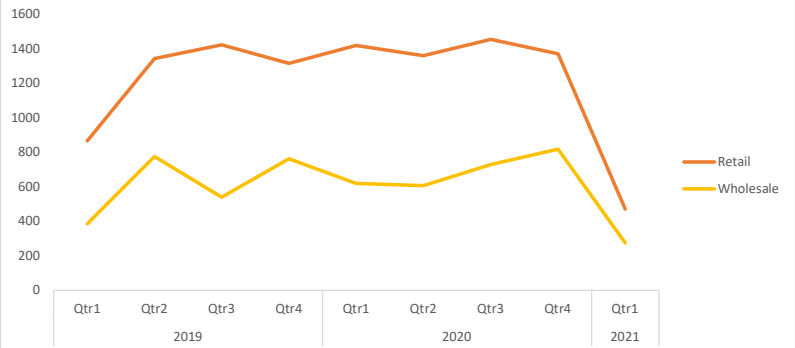
State

Missouri	Montana	Nebraska
Nevada	New Hamp...	New Jersey
New Mexico	New York	North Caro...
North Dako...	Ohio	Oklahoma
Oregon	Pennsylvania	South Caro...
South Dako...	Tennessee	Texas
Utah	Vermont	Virginia
Washington	West Virginia	Wisconsin

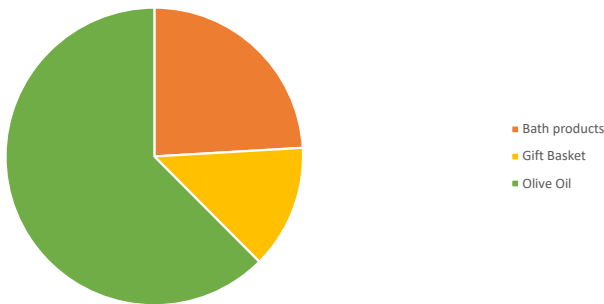
Sales by Region



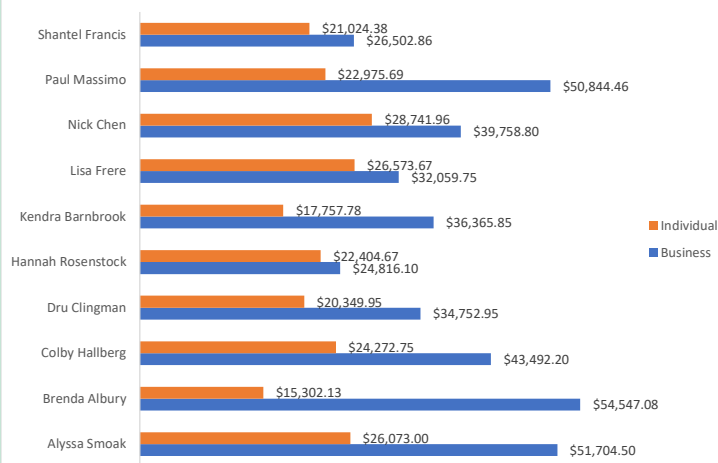
Qunatity Ordered by Month



Total Qunatity by Products



Total Order by Employee (Top 10)



Sales By Region

