




Hostel Games

TANMAY & SARTHAK

*A Maze-based Treasure hunt
for those who think they know
the campus too well.*



Choose the color of your Avatar and press start to begin!!

Game Rules:

Beware of misguided attempts:

- Any wrong attempt would lead to a penalty for that problem, leading to a decrease in achievable score.
- So, make sure you know what you're doing before going for any “intelligent guess”.



After several wrong attempts




The Yulu Dilemma:

- Now you can roam around the campus in your favorite Yulu bike.
- Moreover, getting on a Yulu triples your speed. Sounds cool, right? (Shh...There's a catch)
- Getting on a Yulu reduces the score of the players at a rate of 1 point per second. Small price for bigger goals?
- Since the scores cannot be negative, thus using Yulu when your score is 0 does not do any harm.



Random Gates:

- Each new Player gets spawned to a random gate for entry to IITD.
- You must Identify the gate as soon as possible, else you're doomed to lose!!



Catch me if you can:

- Each problem can be solved by only one player.
- After a problem gets solved, the score table gets updated and the color of the hint changes to the color of the one who solved it first.
- Thus, being fast ain't enough, you need to be faster than your opponents.



Controls:

The Arrow Keys:

- Use the arrow keys up, down, left, and right to move your character in the corresponding direction.
- You might want to move diagonally, for that just press the keys together!!




The Space Bar:

- Use the space bar to spawn/leave a Yulu Bike.
- This can only be done when appropriately near a Yulu stand.



The Tab button:

- Use the tab button to open the hints bar.
- This bar shows the hints unsolved in Black and those solved in the respective colors of the Solver.



The Left Shift:

- Use the Left shift to show the current scorecard of the game.
- You'll be able to know the scores of all the players and devise a strategy accordingly.

Top right corner after pressing left shift key!!



The M button:

- Push the 'm' button to bring out the Global map of the campus.
- This might help you in identifying where you stand with the help of buildings nearby.



The Number Keys:



- When sure of your answer, hit the number key corresponding to the question number to score the points allotted.
- Reread the “sure of your answer” once again...





Thank You!!