

Credit Card Transaction Report



57M

Revenue

8M

Total Interest

45.5M

Trans Amount

667.2K

Trans Count

Card Category	Revenue	Trans Amount	Trans Count
Blue	47188612	37840749	591791
Silver	5659109	4647596	49172
Gold	2533682	2091362	18781
Platinum	1135608	953314	7490
Total	56517011	45533021	667234

Gold

Silver

Blue

Platinum

F

M

Week Start date

All

Low

Med

High

Q4

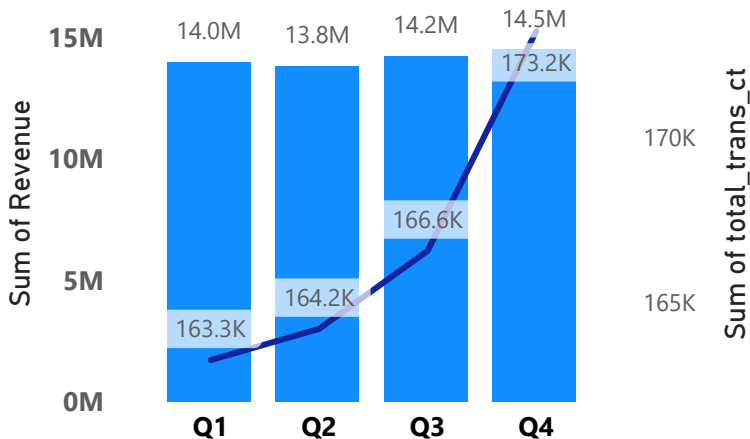
Q3

Q2

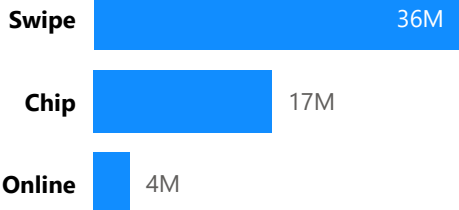
Q1

QTR Revenue and total trans count

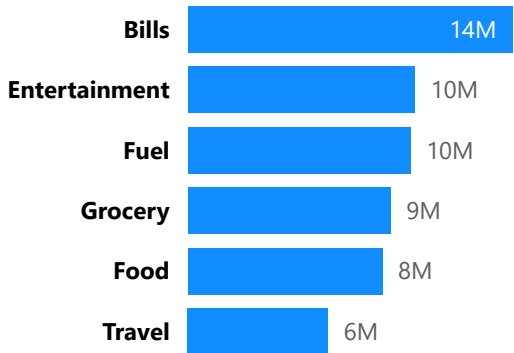
Sum of Revenue Sum of total_trans_ct



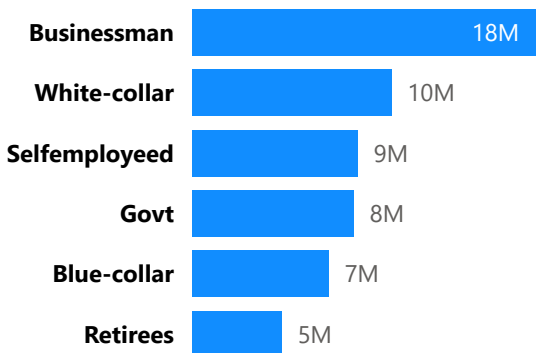
Revenue by Use Chip



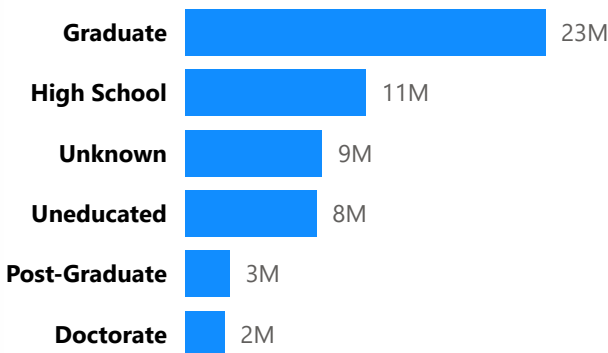
Revenue by Expenditure Type



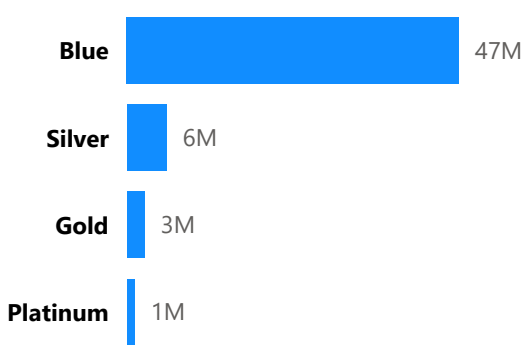
Revenue by Customer Job



Revenue by Education Level



Revenue by Card Category



Credit Card Customer Report

Gold

Silver

Blue

Platinum

Week Start date

All

57M

Revenue

8M

Total Interest

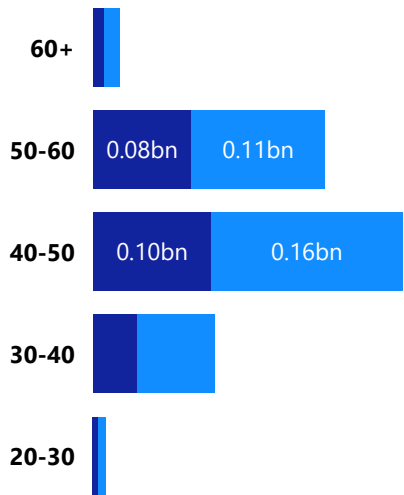
588M

Income

3.19

CSS

Revenue by Age Group



M

31M

F

26M

Swipe

Online

Chip

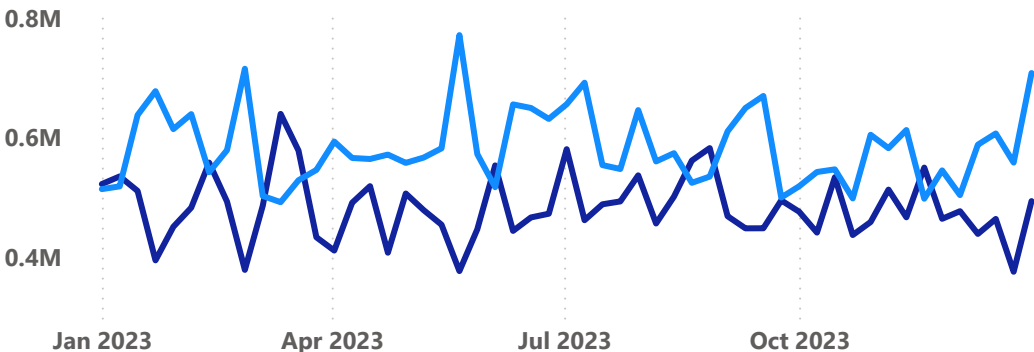
Q4

Q3

Q2

Q1

Revenue by Week

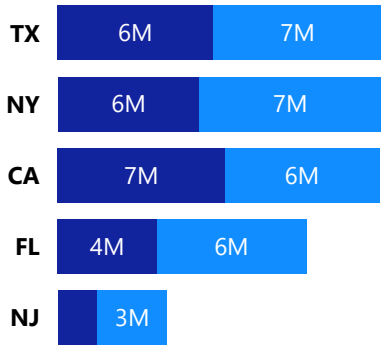


Customer Job Revenue Interest Income

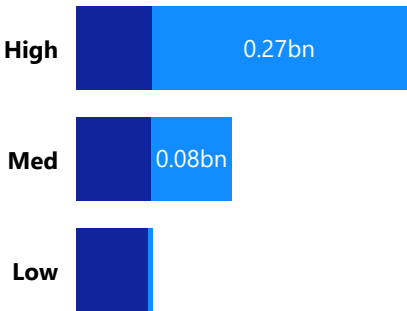
Blue-collar	7040606	967751	73516911
Businessman	17697472	2584604	190350431
Govt	8335534	1182231	90834727
Retirees	4617448	641692	49619308

Total 56517011 7982480 587599783

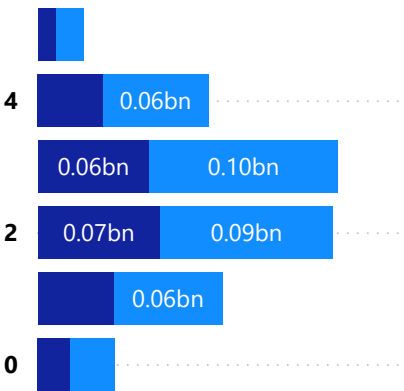
Top 5 States



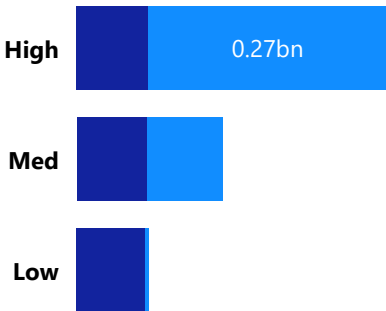
Revenue by Marital Status



Revenue by Dependent



Revenue by Income



Revenue by Education Level

