



121 %

 Results  Messages

	product_id	sales
1	TEC-CO-10004722	40740.00
2	OFF-BI-10003527	18293.00
3	FUR-CH-10002024	14222.00
4	TEC-MA-10001127	13734.00
5	TEC-MA-10002412	13584.00
6	OFF-BI-10001359	12522.00
7	OFF-BI-10001120	12137.00
8	TEC-CO-10001449	11952.00
9	OFF-BI-10004995	11818.00
10	OFF-SU-10002881	11257.00

 Query executed successfully.



Results

Messages


	region	product_id	sales	rn
1	Central	TEC-CO-10004722	12250.00	1
2	Central	TEC-MA-10000822	9180.00	2
3	Central	OFF-BI-10001120	8505.00	3
4	Central	OFF-BI-10004995	5771.00	4
5	Central	OFF-BI-10000545	5477.00	5
6	East	TEC-CO-10004722	20090.00	1
7	East	TEC-MA-10001047	8970.00	2
8	East	FUR-BO-10004834	7351.00	3
9	East	OFF-BI-10001359	5526.00	4
10	East	TEC-CO-10001449	5400.00	5
11	South	TEC-MA-10002412	13584.00	1


Query executed successfully.

	region	product_id	sales	rn
1	Central	TEC-CO-10004722	12250.00	1
2	Central	TEC-MA-10000822	9180.00	2
3	Central	OFF-BI-10001120	8505.00	3
4	Central	OFF-BI-10004995	5771.00	4
5	Central	OFF-BI-10000545	5477.00	5
6	East	TEC-CO-10004722	20090.00	1
7	East	TEC-MA-10001047	8970.00	2
8	East	FUR-BO-10004834	7351.00	3
9	East	OFF-BI-10001359	5526.00	4
10	East	TEC-CO-10001449	5400.00	5
11	South	TEC-MA-10002412	13584.00	1
12	South	TEC-MA-10001127	8834.00	2
13	South	TEC-MA-10004125	6400.00	3
14	South	OFF-BI-10001359	5472.00	4
15	South	OFF-BI-10003527	5334.00	5
16	West	TEC-CO-10004722	8400.00	1
17	West	OFF-SU-10000151	8023.00	2
18	West	FUR-CH-10001215	6040.00	3
19	West	TEC-AC-10003832	5587.00	4
20	West	TEC-MA-10000984	5376.00	5

 Results Messages

	category	order_year_month	sales	rn
1	Furniture	202308	29288.00	1
2	Office Supplies	202302	28535.00	1
3	Technology	202310	34821.00	1

 Results

 Messages

	sub_category	sales_2022	sales_2023	(No column name)
1	Machines	49092.00	76585.00	27493.00