



# HR Analytics Dashboard

Human Resources

Research & Development

Sales

Employee count

1470

Distance from home

9.19

Daily Rate

802.49

Job satisfaction

4

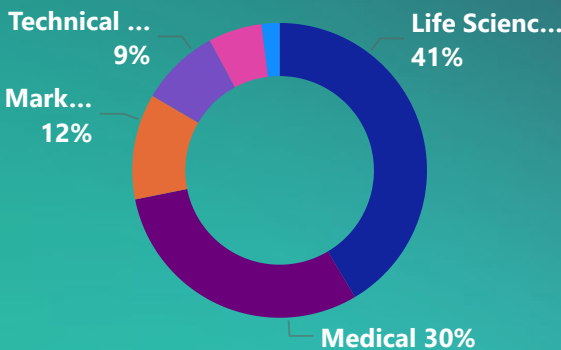
Years at my comp..

7.01

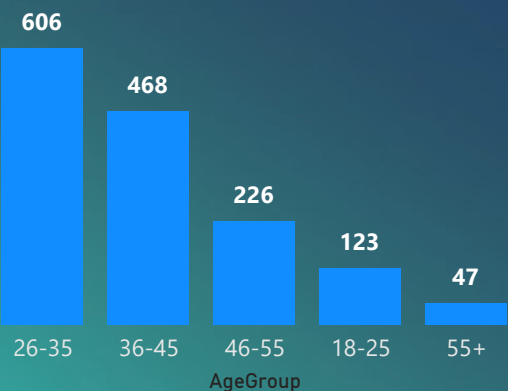
Monthly income

6.50K

Sum of Education by EducationField



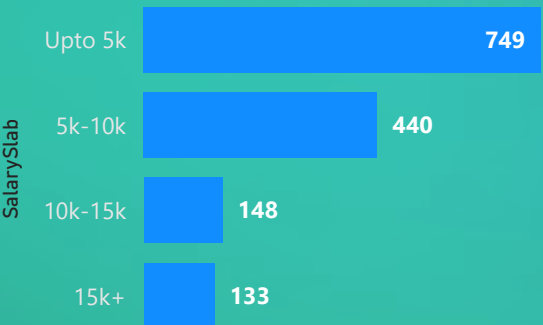
Count of Attrition by Age



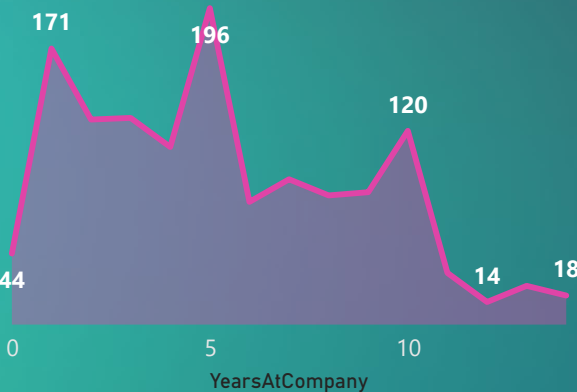
Job satisfaction

JobRole	1	2	3	4	Total
Healthcare Representative	2.38	2.63	2.47	2.47	2.47
Human Resources	1.80	1.44	1.31	1.46	1.48
Laboratory Technician	1.20	1.23	1.29	1.23	1.24
Manager	4.19	4.33	4.44	4.24	4.30
Manufacturing Director	2.31	2.47	2.49	2.47	2.45
Research Director	3.80	4.06	4.04	3.95	3.98
Research Scientist	1.22	1.26	1.17	1.19	1.20
Sales Executive	2.38	2.33	2.31	2.31	2.33
Sales Representative	1.00	1.00	1.15	1.13	1.08
Total	2.06	2.08	2.07	2.05	2.06

Count of Attrition by salary slab



Attrition by years at company



Count of Attrition by job role

