

# HR. ANALYTICS DASHBOARD

Human Resourc...

Research & Dev...

Sales

Employee Count

1413

Attrition

229

Attrition Rate

16.2%

Avg Age

37

Avg Salary

6.5K

Avg Years

7

## Attrition by Age

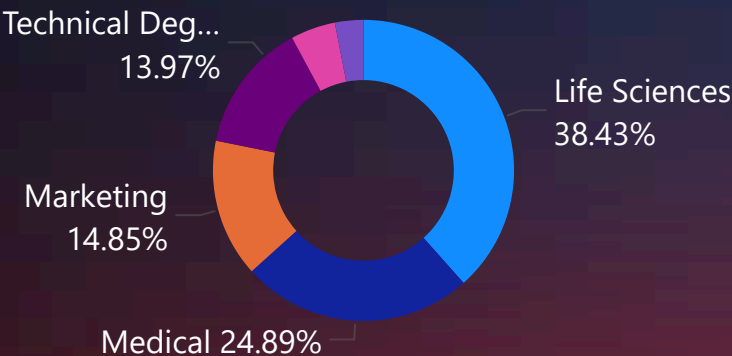
Male

145

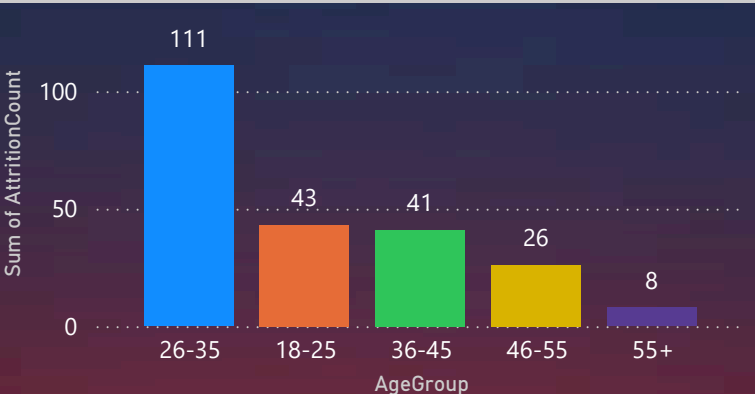
Female

84

## Attrition by Education

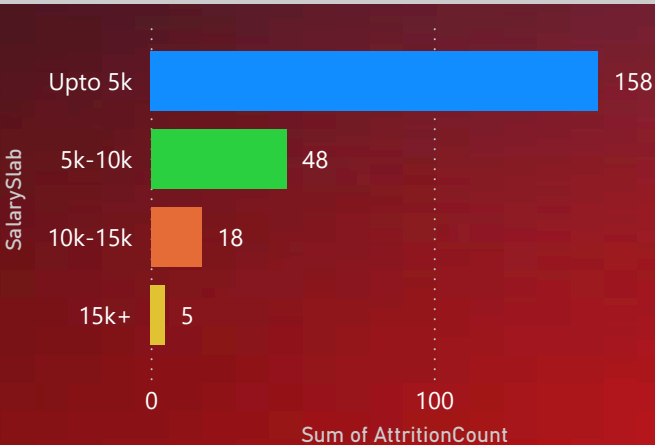


## Attrition by Age

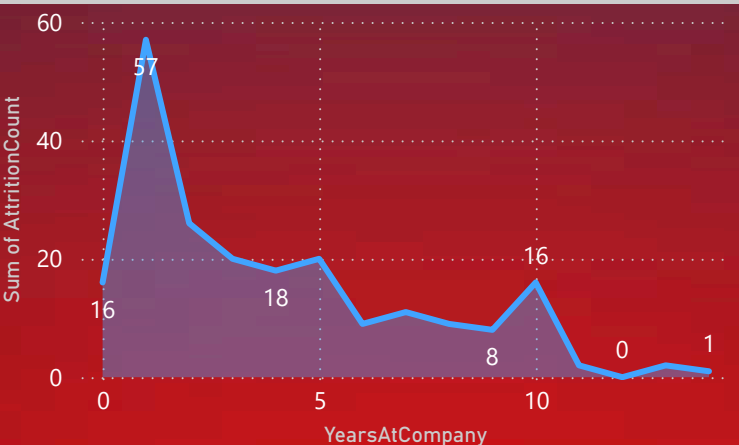


| JobRole                   | 1  | 2  | 3  | 4  | Total |
|---------------------------|----|----|----|----|-------|
| Healthcare Representative | 2  | 2  | 1  | 4  | 9     |
| Human Resources           | 5  | 2  | 3  | 2  | 12    |
| Laboratory Technician     | 18 | 8  | 21 | 13 | 60    |
| Manager                   | 1  | 2  | 1  | 1  | 5     |
| Manufacturing Director    | 2  | 2  | 3  | 2  | 9     |
| Research Director         | 0  | 1  | 1  | 0  | 2     |
| Research Scientist        | 11 | 10 | 14 | 9  | 44    |
| Sales Executive           | 16 | 9  | 18 | 12 | 55    |
| Sales Representative      | 7  | 10 | 9  | 7  | 33    |
| Total                     | 62 | 46 | 71 | 50 | 229   |

## Attrition by Salary



## Attrition by Years



## Attrition by Job Role

