

Blinkit

India's Last Minute

Outlet Location T...

All

Outlet Size

All

Item Type

All

TOTAL SALES

\$1.20M

AVG SALES

\$141

NO OF ITEMS

8523

AVG RATING

3.9

Total sales

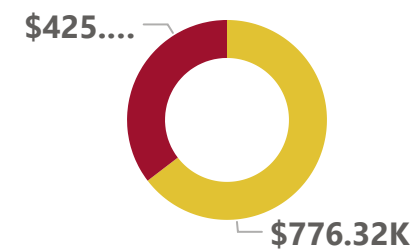
Avg sales

Avg Rating

No of Items

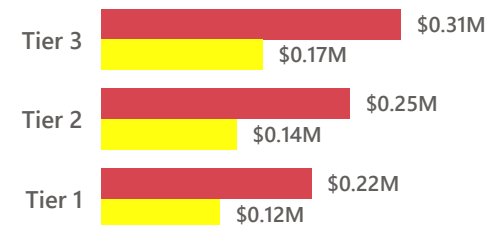
Fat Content

Low Fat Regular

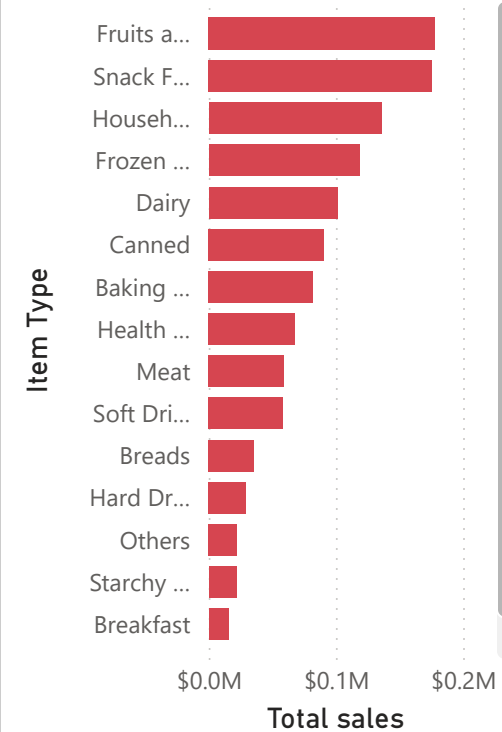


Fat by outlet

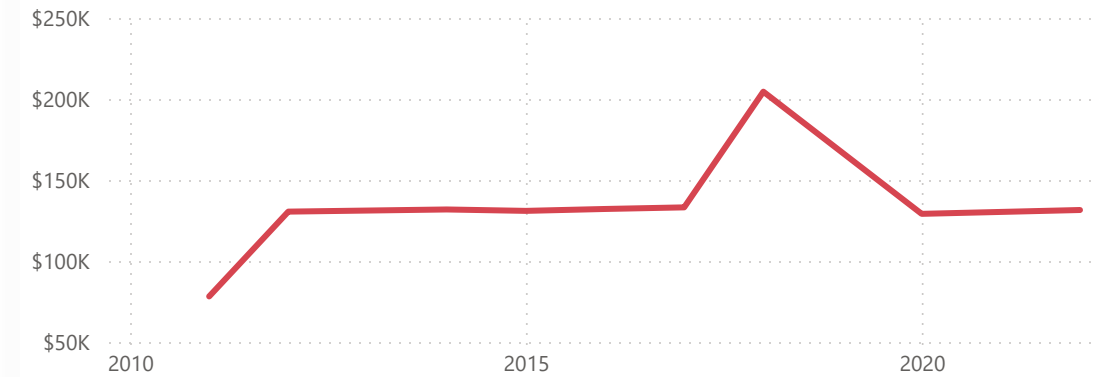
Low Fat Regular



Total sales by Item Type

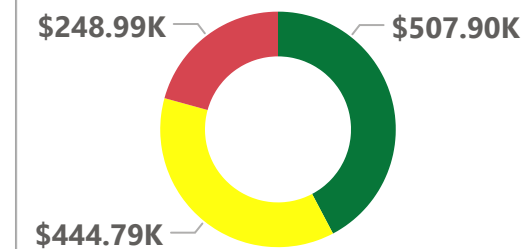


Outlet establishment

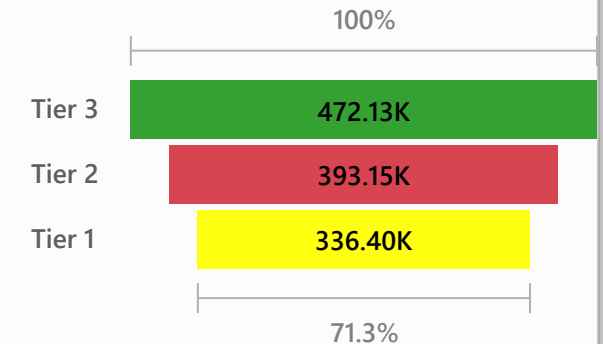


Outlet size

Medium Small High



Outlet Location



Outlet Type	Total sales	No of Items	Avg sales	Avg Rating	Sum of Item Visibility
Supermarket Type3	\$130,714.67	935	\$140	4	54.80
Supermarket Type2	\$131,477.78	928	\$142	4	56.62
Supermarket Type1	\$787,549.89	5577	\$141	4	338.65
Grocery Store	\$151,939.15	1083	\$140	4	113.57
Total	\$1,201,681.49	8523	\$141	4	563.64