

DevelopMe_

Coding Fellowship

HTML & CSS:
Week Two Intro



Week Two

Overview

Coding templates from designs using Bootstrap as the base framework.

Work method

Individually, on local machine

New Tools

[Balsamiq/Muse](#), [Sass](#), [Bootstrap](#)

Project

Build a Bootstrap application to collect data

Module Outline

- project phases: information gathering, wireframing, design, build, testing.
- user journeys + personas
- Bootstrap as your layout base
- Sass

Requirements, Workflow, UX,
Scamps, Wireframes

New Project

Workflow

Each company has own work methods

- Waterfall
- Agile
- Lean

Typical waterfall project process

- Get brief
- Sitemap / Information Architecture
- Review and sign-off
- Wireframing / Prototyping
- Review and sign-off
- Specification
- Review and sign-off
- Design
- Review and sign-off
- Build
- Profit

Problems?

Brief

‘fill out’ the brief

What other information needs to be gathered?

E.g.

- who are your users?
- what are they trying to do?
- what are the business aims
- what technologies are we going to use? Do they need to be able to support it in-house?
- what other systems does it need to work with?

Personas

Different people are different

People will use your site differently, for different purposes

We should:

- try to understand who they are
- plan for their needs
- test for their typical behaviours

Exercise: <http://apprenticeshiphubwest.co.uk/>

- What is this site for
- Who are our users (name three)
- What will they do
- What technologies will they use

Your users as people
...and typical behaviours

For example, [Apprenticeship Hub West](#) has:

- Business users
- Parents
- Apprentices

Sitemap

Articulates page structure of a website

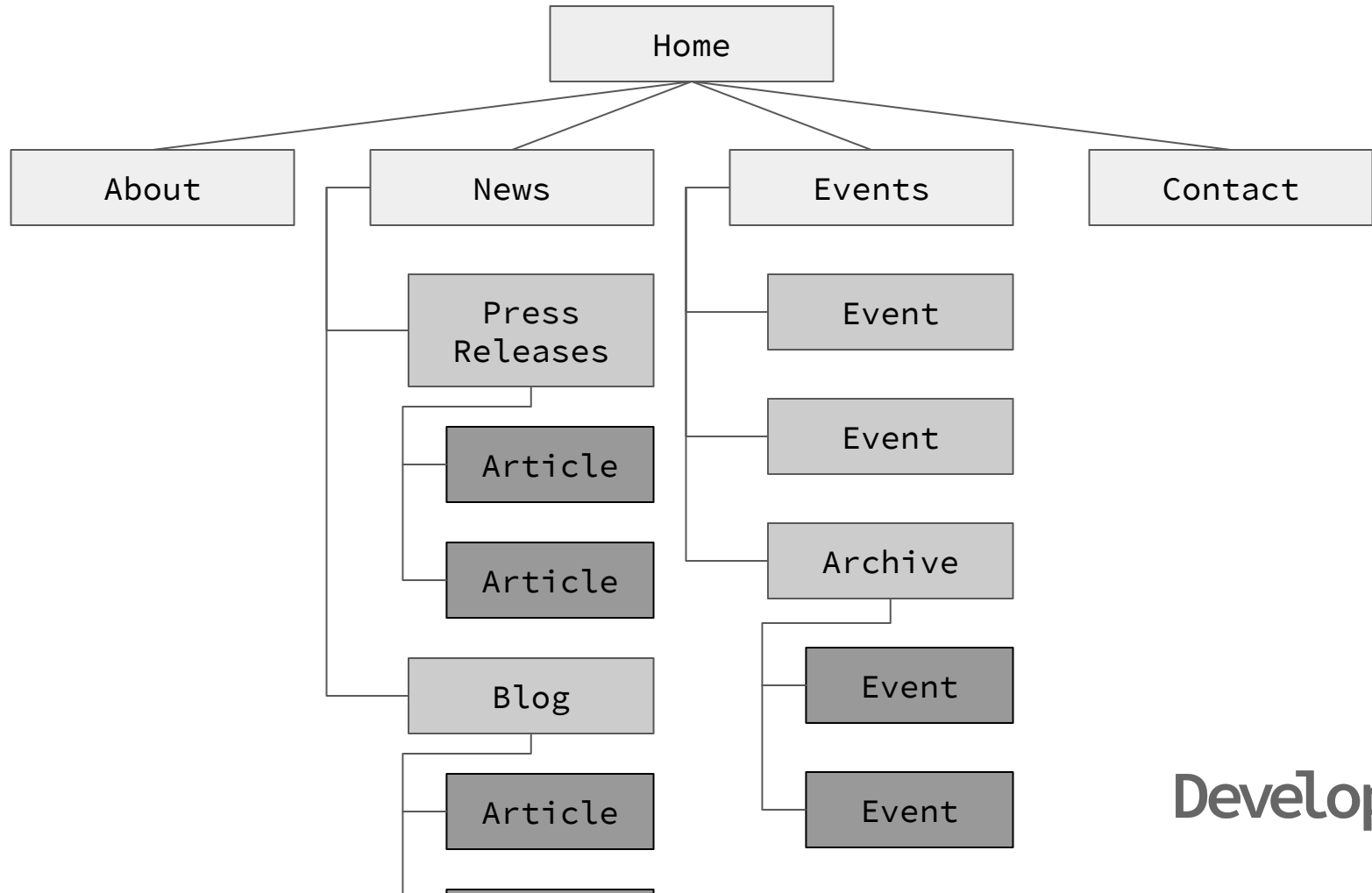
Start to think about:

- Hierarchy of content
- Sections and pages
- User journeys

List-style sitemap

- Home
- About
- News
 - Press releases
 - Article
 - Article
 - Blog
 - Article
 - Article
 - Sign up to our newsletter
- Events
 - Event
 - Event
 - Event
 - Archive
 - Event
 - Event
 - Event
- Contact
- Cookies & privacy policy

Flowchart-style sitemap



Tools

Sitemap tools

- <http://quirktools.com/smaps>
- Spreadsheet
- Word/text document



Smaps

Wires

Screenfly

Retro



1

Home

2

About

News

Events

Contact

3

Press Releases

Blog

Event

Event

Archive

4

Article

Article

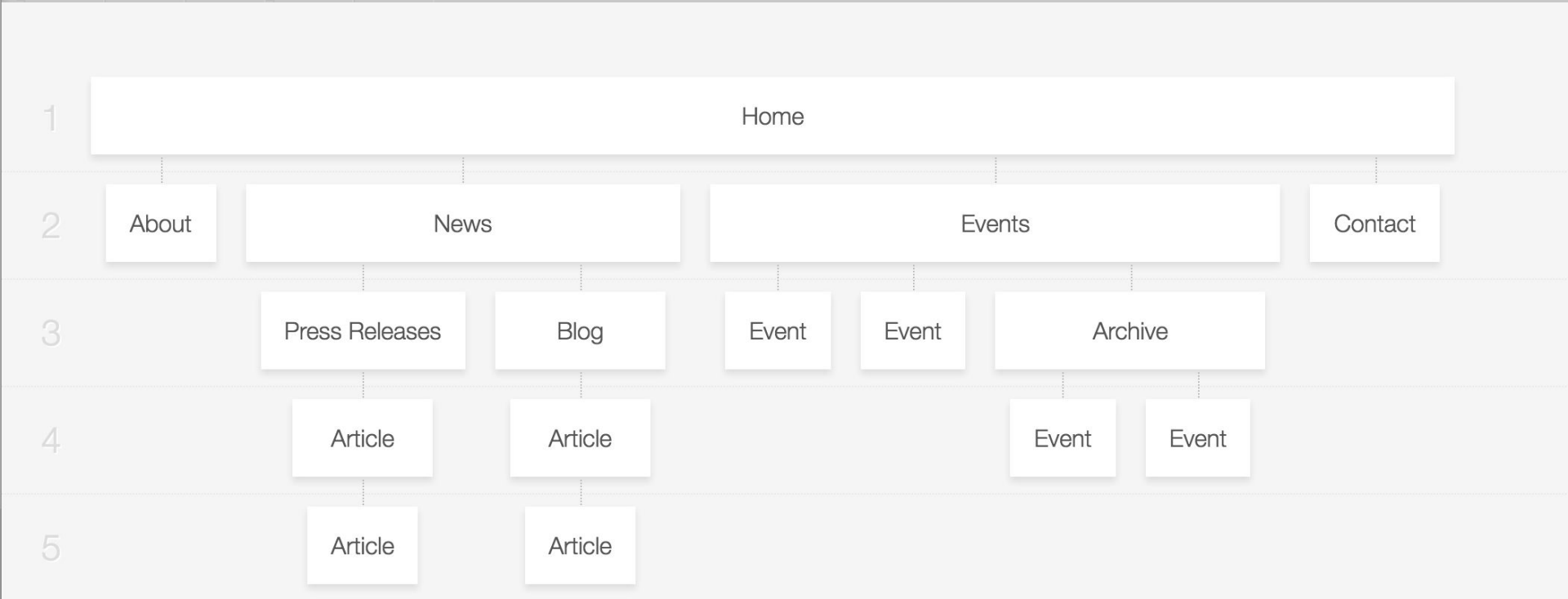
Event

Event

5

Article

Article



This weeks brief

Setup – Business Case Background

We are a medical device manufacturer with sales teams who go into hospitals to visit our customers, who are health care equipment procurement staff.

We'd like to be able to record sales cases on-site using our sales team's tablets.

Brief

Build a website that allows our sales agents to log in and record their cases.

Sales managers need to be able to export data.

Agents should be able to view their cases and those of others.

Exercise: Let's think about
this...

Brief

Build a website that allows our sales agents to log in and record their cases.

Sales managers need to be able to export data.

Agents should be able to view their cases and those of others.

Exercise

Planning

Start planning your application and create:

- Personas and typical behaviours
- Sitemap
- Sign off with client - review with class

normal user account stuff

content type, CRUD?

Brief

(create, update, delete)

Build a website that allows our sales agents to
log in and record their cases.

Sales managers need to be able to export data.
user levels

Agents should be able to view their cases and those
of others.

View all, one.

Edit all too?

DevelopMe_

Exercise

Planning

Start planning your application and create:

- Personas and typical behaviours (30 mins)
- Sitemap
- Sign off with client - review with class

Example sitemap

- Login
 - Welcome screen
 - Cases
 - Create case
 - Case saved
 - Edit case
 - Case saved
 - My cases
 - View case
 - All cases
 - View case
 - Admin area
 - Export Cases
 - Users
 - Create user
 - User created
 - Edit user
 - User updated
 - Delete user
 - User deleted
 - Logout
- You've been logged out
- Register
 - Account created
- Forgotten Password
- Reset Password
 - Password reset

Scamping & Wireframing

Articulates elements and layout

Start to think about:

- Content hierarchy on the page
- Layout + UI
- user journeys - how to get around
- Responsive behaviour

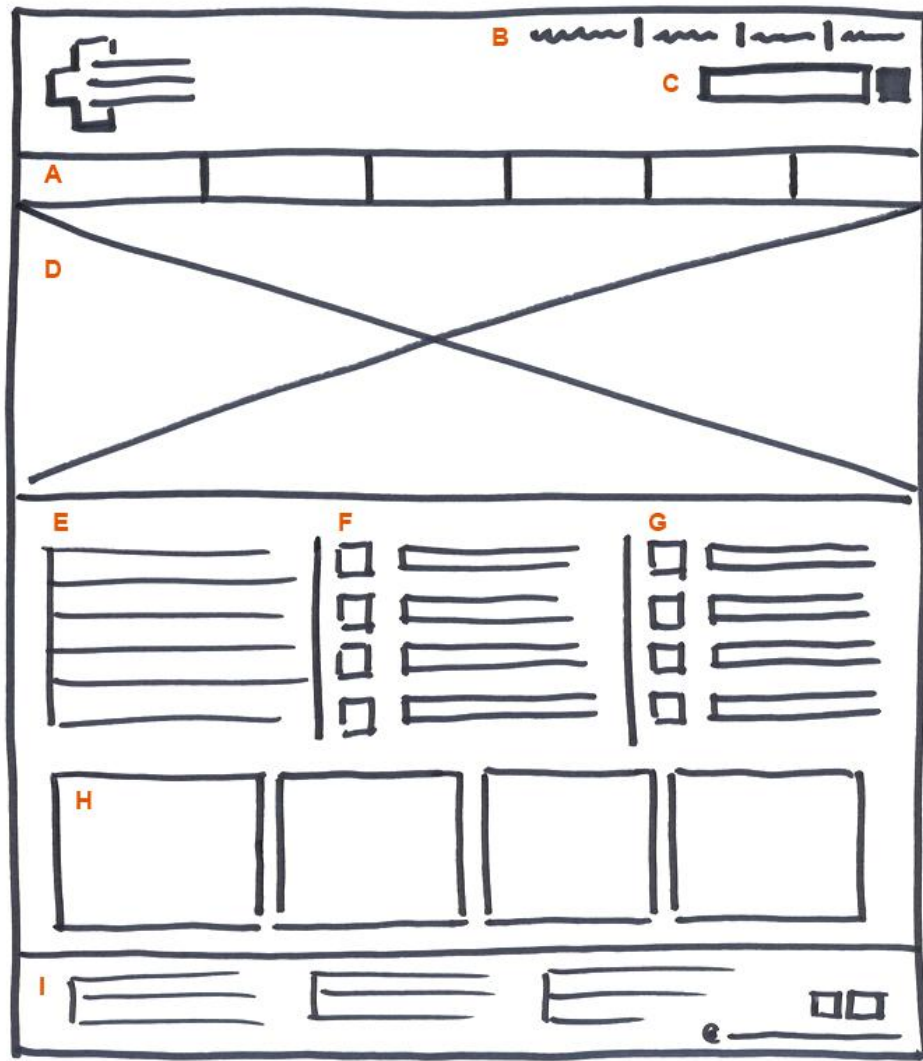
Without design!

Crucially, a way of thinking about the content and behaviour **before visual design is considered**.

That's why wireframes will **look bland and grey**.

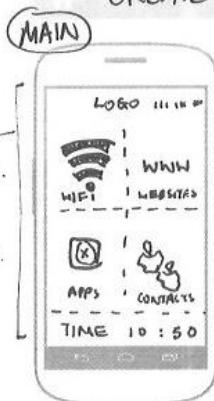
We want to **focus on the function** of the site before we start thinking about style.

Scamps

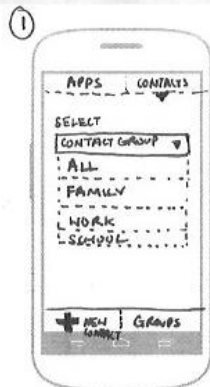


CREATE FILTER/ EDIT FILTER PAGES.

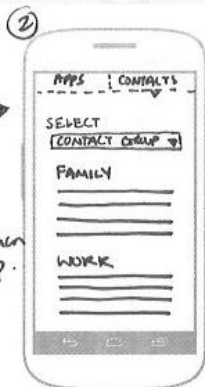
Click once to turn ON Filter feature.
Press again to turn OFF After feature.



FILTER MENU SCREEN



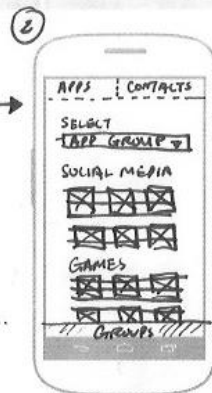
CONTACTS SCREEN.



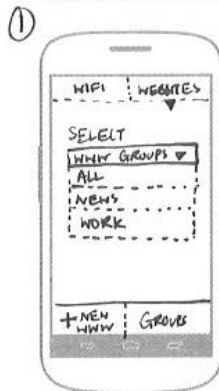
CONTACTS SCREEN (Once groups selected)



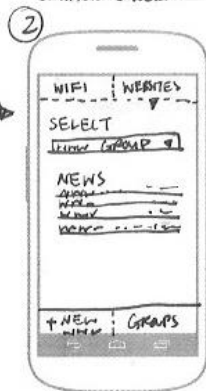
APPS SCREEN




APPS SCREEN Once groups selected



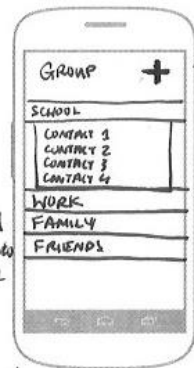
WEBSITE SCREEN



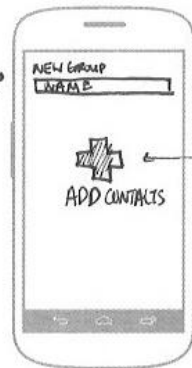
WEBSITE SCREEN (Once groups picked)



ADDING 'NEW CONTACT' OR 'NEW WEBSITE' POP-UP.



'Groups' page



ADD NEW GROUP

Exercise

Scamp a page!

Quickly draw out a page of the app with pen and paper.

Annotate, make notes, get thinking.

Wireframes

Think detail

Give to a designer to create designs from.

All elements & functionality.

Include notes and interaction.



Dan Danny Boy

FAVORITES

News Feed

Messages

Events

Photos

ADVERTS

Adverts Manager

PAGES

Chaos Media

Like Pages

GRUPS

Create Group

APPS

App Centre

Pokes

Notes

Games Feed

Update status

Add photo/video

Wath's on your mind?

SORT ▼



Dan Danny Boy

:D



Facebook surpasses


www.youtube.com

Facebook surpasses one billion users as it
tempts new markets

Like · Comment · Share · 11 minutes ago ·



Ana Mary changed her Profile picture.



Alex Ale and 1 other

2 events today

Sponsored <> Create an advert

Aldus PageMaker.wix.com

Aldus PageMaker
including versions of
Lorem Ipsum.

Aldus PageMaker.wix.com

Aldus PageMaker
including versions of
Lorem Ipsum.

Aldus PageMaker.wix.com

Aldus PageMaker
including versions of
Lorem Ipsum.

Aldus PageMaker.wix.com

Aldus PageMaker
including versions of
Lorem Ipsum.



Aldus PageMaker.wix.com

Aldus PageMaker
including versions of
Lorem Ipsum.

Aldus PageMaker.wix.com

Aldus PageMaker
including versions of
Lorem Ipsum.

Aldus PageMaker.wix.com



Oli's pro tips #57

Explain what it's for

When sending a wireframe link to a client you should include an explanation of what a wireframe is for, what feedback is useful, and what isn't

“It works well but I don't like the grey”

Oli's pro tips #58

Explain what it's for **on the wireframe**

Clients will circulate a wireframe link within the organisation, often **without your helpful explanation** of what a wireframe is for...

...so add the description to the wireframes front page!

README: this is a wireframe, a way of thinking about the content and behaviour before visual design is considered.

That's why wireframes will look bland and grey.

We want to focus on the function of the site before we start thinking about style.



Link One

Link Two

Link Three

Search

Link One

Link Two

Link Three

Hello, Clarice...

Lorem ipsum dolor sit amet, consectetur adipiscing elit, sed do eiusmod tempor incididunt ut labore et dolore magna aliqua. Ut enim ad minim veniam, quis nostrud exercitation ullamco laboris nisi ut aliquip ex ea commodo consequat. Duis aute irure dolor in reprehenderit in voluptate velit esse cillum dolore eu fugiat nulla pariatur. Excepteur sint occaecat cupidatat non proident, sunt in culpa qui officia deserunt mollit anim id est laborum.



E.T. phone home



E.T. phone home



E.T. phone home

Tools

Wireframe tools

[QuirkTools: Wires](#)

Interactive wireframes and prototypes in browser.

[Balsamiq Mockups](#)

[Adobe Muse](#)

[UXPin](#)

Features to look for

- Share online / export as HTML to upload
- Separate clickable and linkable elements
- Ability to annotate by clients
- Support for versions? /v1/wireframe.html,
/v2/wireframe.html...

Exercise

Wireframe

Use Balsamiq to create detailed wireframes of the app.

Include all functionality, interactions, annotations etc...

Thank you.

