




9 Log in with valid credentials by the registered user

[log in](#)

Type	Automated	Author	Duration
 Test case	 Manual	 A Alexandra	00:10:00
Priority	Status	Section	Creation date
High	Not Ready	Authorization	15.12.2023
Modification date			
15.12.2023			

TEST PRECONDITIONS 2

1	✓ Precond: Windows 10 Pro + Google Chrome 120.0.6099.110 #7	
1.1	Environment: <ul style="list-style-type: none">Windows 10 Pro 22H2Google Chrome 120.0.6099.110	
2	✓ Precond: email is created, user is registered #10	
2.1	Email is created	
2.2	User is registered	

STEPS 5

1	Go to https://demoshop.webmercs.com/	Demoshop.webmercs.com main page is opened
---	---	---



2	Click on "Log in" button	Log in page is opened
3	Input %email from test data	Email is entered
4	Input %password password from test data	Password is entered
5	Click on "Log in" button	Main page is loaded. "My account" dropdown menu is shown in the upper right corner

Parameters

Nº	password	email
1	A12345	34yf76jnetvj@txcct.com

17 Login page: reset password by the registered user

[log in](#)

Type	Automated	Author	Duration
 Test case	 Manual	A Alexandra	00:10:00
Priority	Status	Section	Creation date
High	Not Ready	Authorization	15.12.2023
Modification date			
15.12.2023			

TEST PRECONDITIONS 2

1	Precond: Windows 10 Pro + Google Chrome 120.0.6099.110 #7
---	---

1.1	Environment: <ul style="list-style-type: none"> Windows 10 Pro 22H2 Google Chrome 120.0.6099.110 	
2	Precond: email is created, user is registered #10	
2.1	Email is created	
2.2	User is registered	

STEPS 10




1	Go to https://demoshop.webmercscs.com/	Demoshop.webmercscs.com main page is opened
2	Click on "Log in" button	Log in page is opened
3	Click on "Reset password"	Forgot password page is opened
4	Input %email from test data	Email is entered
5	Click on "Send" button	"Please check your inbox" text is shown
6	Check email	Reset email is present
7	Click on the reset link in email	Change password page is opened
8	Input %password from the test data	Password is entered
9	Click on "update"	"Your password has been successfully changed" text is shown
10	Try to log in with new password	Main page is opened, "My account" drop down menu is shown in the upper right corner

Parameters

Nº	password	email
1	12345	34yf76jnetvj@txcct.com

18 Log in with invalid password, valid email by the registered user

log in

Type	Automated	Author	Duration
 Test case	 Manual	 A Alexandra	00:05:00
Priority	Status	Section	Creation date
High	Not Ready	Authorization	15.12.2023
Modification date			
15.12.2023			

TEST PRECONDITIONS 2

1	Precond: Windows 10 Pro + Google Chrome 120.0.6099.110 #7
1.1	Environment: <ul style="list-style-type: none">Windows 10 Pro 22H2Google Chrome 120.0.6099.110
2	Precond: email is created, user is registered #10
2.1	Email is created
2.2	User is registered

STEPS 5




1	Go to https://demoshop.webmercs.com/	Demoshop.webmercs.com main page is opened
2	Click on "Log in" button	Log in page is opened
3	Input %email from test data	Email is entered
4	Input %password from test data	Password is entered
5	Click on "Log in" button	"Unknown username and/or incorrect password." message is shown

Parameters

Nº	password	email
1	0000	34yf76jnetvj@txcct.com

19 Log in with invalid email, valid password by the registered user

[log in](#)

Type	Automated	Author	Duration
 Test case	 Manual	 A Alexandra	00:05:00
Priority	Status	Section	Creation date
High	Not Ready	Authorization	15.12.2023
Modification date			
15.12.2023			

TEST PRECONDITIONS 2

1	Precond: Windows 10 Pro + Google Chrome 120.0.6099.110 #7	
1.1	Environment: <ul style="list-style-type: none">Windows 10 Pro 22H2Google Chrome 120.0.6099.110	
2	Precond: email is created, user is registered #10	
2.1	Email is created	
2.2	User is registered	

STEPS 5

1	Go to https://demoshop.webmercs.com/	Demoshop.webmercs.com main page is opened
2	Click on “Log in” button	Log in page is opened
3	Input %email from test data	Email is entered

4	Input %password password from test data	Password is entered
5	Click on "Log in" button	"Unknown username and/or incorrect password." message is shown

Parameters

Nº	password	email
1	A12345	abc2132@mail.com