

# BANK LOAN REPORT | SUMMARY

Summary	Total Loan Applications 38.6K		Total Funded Amount \$435.8M		Total Amount Received \$473.1M		Average interest Rate 12.0%		Average DTI Ratio 13.3%																																									
Overview	MTD 4.3K	MoM 6.9%	MTD \$54M	MoM 13%	MTD \$58M	MoM 16%	MTD 12%	MoM 3%	MTD 14%	MoM 3%																																								
Details	<div>GOOD LOAN ISSUED</div> <div><div><div>86.2%</div></div><div>Good Loan Applications 33K</div><div>Good Loan Funded Amount \$370.2M</div><div>Good Loan Received Amount \$435.8M</div></div>					<div>BAD LOAN ISSUED</div> <div><div><div>13.8%</div></div><div>Bad Loan Applications 5K</div><div>Bad Loan Funded Amount \$65.5M</div><div>Bad Loan Received Amount \$37.3M</div></div>																																												
State	<div>All</div>																																																	
Grade	<div>All</div>																																																	
Purpose	<table><tr><th>Loan_status</th><th>Total_loan_applications</th><th>Total Funded Amount</th><th>Total Amount Received</th><th>MTD Funded Amount</th><th>MTD Amount Received</th><th>Average Interest Rate</th><th>Average DTI Ratio</th></tr><tr><td>Current</td><td>1098</td><td>\$1,88,66,500</td><td>\$2,41,99,914</td><td>\$39,46,625</td><td>\$49,34,318</td><td>15.10%</td><td>14.72%</td></tr><tr><td>Charged Off</td><td>5333</td><td>\$6,55,32,225</td><td>\$3,72,84,763</td><td>\$87,32,775</td><td>\$53,24,211</td><td>13.88%</td><td>14.00%</td></tr><tr><td>Fully Paid</td><td>32145</td><td>\$35,13,58,350</td><td>\$41,15,86,256</td><td>\$4,13,02,025</td><td>\$4,78,15,851</td><td>11.64%</td><td>13.17%</td></tr><tr><td>Grand Total</td><td>38576</td><td>\$43,57,57,075</td><td>\$47,30,70,933</td><td>\$5,39,81,425</td><td>\$5,80,74,380</td><td>12.05%</td><td>13.33%</td></tr></table>										Loan_status	Total_loan_applications	Total Funded Amount	Total Amount Received	MTD Funded Amount	MTD Amount Received	Average Interest Rate	Average DTI Ratio	Current	1098	\$1,88,66,500	\$2,41,99,914	\$39,46,625	\$49,34,318	15.10%	14.72%	Charged Off	5333	\$6,55,32,225	\$3,72,84,763	\$87,32,775	\$53,24,211	13.88%	14.00%	Fully Paid	32145	\$35,13,58,350	\$41,15,86,256	\$4,13,02,025	\$4,78,15,851	11.64%	13.17%	Grand Total	38576	\$43,57,57,075	\$47,30,70,933	\$5,39,81,425	\$5,80,74,380	12.05%	13.33%
Loan_status	Total_loan_applications	Total Funded Amount	Total Amount Received	MTD Funded Amount	MTD Amount Received	Average Interest Rate	Average DTI Ratio																																											
Current	1098	\$1,88,66,500	\$2,41,99,914	\$39,46,625	\$49,34,318	15.10%	14.72%																																											
Charged Off	5333	\$6,55,32,225	\$3,72,84,763	\$87,32,775	\$53,24,211	13.88%	14.00%																																											
Fully Paid	32145	\$35,13,58,350	\$41,15,86,256	\$4,13,02,025	\$4,78,15,851	11.64%	13.17%																																											
Grand Total	38576	\$43,57,57,075	\$47,30,70,933	\$5,39,81,425	\$5,80,74,380	12.05%	13.33%																																											

# BANK LOAN REPORT | OVERVIEW

Summary

Total Loan Applications

38.6K

Total Funded Amount

\$435.8M

Total Amount Received

\$473.1M

Average interest Rate

12.0%

Average DTI Ratio

13.3%

Overview

MTD

4.3K

MoM

6.9%

MTD

\$54M

MoM

13%

MTD

\$58M

MoM

16%

MTD

12%

MoM

3%

MTD

14%

MoM

3%

Details

Select Measure

- ☒ Total\_loan\_applications
- ☐ Total Funded Amount
- ☐ Total Amount Received

State

All

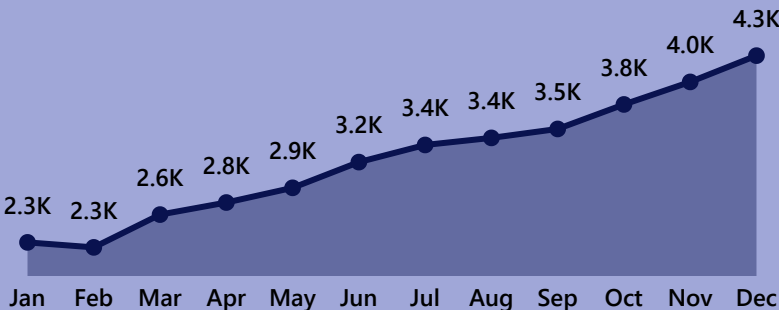
Grade

All

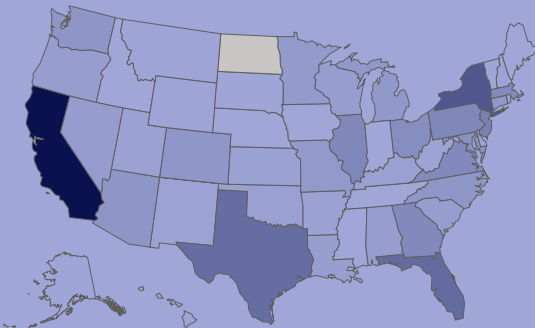
Good vs Bad Loan

- ☐ Select all
- ☐ Bad Loan
- ☐ Good Loan

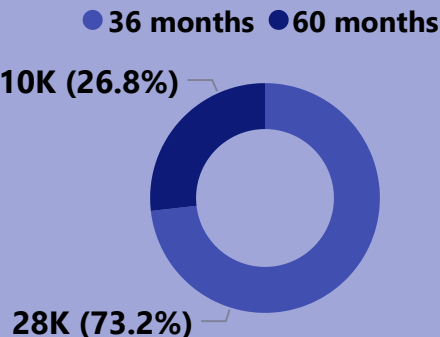
Total\_loan\_applications by Month



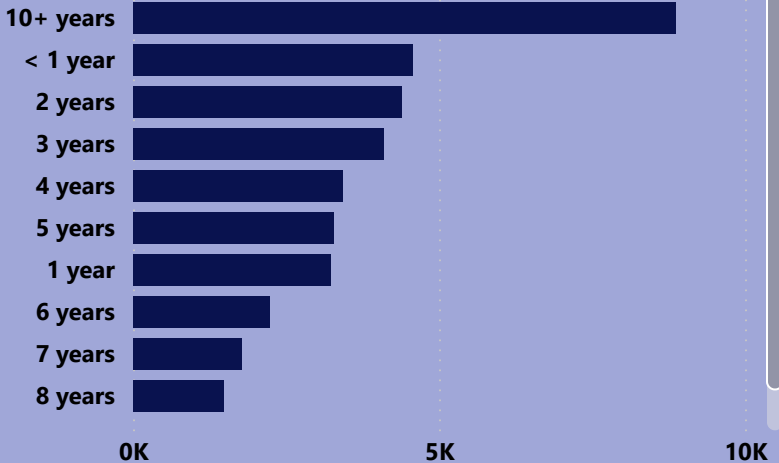
Total\_loan\_applications by State



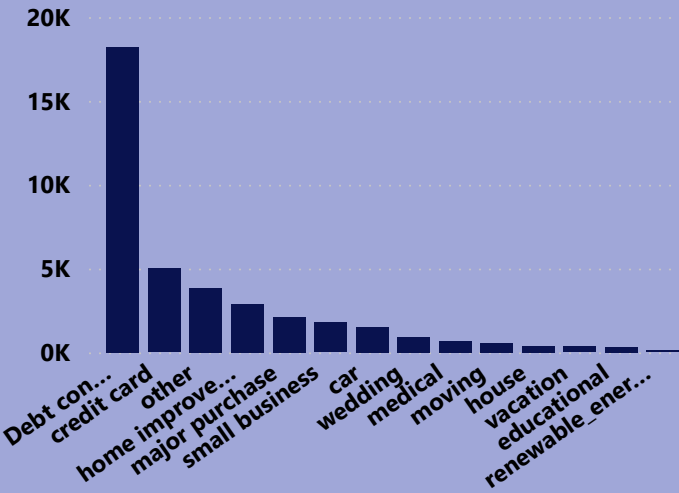
Total\_loan\_applications by Term



Total\_loan\_applications by Employee Length



Total\_loan\_applications by Purpose



Total\_loan\_applications by Home Ownership

RENT

MORTGAGE

Summary

Overview

Details

Select Measure

State

Grade

Good vs Bad Loan

Total Loan Applications

38.6K

MTD

4.3K

MoM

6.9%

Total Funded Amount

\$435.8M

MTD

\$54M

MoM

13%

Total Amount Received

\$473.1M

MTD

\$58M

MoM

16%

Average interest Rate

12.0%

MTD

12%

MoM

3%

Average DTI Ratio

13.3%

MTD

14%

MoM

3%

ID

Purpose

Home Ownership

Grade

Sub Grade

Issue Date

Funded Amount

Interest rate

Installment

Amount Received

54734

Debt consolidation

RENT

B

B4

09 August 2021

\$25,000

0.12

829.10

\$29,330

55742

credit card

RENT

B

B5

08 May 2021

\$7,000

0.11

228.22

\$8,216

57245

Debt consolidation

OWN

C

C2

10 March 2021

\$1,200

0.13

40.50

\$1,458

57416

Debt consolidation

RENT

C

C3

09 November 2021

\$10,800

0.14

366.86

\$13,208

58915

Debt consolidation

RENT

B

B3

08 April 2021

\$7,500

0.10

162.34

\$5,844

59006

credit card

MORTGAGE

C

C5

09 September 2021

\$3,000

0.14

102.92

\$3,705

61390

credit card

MORTGAGE

A

A5

10 February 2021

\$4,000

0.08

125.13

\$4,452

61419

Debt consolidation

RENT

D

D2

10 February 2021

\$5,600

0.15

194.02

\$6,475

62102

Debt consolidation

RENT

B

B1

10 April 2021

\$3,200

0.10

103.08

\$3,414

65426

car

MORTGAGE

B

B1

09 August 2021

\$4,000

0.11

131.22

\$2,755

65640

home improvement

MORTGAGE

C

C2

08 May 2021

\$5,000

0.11

87.19

\$3,154

66431

Debt consolidation

RENT

B

B5

09 February 2021

\$2,525

0.12

84.12

\$3,028

66749

Debt consolidation

MORTGAGE

C

C4

08 December 2021

\$10,625

0.13

360.43

\$12,975

66943

Debt consolidation

RENT

B

B4

10 August 2021

\$2,800

0.11

61.57

\$3,144

66964

Debt consolidation

MORTGAGE

D

D3

08 June 2021

\$7,500

0.13

253.58

\$9,129

67503

Debt consolidation

MORTGAGE

A

A4

09 October 2021

\$10,000

0.09

316.11

\$11,280

Select all

Bad Loan

Good Loan