




Call Center REPORT-2023

 calls
1000
189

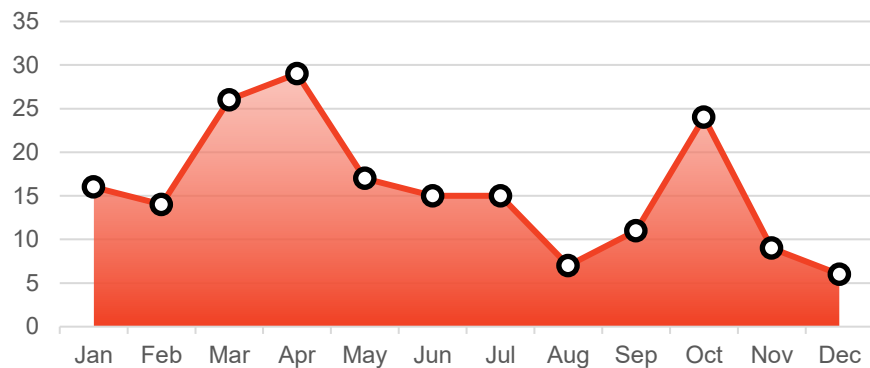
 Amount
\$96,623
\$18,415

 Duration
89850
16834

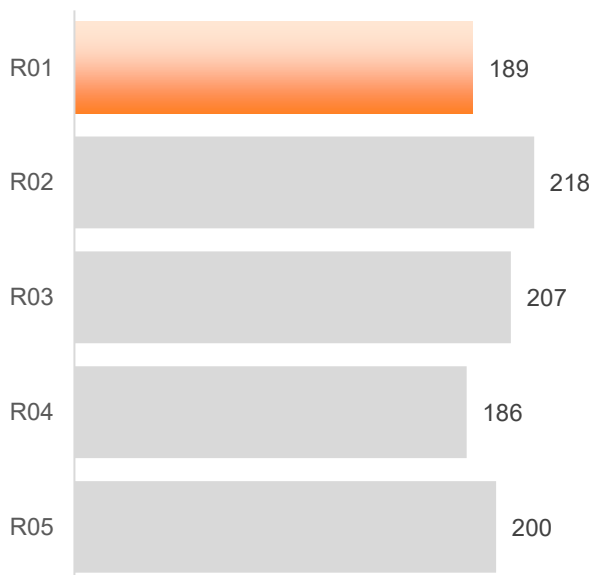
☆☆☆ Avg rating
3.9
3.9

 Happy Callers
307
60


Call Trend

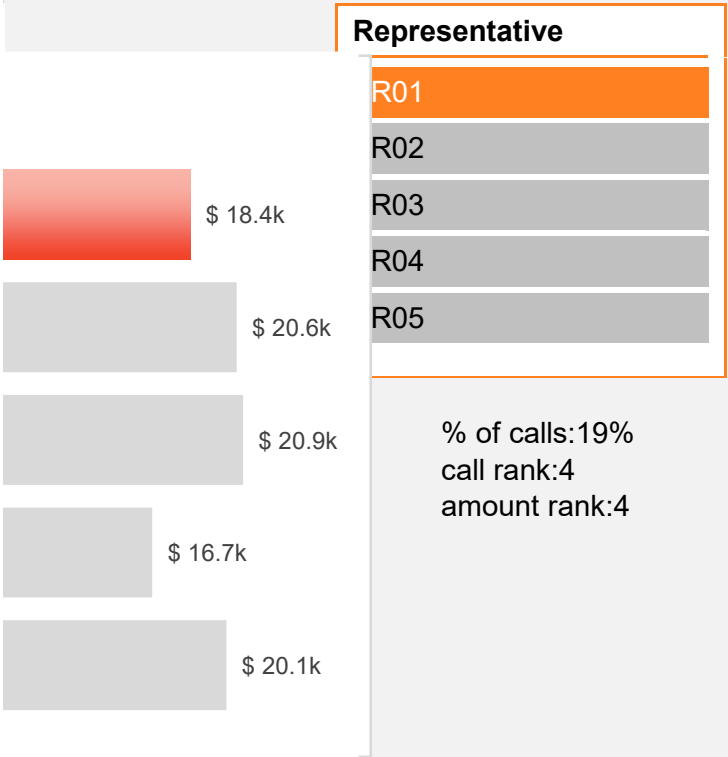
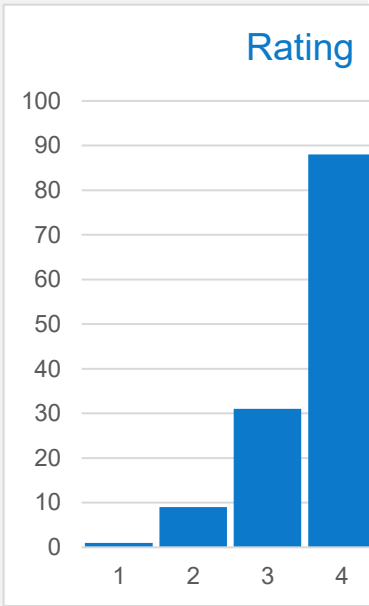
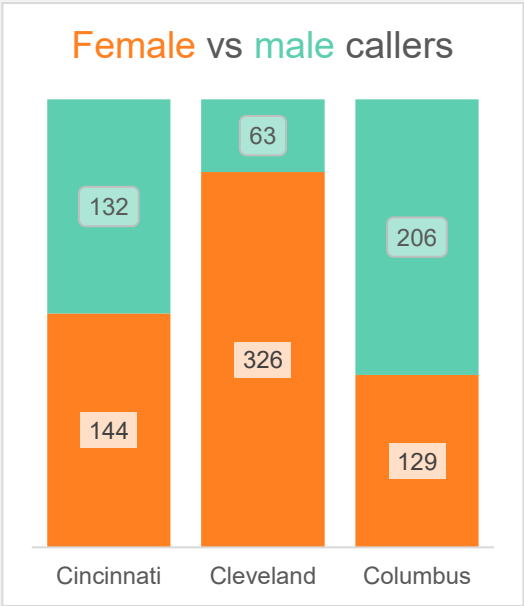
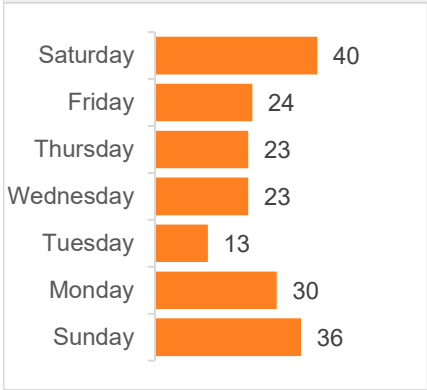


Calls

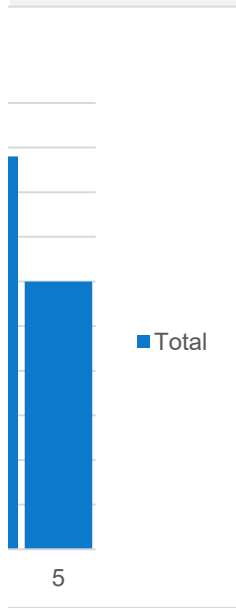


Amount





| | R01 | R02 |
|-------------------|---------|---------|
| Cincinnati | | |
| C0003 | ₹ 891 | ₹ 1,332 |
| C0004 | ₹ 1,991 | ₹ 1,886 |
| C0011 | ₹ 1,163 | ₹ 1,180 |
| C0012 | ₹ 1,438 | ₹ 1,616 |
| Cleveland | | |
| C0002 | ₹ 1,233 | ₹ 223 |
| C0007 | ₹ 1,598 | ₹ 1,907 |
| C0008 | ₹ 900 | ₹ 1,016 |
| C0010 | ₹ 900 | ₹ 1,470 |
| C0013 | ₹ 1,255 | ₹ 516 |
| C0015 | ₹ 1,138 | ₹ 1,898 |
| Columbus | | |
| C0001 | ₹ 1,655 | ₹ 805 |
| C0005 | ₹ 1,104 | ₹ 2,280 |
| C0006 | ₹ 372 | ₹ 1,818 |
| C0009 | ₹ 1,415 | ₹ 1,271 |
| C0014 | ₹ 1,362 | ₹ 1,363 |



| R03 | R04 | R05 | Total |
|---------|---------|---------|---------|
| ₹ 1,282 | ₹ 739 | ₹ 560 | ₹ 4,804 |
| ₹ 1,206 | ₹ 884 | ₹ 1,722 | ₹ 7,689 |
| ₹ 1,616 | ₹ 1,043 | ₹ 1,747 | ₹ 6,749 |
| ₹ 866 | ₹ 829 | ₹ 2,070 | ₹ 6,819 |
| ₹ 1,680 | ₹ 990 | ₹ 1,508 | ₹ 5,634 |
| ₹ 869 | ₹ 1,426 | ₹ 1,416 | ₹ 7,216 |
| ₹ 960 | ₹ 940 | ₹ 1,193 | ₹ 5,009 |
| ₹ 1,617 | ₹ 1,314 | ₹ 941 | ₹ 6,242 |
| ₹ 1,874 | ₹ 1,863 | ₹ 1,722 | ₹ 7,230 |
| ₹ 1,482 | ₹ 846 | ₹ 1,154 | ₹ 6,518 |
| ₹ 2,263 | ₹ 987 | ₹ 1,075 | ₹ 6,785 |
| ₹ 1,445 | ₹ 1,722 | ₹ 1,196 | ₹ 7,747 |
| ₹ 1,346 | ₹ 1,156 | ₹ 1,484 | ₹ 6,176 |
| ₹ 1,214 | ₹ 1,135 | ₹ 1,566 | ₹ 6,601 |
| ₹ 1,152 | ₹ 777 | ₹ 750 | ₹ 5,404 |

