

# ROAD ACCIDENT ANALYSIS

Road Surface

All

Weather Conditions

Fine + high winds

Casualties

753

-49.4%

Total CY Accidents

573

-50.0%

CY Fatal Casualties

4

-84.0%

CY Serious Casualties

80

-55.3%

CY Slight Casualties

669

-47.9%

by vehicle type

Agricultural

1

Bike

49

Bus

40

Car

606

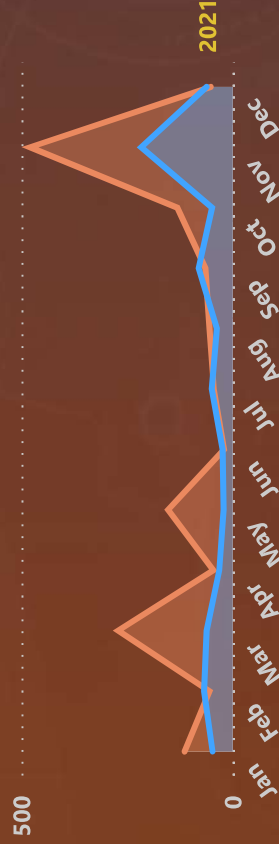
Other

6

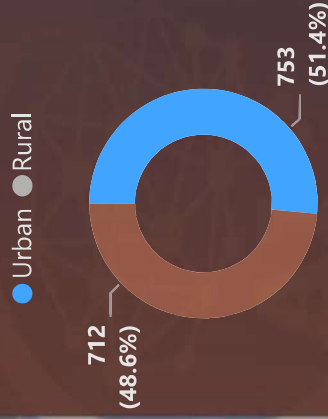
Van

51

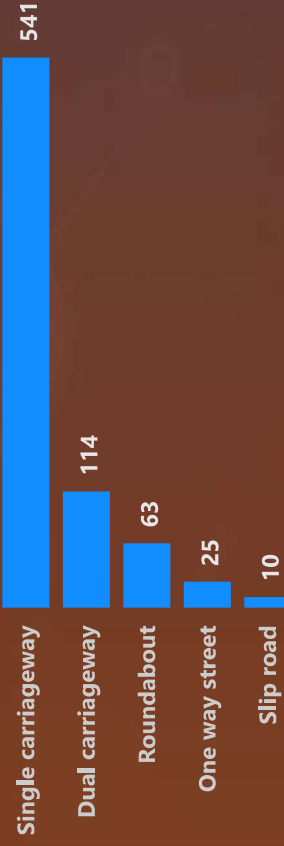
Number of Casualties by Month and Year



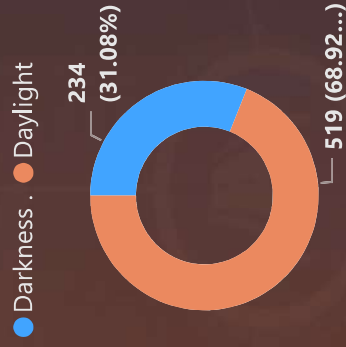
Casualties by Urban/Rural



Casualties by Road type



Casualties by Light Condition



Casualties by Local

