

Credit Card Transaction Report

Q4

Q3

Q2

Q1

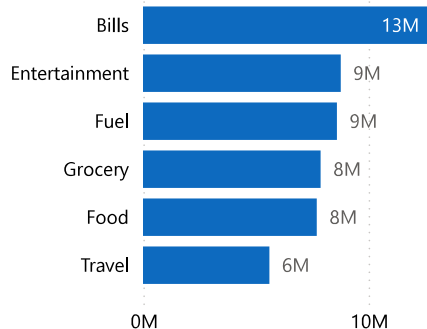
week start date

01-01-2023


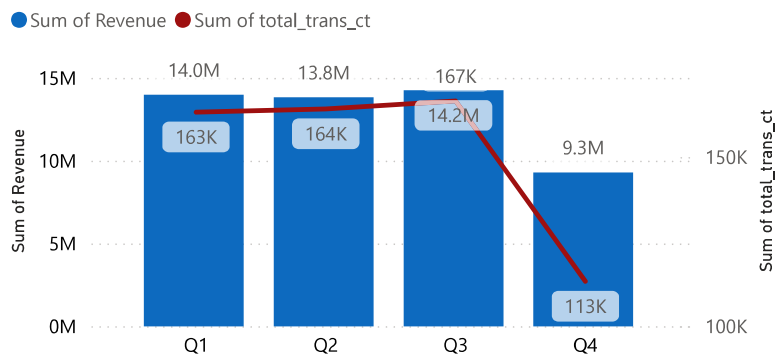
01-12-2023

card_category	Sum of Revenue	Sum of total trans_amt	Sum of interest earned
Blue	42742909	34233265	6015699
Silver	5168765	4240840	755335
Gold	2268075	1872937	343153
Platinum	1125386	944876	160195

Revenue by expenditure type



Revenue and total transaction by based on qtr



sum of revenue

51M

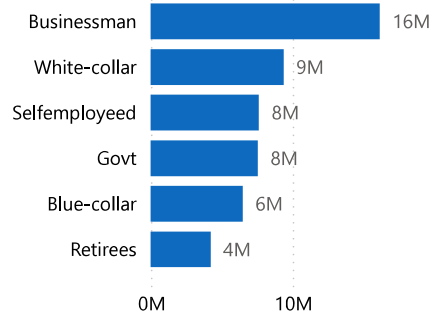
Sum of total transaction amount

41M

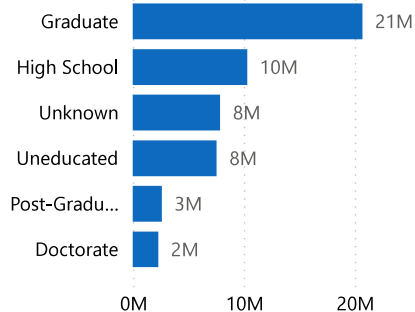
Count of transaction

607K

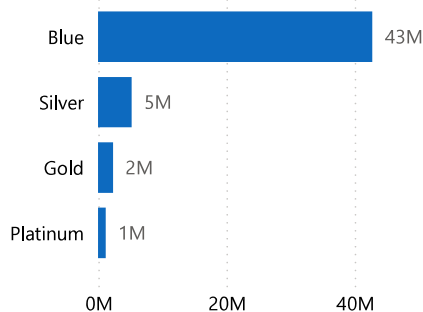
Revenue by customer job



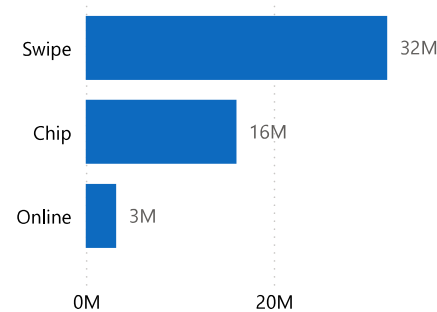
Revenue by education level



Revenue by card category



Revenue by use chip



Credit Card Customer Report

week start date

01-01-2023



01-12-2023



Q4

788.01M

Q3

734.04M

Q2

715.38M

Q1

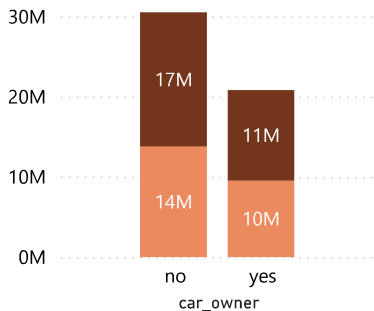
710.63M

customer_job	Sum of Revenue	Sum of total_trans_amt	Sum of interest_earned
Blue-collar	6469356	5139909	896302
Businessman	16142316	13257323	2361593
Govt	7531146	6047400	1070996
Retirees	4205062	3357535	585282
Selfemployeed	7607691	5888522	1030094

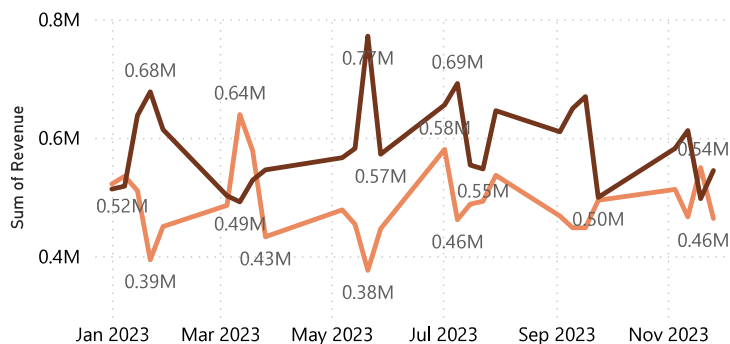
Css

3.11

Revenue by car owner



Revenue and total transaction by based on qtr



M

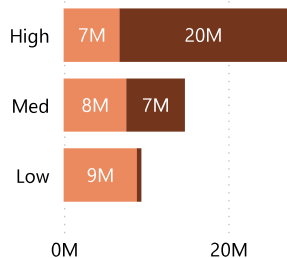
F

Swipe

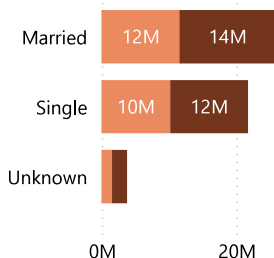
Online

Chip

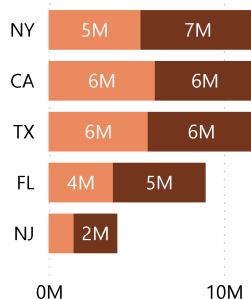
Revenue by income group



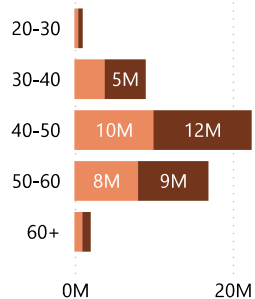
Revenue by Marital status



Revenue by top 5 states



Revenue by age group



Revenue by expenditure type

