



Filters:





























region	All
market	All
division	All

Customer

Net Sales Performance

Customer	2019	2020	2021	21 Vs 20
Acclaimed Stores	1.42 M	2.89 M	10.92 M	378.1%
All-Out		0.16 M	0.81 M	495.7%
Amazon	12.17 M	37.51 M	82.09 M	218.9%
Argos (Sainsbury's)	0.35 M	0.74 M	2.27 M	306.0%
Atlas Stores	0.18 M	0.67 M	3.17 M	470.3%
AtliQ e Store	7.18 M	23.67 M	52.98 M	223.8%
AtliQ Exclusive	9.58 M	17.68 M	61.12 M	345.8%
BestBuy	0.85 M	1.77 M	6.31 M	356.1%
Boulanger	0.24 M	0.83 M	4.07 M	492.9%
Chip 7	0.60 M	1.32 M	5.51 M	416.1%
Chiptec		0.42 M	3.02 M	722.0%
Control	0.91 M	2.20 M	7.67 M	349.2%
Coolblue	0.46 M	1.18 M	4.25 M	360.0%
Costco	1.14 M	2.75 M	9.29 M	337.4%
Croma	1.67 M	2.47 M	7.55 M	305.1%
Currys (Dixons Carphone)	0.29 M	0.76 M	1.87 M	246.9%
Digimarket	0.80 M	1.72 M	4.14 M	241.1%
Ebay	2.61 M	6.27 M	15.17 M	242.2%
Electricalsara Stores	0.12 M	0.65 M	1.85 M	286.0%
Electricalsbea Stores		0.14 M	0.72 M	504.6%
Electricalslance Stores	0.10 M	0.75 M	2.35 M	313.3%
Electricalslytical	1.80 M	2.61 M	11.94 M	457.5%
Electricalsocity	2.34 M	3.46 M	12.42 M	358.8%
Electricalsquipo Stores	0.18 M	0.68 M	3.64 M	535.3%
Elite	0.42 M	0.83 M	4.13 M	495.5%
Elkj�p	0.46 M	1.32 M	5.16 M	391.9%
Epic Stores	0.41 M	0.94 M	4.19 M	446.1%
Euronics	0.36 M	0.88 M	3.90 M	444.7%
Expert	0.79 M	1.77 M	6.43 M	364.0%
Expression	1.65 M	2.99 M	9.82 M	328.2%
Ezone	1.53 M	2.02 M	7.92 M	391.6%
Flawless Stores	0.07 M	0.46 M	1.81 M	396.3%
Flipkart	2.94 M	8.35 M	19.29 M	231.0%
Fnac-Darty	0.54 M	0.82 M	2.87 M	349.8%
Forward Stores	0.56 M	1.50 M	4.07 M	272.0%
Girias	1.55 M	2.07 M	8.67 M	419.3%
Info Stores	0.07 M	0.48 M	1.84 M	384.1%
Insight	0.42 M	1.01 M	2.76 M	271.8%
Integration Stores		0.16 M	1.44 M	887.2%

AtliQ Hardwares

Leader	4.68 M	5.97 M	18.80 M		314.8%
Logic Stores	0.17 M	0.93 M	4.81 M		515.2%
Lotus	1.48 M	2.11 M	8.09 M		382.6%
Neptune	0.99 M	3.42 M	16.11 M		471.5%
Nomad Stores	0.53 M	1.63 M	4.02 M		246.9%
Notebillig	0.25 M	0.39 M	1.12 M		287.4%
Nova		0.01 M	0.35 M		2664.9%
Novus	1.87 M	3.73 M	9.85 M		264.2%
Otto	0.26 M	0.40 M	1.20 M		298.6%
Premium Stores	0.46 M	1.10 M	3.88 M		353.1%
Propel	1.59 M	2.46 M	10.83 M		440.6%
Radio Popular	0.51 M	1.45 M	5.27 M		362.6%
Radio Shack	0.81 M	1.75 M	5.44 M		311.5%
Reliance Digital	1.62 M	2.57 M	9.73 M		377.9%
Relief	0.39 M	1.01 M	4.06 M		403.6%
Sage	4.83 M	6.44 M	20.70 M		321.5%
Saturn	0.23 M	0.38 M	1.19 M		310.5%
Sorefoz	0.55 M	1.07 M	4.66 M		433.6%
Sound	0.56 M	1.67 M	4.36 M		260.3%
Staples	1.24 M	2.85 M	8.75 M		307.0%
Surface Stores	0.09 M	0.53 M	2.12 M		398.8%
Synthetic	1.89 M	4.42 M	12.19 M		276.0%
Taobao	0.22 M	1.33 M	3.30 M		248.7%
UniEuro	0.60 M	1.61 M	7.35 M		457.0%
Vijay Sales	1.73 M	2.15 M	8.53 M		397.8%
Viveks	1.55 M	2.24 M	7.78 M		348.1%
walmart	1.26 M	2.63 M	9.73 M		370.4%
Zone	0.34 M	1.56 M	5.26 M		336.2%
Grand Total	87.48 M	196.69 M	598.88 M		304.5%