

# STAMP REGISTRATION

CODE  
BASICS



fiscal\_year Jan Feb Mar Apr May Jun Jul  
2019

295.23bn

Sum of Doc\_revenue

221bn

Sum of estamps\_revenue

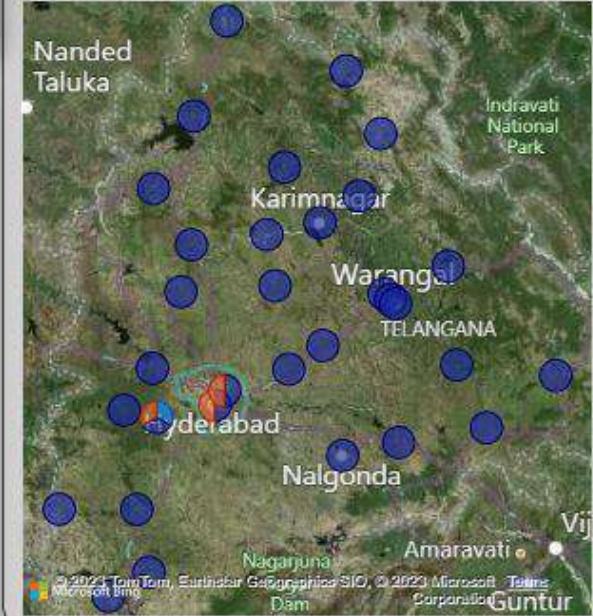
## Doc\_revenue and estamps\_revenue by Month and Qtr

Qtr ● Q1 ● Q2 ● Q3 ● Q4 ● Sum of estamps\_revenue



## District and Revenue Segment

Revenue ... ● High Rev... ● Low Reve... ● Medium ...

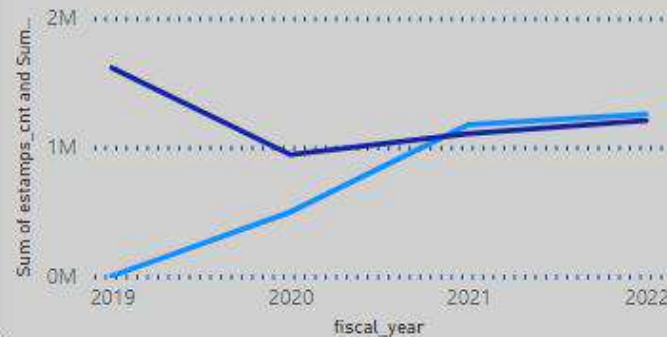


## Top Revenue Districts

district	Sum of Doc_revenue	Sum of estamps_revenue
Kumurambheem Asifabad	227462583	1450
Mulugu	515528121	408
Narayanpet	722273314	517
Bhadradi Kothagudem	824712666	616
Adilabad	1066971491	831
Warangal	738341643	484
Jogulamba Gadwal	978779682	709
Mahabubabad	1058624771	779
Nirmal	988708614	707
<b>Total</b>	<b>295229273757</b>	<b>2206817</b>

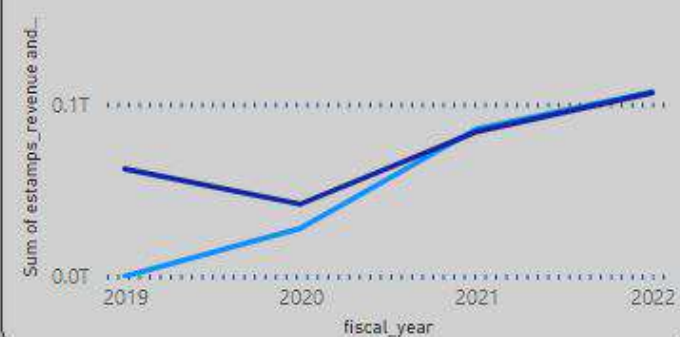
## Top Sales Count Districts

● Sum of estamps\_cnt ● Sum of documents\_registered\_cnt



## Top Sales Revenue Districts

● Sum of estamps\_revenue ● Sum of Doc\_revenue





# TRANSPORTATION

Total\_Sales  
**7M**

Sales\_2019  
**2M**

Sales\_2021  
**2M**

Sales\_2020  
**2M**

Sales\_2022  
**1M**

fiscal\_year

All

**CODE  
BASICS**

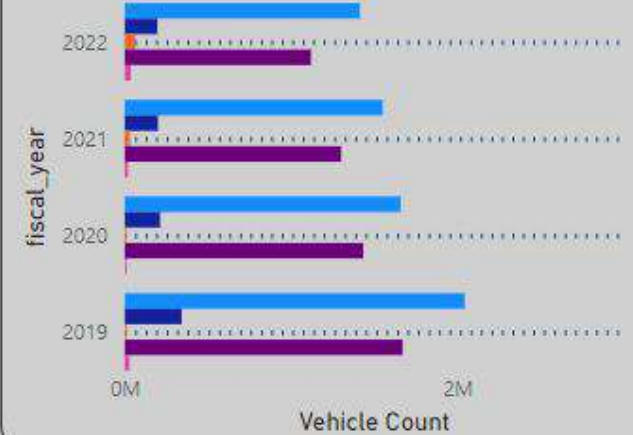
## Total Vehicle Sales by Month & District

district ● Hyderabad ● Medchal\_Malkajgiri ● Nizamabad ● Rangareddy ● Sangareddy



## Total Vehicle by year with Fuel Type

● Sum of Tot... ● Sum of ... ● Sum of ... ● Sum of ...

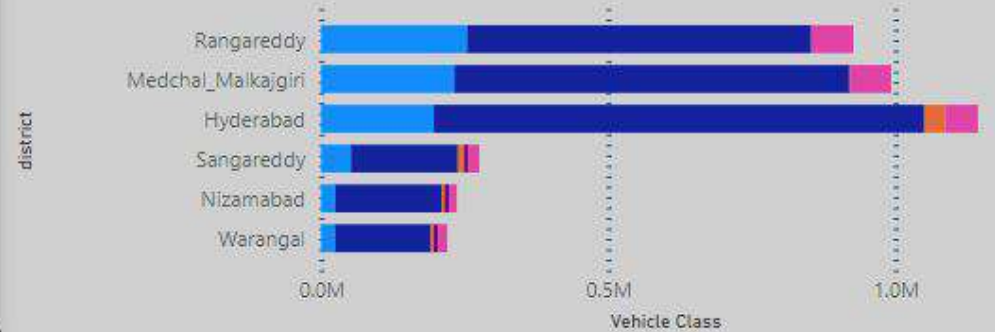


## sales Growth During 2021,2022

district	Petrol_Growth_Rate	Diesel_Growth_Rate	Electrict_Growth_Rate	Total_Growth_Rate
Khammam	-0.26	0.00	4.09	3.83
Bhadradi Kothagudem	-0.30	0.00	2.82	2.51
Suryapet	-0.25	-0.09	2.47	2.13
Karimnagar	-0.15	1.11	0.61	1.57
Rangareddy	0.09	0.13	1.30	1.51
Medchal_Malkajgiri	0.26	0.24	1.01	1.51
<b>Total</b>	<b>-0.14</b>	<b>-0.02</b>	<b>1.02</b>	<b>0.86</b>

## Total vehicle by class & District

● Sum of MotorCar ● Sum of MotorCycle ● Sum of Rickshaw ● Sum of Agriculture ● Sum of Other\_C



# TS-IPASS

Investment\_2020(CR)

1.90K

Investment\_2021(CR)

1.44K

Investment\_2022(CR)

3.85K

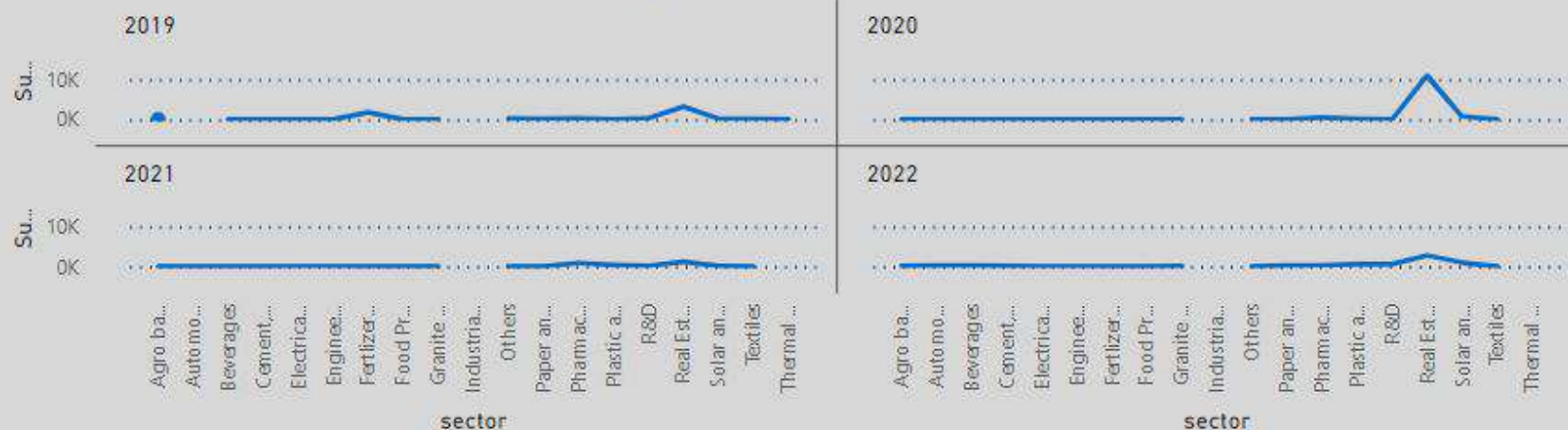
year

All

CODE  
BASICS



Avg Investment by sector&Date



Total Investment by year & District

district	2019	2020	2021	2022	Total
Rangareddy	5,625.68	21,431.64	4,572.54	9,354.41	40,984.28
Medchal_Malkajgiri	2,099.37	2,459.49	2,609.70	2,818.70	9,987.25
Sangareddy	1,195.93	1,755.00	4,206.42	1,798.06	8,955.41
Peddapalli	5,588.89	21.83	39.18	51.33	5,701.24
Mahabubnagar	1,544.97	922.91	365.64	1,665.25	4,498.77
Vadadri_Bhuvanagiri	72.80	1,510.50	1,265.58	540.38	3,308.26
<b>Total</b>	<b>19,129.50</b>	<b>31,191.66</b>	<b>16,864.94</b>	<b>24,988.26</b>	<b>92,174.37</b>

Total Investment by sector & Year

sector	2019	2020	2021	2022	Total
Real Estate,Industrial Parks and IT Buildings	4,710.06	19,922.39	1,155.48	3,990.25	29,778.17
Pharmaceuticals and Chemicals	1,795.43	3,151.02	7,830.04	2,649.13	15,425.62
Plastic and Rubber	592.47	862.73	2,234.43	3,699.12	7,388.75
Solar and Other Renewable Energy	362.73	2,830.62	242.75	2,201.60	5,637.70
Fertilizers Organic and Inorganic,Pesticides,Insecticides, and	5,268.89	87.49	18.43	34.68	5,409.49
<b>Total</b>	<b>19,129.50</b>	<b>31,191.66</b>	<b>16,864.94</b>	<b>24,988.26</b>	<b>92,174.37</b>



## SUMMARY

CODE  
BASICS



Stamps  
**516bn**

Vehicle Sales Count  
**7M**

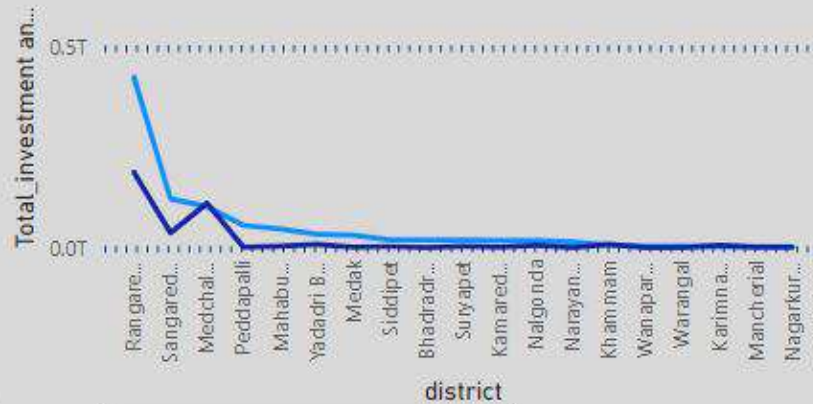
Total Investment(CR)  
**991.33bn**

fiscal\_year

All

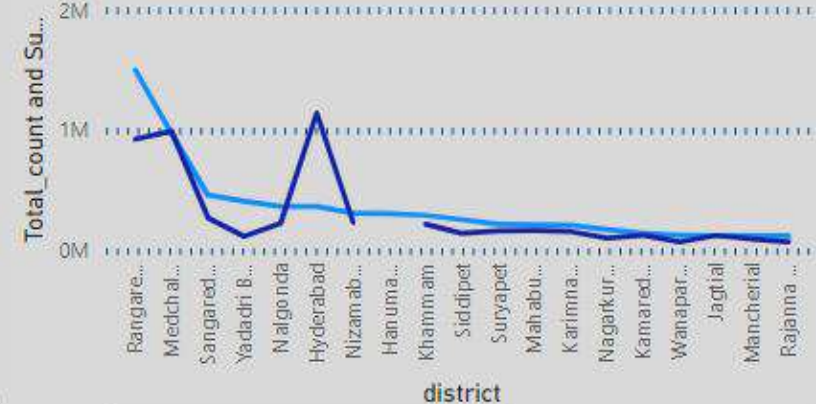
Total Investment and StampReg Revenue by District

● Total\_investment ● Sum of Doc\_Estamp Revenue

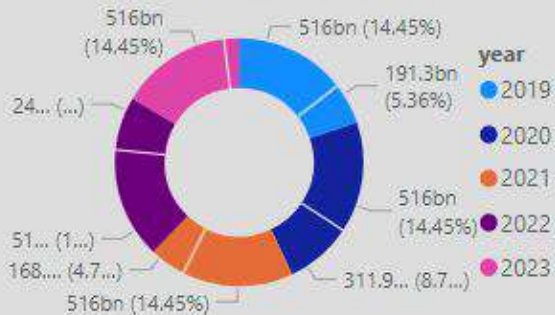


Total Stamps and vehicle sales cont by district

● Total\_count ● Sum of Total Vehicle Sales



Total\_investment and Total Doc&Stamp Revenue by Year



Total\_investment, Total Vehicle Sales and Total Doc&Stamp Revenue by Year&district

fiscal_year	2019			2020	
district	Total_investment	Sum of Total Vehicle Sales	Sum of Doc_Estamp Revenue	Total_investment	Sum of Total Vehicle Sales
Rangareddy	5,578,052,000.00	272058	23249650199	12,496,444,000.00	191344
Medchal_Malkajgiri	1,550,438,000.00	285448	12543288516	923,370,000.00	223647
Hyderabad	1,000,000.00	361704	8299406278	3,500,000.00	233049
Sangareddy	271,553,000.00	70208	4507623220	3,967,530,000.00	65403
<b>Total</b>	<b>9,986,308,000.00</b>	<b>2043571</b>	<b>62410774226</b>	<b>19,014,237,000.00</b>	<b>1658209</b>