

# SALES ANALYSIS | AMAZON PRODUCTS



Product C...

All

QTR

All

\$2.18M

YTD SALES

\$811.09K

QTD SALES

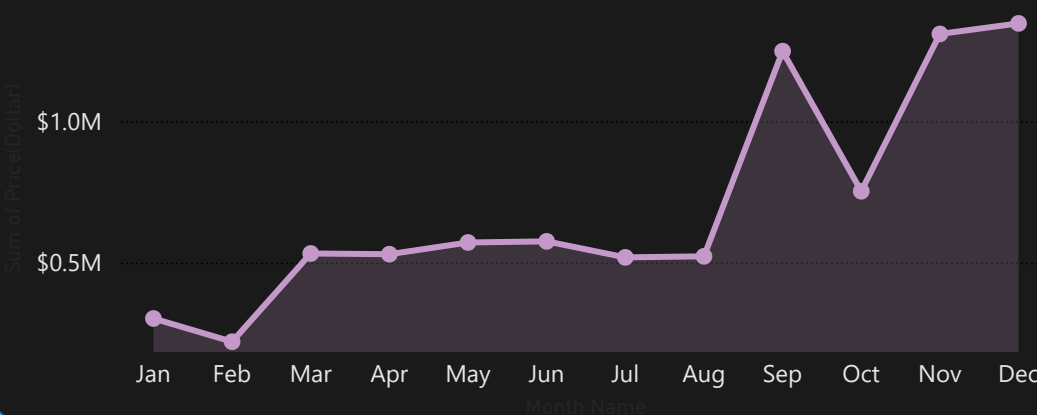
28K

YTD PRODUCTS SOLD

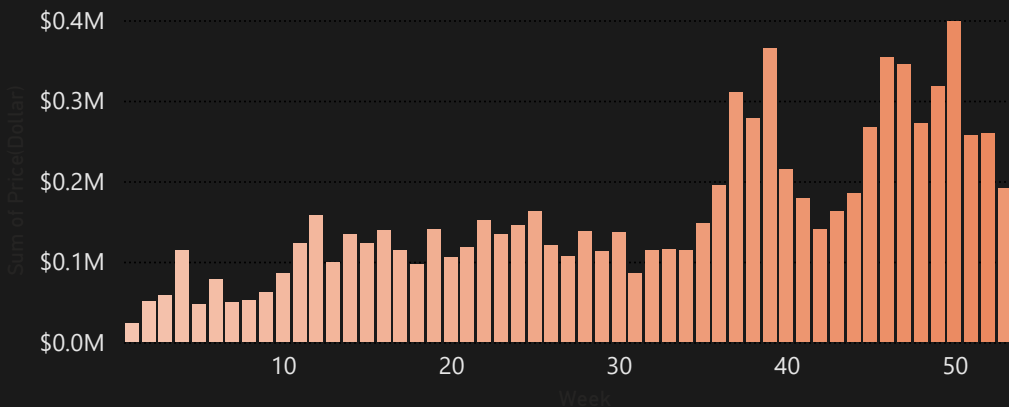
19.42M

YTD REVIEWS

SALES BY MONTH




SALES BY WEEK



SALES BY PRODUCT CATEGORY

Product Category	YTD SALES	QTD SALES	%YTD SALES
Men Shoes	\$9,40,266.00	\$3,25,090	43.18%
Camera	\$4,92,521.00	\$1,88,381	22.62%
Men Clothes	\$3,57,644.00	\$1,36,700	16.42%
Car Accessories	\$2,37,290.00	\$91,359	10.90%
Toys	\$1,10,839.00	\$30,382	5.09%
Mobile & Accessories	\$39,178.00	\$39,178	1.80%
Total	\$21,77,738.00	\$8,11,090	100.00%

TOP 5 PRODUCTS BY YTD SALES



TOP 5 PRODUCTS BY YTD REVIEWS

