

# HR analysis dashboard

File created on: 27-07-2023 17:37:36

# HR Dashboard

In this section, the visualizations present a clear overview of employee distribution across various categories, such as department wise, Age, Gender Marital status for active employees.

In the Salary Structure section, the HR sheds light on employee compensation and its distribution throughout the organization for various dimentions and age group

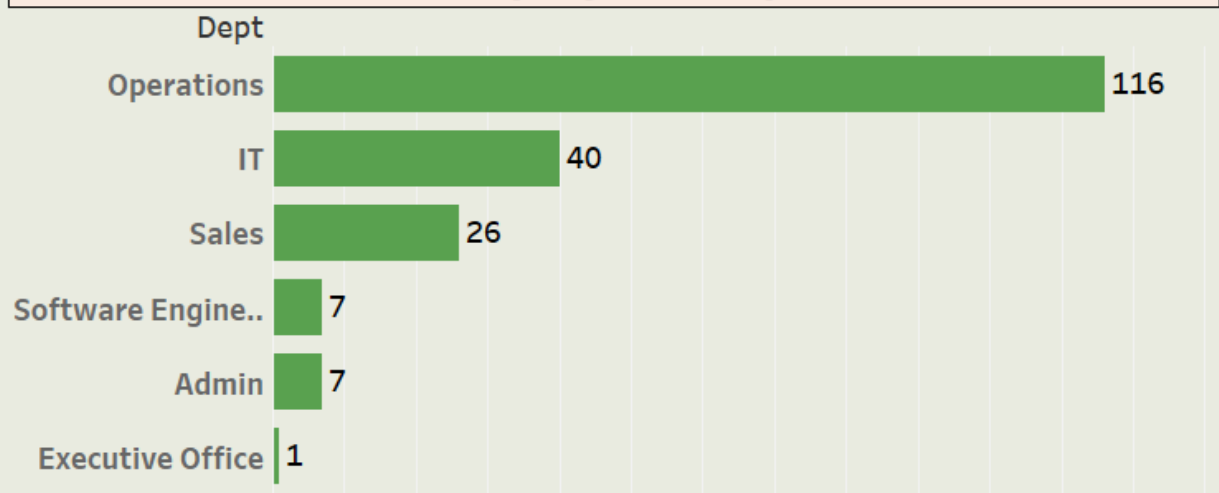
Utilizing visually appealing Tables, bar chart and stacked bar charts. This section provides insights into key performance indicators, Also highlights the effectiveness of performance management ini..

This section offers a detailed view of employee sentiment throug..

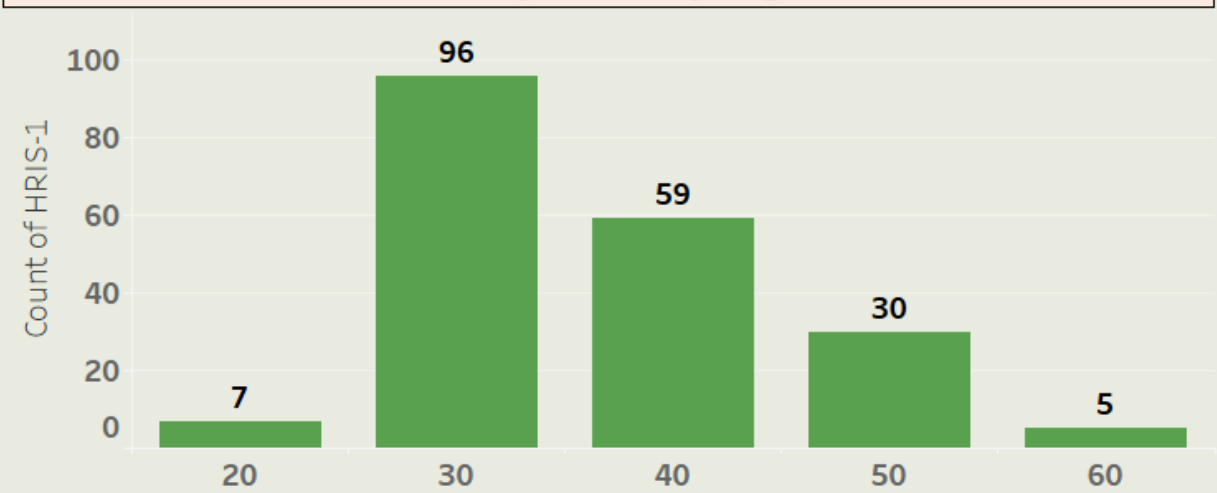
Termination type..  
Active

## Group size & Demographics

Active employees Dept. wise




Group size by Age



Group size by Gender



Group size by Marital status



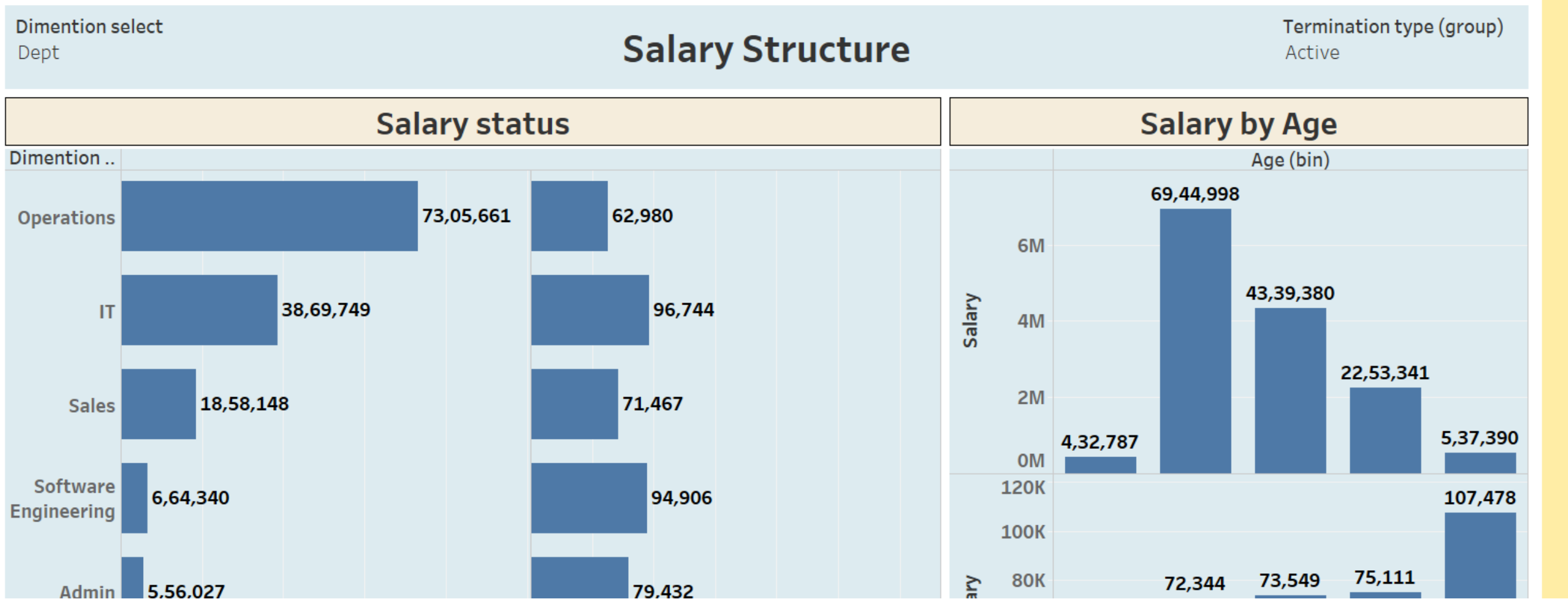
# HR Dashboard

In this section, the visualizations present a clear overview of employee distribution across various categories, such as department wise, Age, Gender Marital status for active employees.

In the Salary Structure section, the HR sheds light on employee compensation and its distribution throughout the organization for various dimentions and age group

Utilizing visually appealing Tables, bar chart and stacked bar charts. This section provides insights into key performance indicators, Also highlights the effectiveness of performance management ini..

This section offers a detailed view of employee sentiment throug..



# HR Dashboard

In this section, the visuali..

In the Salary Structure section, the HR sheds light on employee compensation and its distribution throughout the organization for various dimention and age group

Utilizing visually appealing Tables, bar chart and stacked bar charts. This section provides insights into key performance indicators, Also highlights the effectiveness of performance management ini..

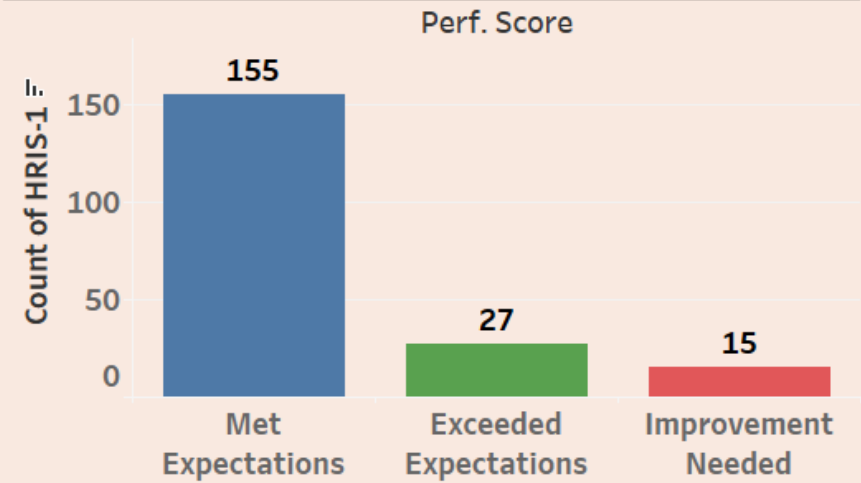
This section offers a detailed view of employee sentiment through sentiment analysis and satisfaction trend visualizations.

This section provides insights ..

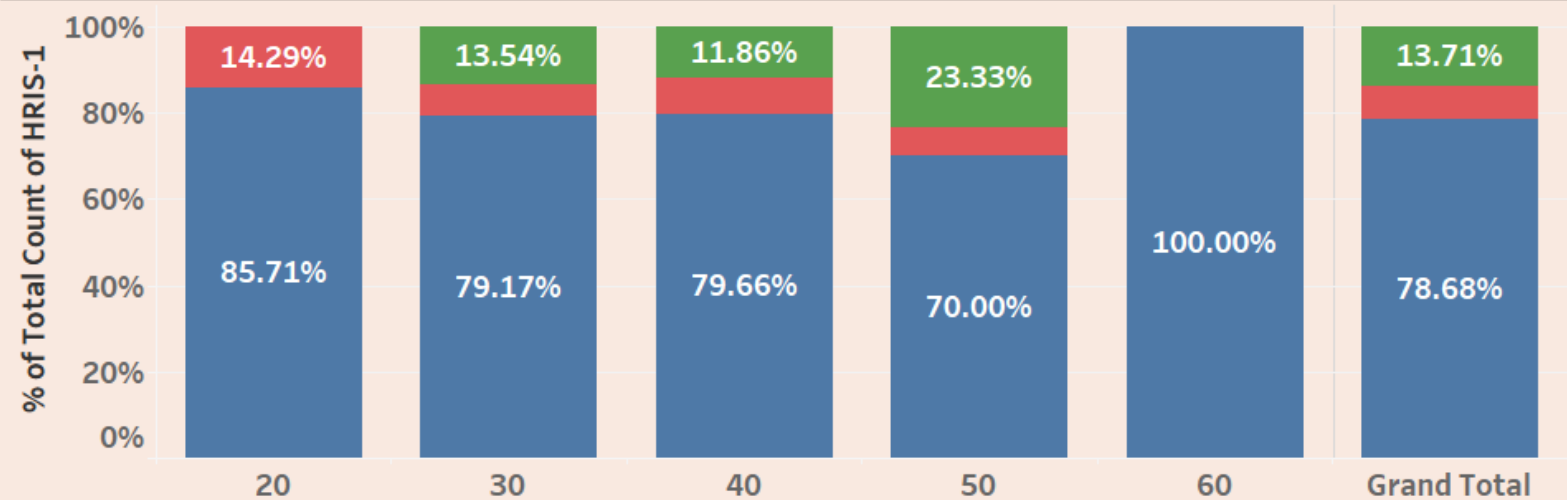
Termination type (group)  
Active

## Performance Result

Performance distribution



Performance by Age



Dimention select  
Marital status

Performance (Total)

| Dimention control | Met Expectations | Exceeded Expectations | Improvement Needed | Grand Total |
|-------------------|------------------|-----------------------|--------------------|-------------|
| Single            | 77               | 14                    | 6                  | 97          |
| Married           | 59               | 7                     | 6                  | 72          |

Performance (%)

| Dimention control | Met Expectations | Exceeded Expectations | Improvement Needed | Grand Total |
|-------------------|------------------|-----------------------|--------------------|-------------|
| Single            | 79.38%           | 14.43%                | 6.19%              | 100.00%     |
| Married           | 81.94%           | 9.72%                 | 8.33%              | 100.00%     |

# HR Dashboard

In the Salary Structure section, the HR sheds light on employee com..

Utilizing visually appealing Tables, bar chart and stacked bar charts. This section provides insights into key performance indicators, Also highlights the effectiveness of performance management ini..

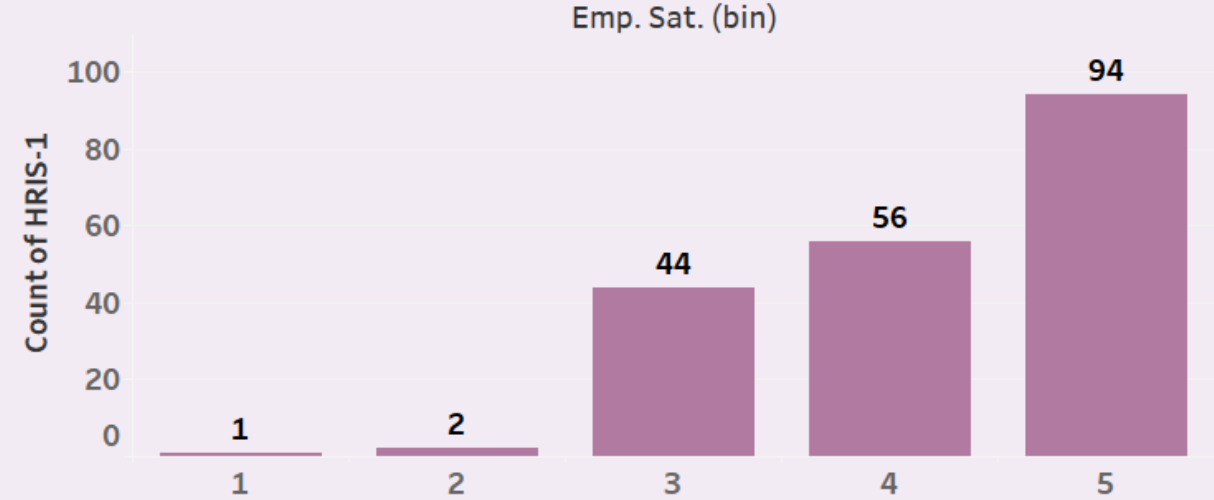
This section offers a detailed view of employee sentiment through sentiment analysis and satisfaction trend visualizations.

This section provides insights into employee turnover rates and reasons for attrition. Also This section facilitates proactive talent retention strategies and aids in developing a deeper unders..

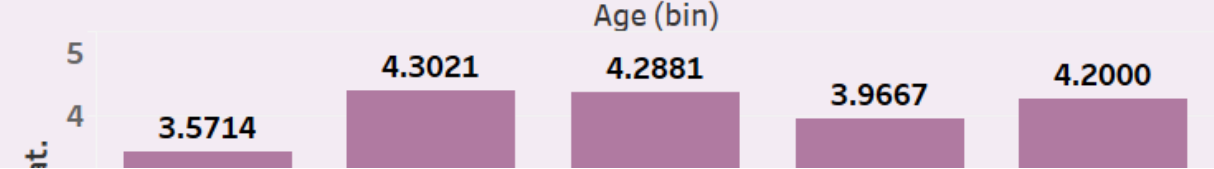
## Satisfaction scores

Dimention select  
Dept

### Employee satisfaction



### Emp. sat. by Age



### Employee satisfaction survey



# HR Dashboard

In the Salary Structure section, the HR sheds light on employee com..

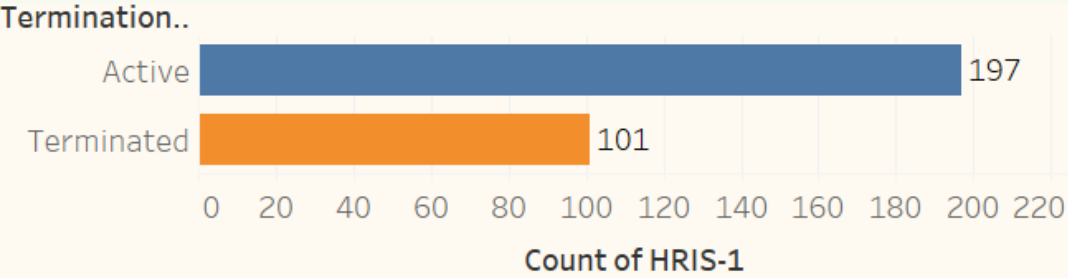
Utilizing visually appealing Tables, bar chart and stacked bar charts. This section provides insights into key performance indicators, Also highlights the effectiveness of performance management ini..

This section offers a detailed view of employee sentiment through sentiment analysis and satisfaction trend visualizations.

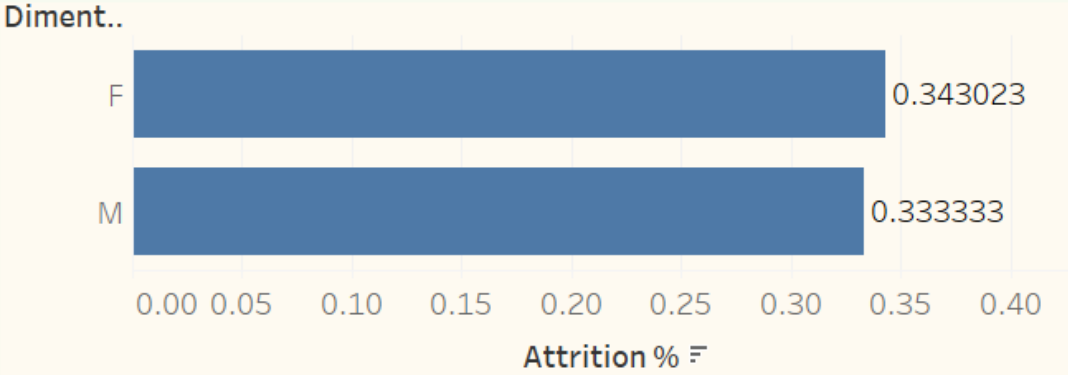
This section provides insights into employee turnover rates and reasons for attrition. Also This section facilitates proactive talent retention strategies and aids in developing a deeper unders..

Dimention select  
Gender

Attrition of employee



Attrition %



## Attrition

Attrition reason

