

Cucumber Report

07-Oct-2024, 11:12:52 AM

Start : Oct 07, 11:11:43.175 AM

End : Oct 07, 11:12:52.541 AM

Duration : 1 m 9.366 s

Features

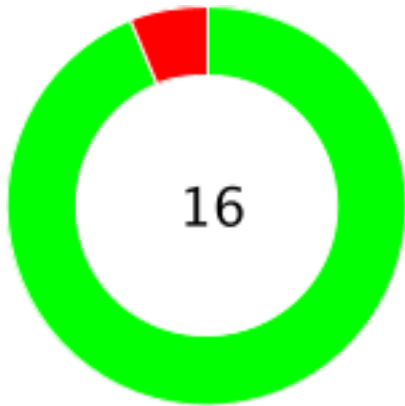
Scenarios

Steps

PASSED - 0
FAILED - 1
SKIPPED - 0

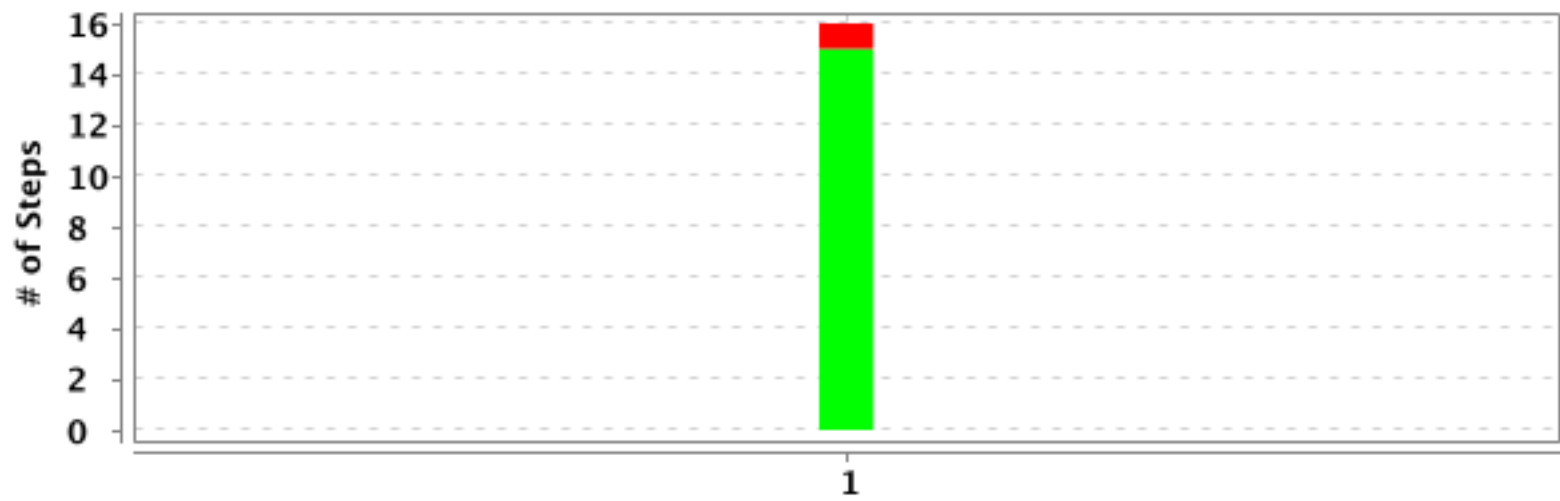
PASSED - 0
FAILED - 1
SKIPPED - 0

PASSED - 15
FAILED - 1
SKIPPED - 0







#	Feature Name	T	P	F	S	Duration
1	<u>add field feature</u>	1	0	1	0	1 m 9.366 s

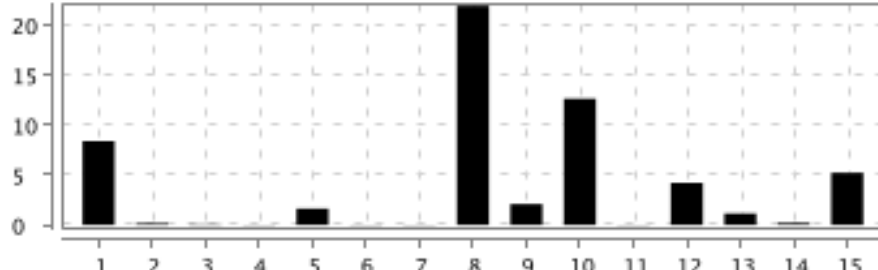
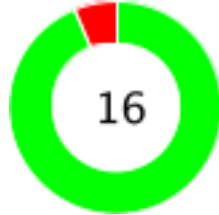


#	Feature Name	Scenario Name	T	P	F	S	Duration
1	<u>add field feature</u>	<u>verify edit farm</u>	16	15	1	0	1 m 9.363 s

(F)- add field feature

FAILED	DURATION - 1 m 9.366 s	Scenarios		Steps	
/ 11:11:43.175 AM // 11:12:52.541 AM /		Total - 1	1	Total - 16	16
		Pass - 0		Pass - 15	
		Fail - 1		Fail - 1	
		Skip - 0		Skip - 0	

(S)- verify edit farm

<div>FAILED</div> <div>DURATION - 1 m 9.363 s</div>		<div></div>	<div>Steps</div> <div>Total - 16</div> <div>Pass - 15</div> <div>Fail - 1</div> <div>Skip - 0</div>	<div></div>
<div>/ 11:11:43.178 AM // 11:12:52.541 AM /</div>				
<div>add field feature</div>				
<div>@EditFarm</div>				

#	Step / Hook Details	Status	Duration
1	Given I am login page	PASSED	8.380 s
2	When I enter email address	PASSED	0.170 s
3	And I enter password	PASSED	0.053 s
4	And click on login button	PASSED	0.049 s
5	Then I should see select account modal	PASSED	1.625 s
6	When I select buyer admin radio button	PASSED	0.045 s
7	And I click on select account	PASSED	0.043 s
8	Then I should see home page	PASSED	21.924 s
9	When I expand sandy setup link	PASSED	2.085 s
10	And I click on "Farm setup" link	PASSED	12.635 s
11	Then I should see "Farm setup" page	PASSED	0.038 s
12	When I click on edit button for farm name as "##Test_Onb"	PASSED	4.207 s
13	Then I should see edit farm "Edit Farm" page title	PASSED	1.141 s
14	When I update farm name as "##Test_Onb"	PASSED	0.191 s
15	And I click on save button from edit farm page	PASSED	5.220 s

#	Step / Hook Details	Status	Duration
16	<p>Then I should see "Farm Updated Successfully." success message for edit farm</p> <pre>org.openqa.selenium.NoSuchElementException: no such element: Unable to locate element: {"method":"xpath","selector":"//div[text()='Farm Updated Successfully.']} (Session info: chrome=129.0.6668.90) For documentation on this error, please visit: https://www.selenium.dev/documentation/webdriver/troubleshooting/errors#no-such-element-exception Build info: version: '4.11.0', revision: '040bc5406b' System info: os.name: 'Mac OS X', os.arch: 'aarch64', os.version: '13.0.1', java.version: '11.0.24' Driver info: org.openqa.selenium.chrome.ChromeDriver Command: [abe4aebd3c58dee0fbb1078d6d39655f, findElement {using=xpath, value=//div[text()='Farm Updated Successfully.'}] Capabilities {acceptInsecureCerts: false, browserName: chrome, browserVersion: 129.0.6668.90, chrome: {chromedriverVersion: 129.0.6668.89 (951c0b97221f..., userDataDir: /var/folders/dk/_z_9f90d7gb...}, fedcm:accounts: true, goog:chromeOptions: {debuggerAddress: localhost:64172}, networkConnectionEnabled: false, pageLoadStrategy: normal, platformName: mac, proxy: Proxy(), se:cdp: ws://localhost:64172/devtoo..., se:cdpVersion: 129.0.6668.90, setWindowRect: true, strictFileInteractability: false, timeouts: {implicit: 0, pageLoad: 300000, script: 30000}, unhandledPromptBehavior: dismiss and notify, webauthn:extension:credBlob: true, webauthn:extension:largeBlob: true, webauthn:extension:minPinLength: true, webauthn:extension:prf: true, webauthn:virtualAuthenticators: true} Session ID: abe4aebd3c58dee0fbb1078d6d39655f at java.base/jdk.internal.reflect.NativeConstructorAccessorImpl.newInstance0(Native Method) at java.base/jdk.internal.reflect.NativeConstructorAccessorImpl.newInstance(NativeConstructorAccessorImpl.java:62) at java.base/jdk.internal.reflect.DelegatingConstructorAccessorImpl.newInstance(DelegatingConstructorAccessorImpl.java:45) at java.base/java.lang.reflect.Constructor.newInstance(Constructor.java:490) at org.openqa.selenium.remote.codec.w3c.W3CHttpResponseCodec.createException(W3CHttpResponseCodec.java:200) at org.openqa.selenium.remote.codec.w3c.W3CHttpResponseCodec.decode(W3CHttpResponseCodec.java:133) at org.openqa.selenium.remote.codec.w3c.W3CHttpResponseCodec.decode(W3CHttpResponseCodec.java:52) at org.openqa.selenium.remote.HttpCommandExecutor.execute(HttpCommandExecutor.java:191) at org.openqa.selenium.remote.service.DriverCommandExecutor.invokeExecute(DriverCommandExecutor.java:196) at org.openqa.selenium.remote.service.DriverCommandExecutor.execute(DriverCommandExecutor.java:171) at org.openqa.selenium.remote.RemoteWebDriver.execute(RemoteWebDriver.java:518) at org.openqa.selenium.remote.ElementLocation\$ElementFinder\$2.findElement(ElementLocation.java:165) at org.openqa.selenium.remote.ElementLocation.findElement(ElementLocation.java:59) at org.openqa.selenium.remote.RemoteWebDriver.findElement(RemoteWebDriver.java:355) at org.openqa.selenium.remote.RemoteWebDriver.findElement(RemoteWebDriver.java:349) at org.openqa.selenium.support.pagefactory.DefaultElementLocator.findElement(DefaultElementLocator.java:68) at org.openqa.selenium.support.pagefactory.internal.LocatingElementHandler.invoke(LocatingElementHandler.java:38) at com.sun.proxy.\$Proxy30.getText(Unknown Source) at webApp.pages.EditFarmPage.getSuccessMessage(EditFarmPage.java:42) at webApp.stepDefinitions.EditFarmPageStepDefinition.iShouldSeeSuccessMessageForEditFarm(EditFarmPageStepDefinition.java:37) at ?.I should see "Farm Updated Successfully." success message for edit farm(file:///Users/vivekkumarsharma/Downloads/AGV1/src/test/resources/webApp/farm_setup.feature:65) * Not displayable characters are replaced by '?'. </pre>	FAILED	7.450 s