

Credit Card Customer Report

Q4

Q3

Q2

Q1

Week_Start_Date

All

Total Revenue

56.5M

Total Interest

8M

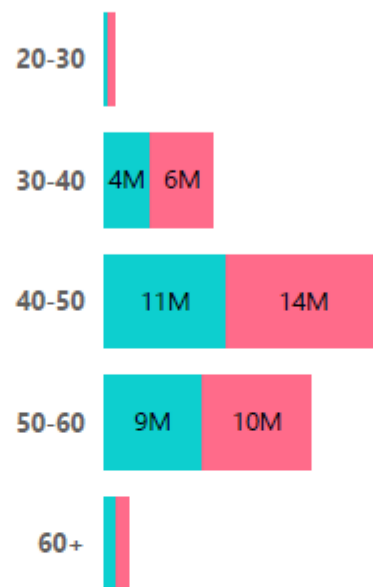
Total Income

588M

CSS

3.19

Age Group



M

30.9M

F

25.6M

Low

Med

High

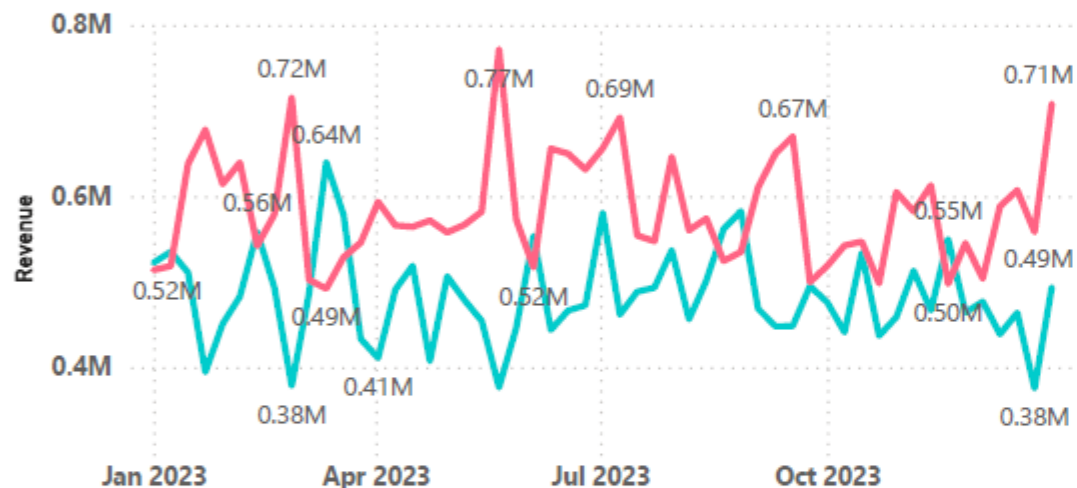
Gold

Silver

Blue

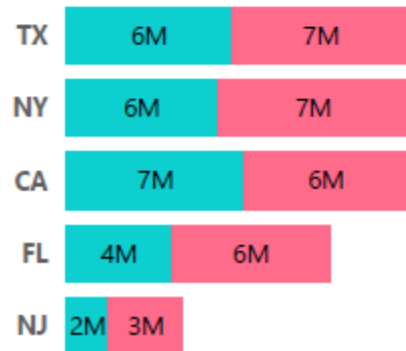
Platinum

Revenue vs Gender

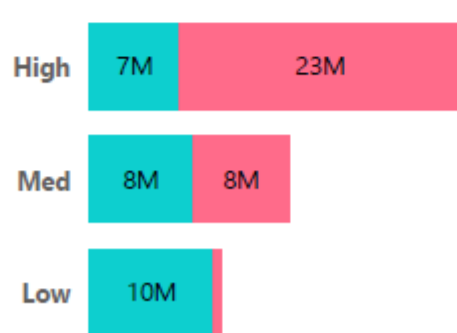


Customer_Job	Revenue	Sum of Total_Trans_Amt	Sum Of Income
Retirees	46,17,448.2	36,89,646	4,96,19,308
Blue-collar	70,40,606.4	56,02,930	7,35,16,911
Selfemployeed	85,42,826.4	66,40,301	7,76,59,931
Govt	83,35,533.8	67,01,573	9,08,34,727
White-collar	1,02,83,123.9	83,59,688	10,56,18,475
Businessman	1,76,97,472.0	1,45,38,883	19,03,50,431
Total	5,65,17,010.8	4,55,33,021	58,75,99,783

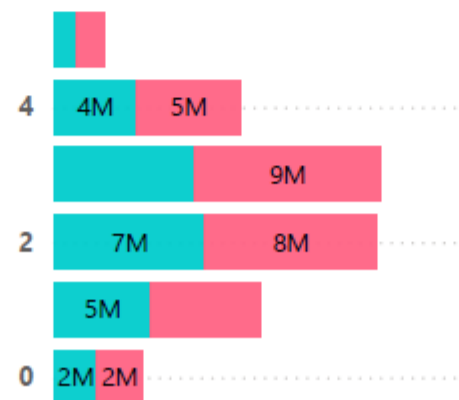
Top 5 States



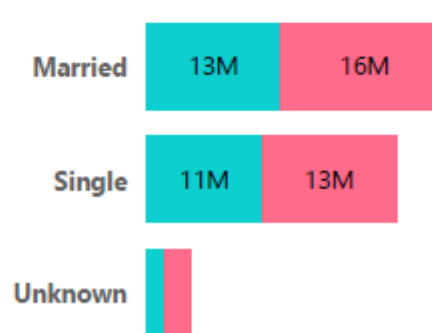
Salary Group



Dependent Count



Marital Status



Education Level

