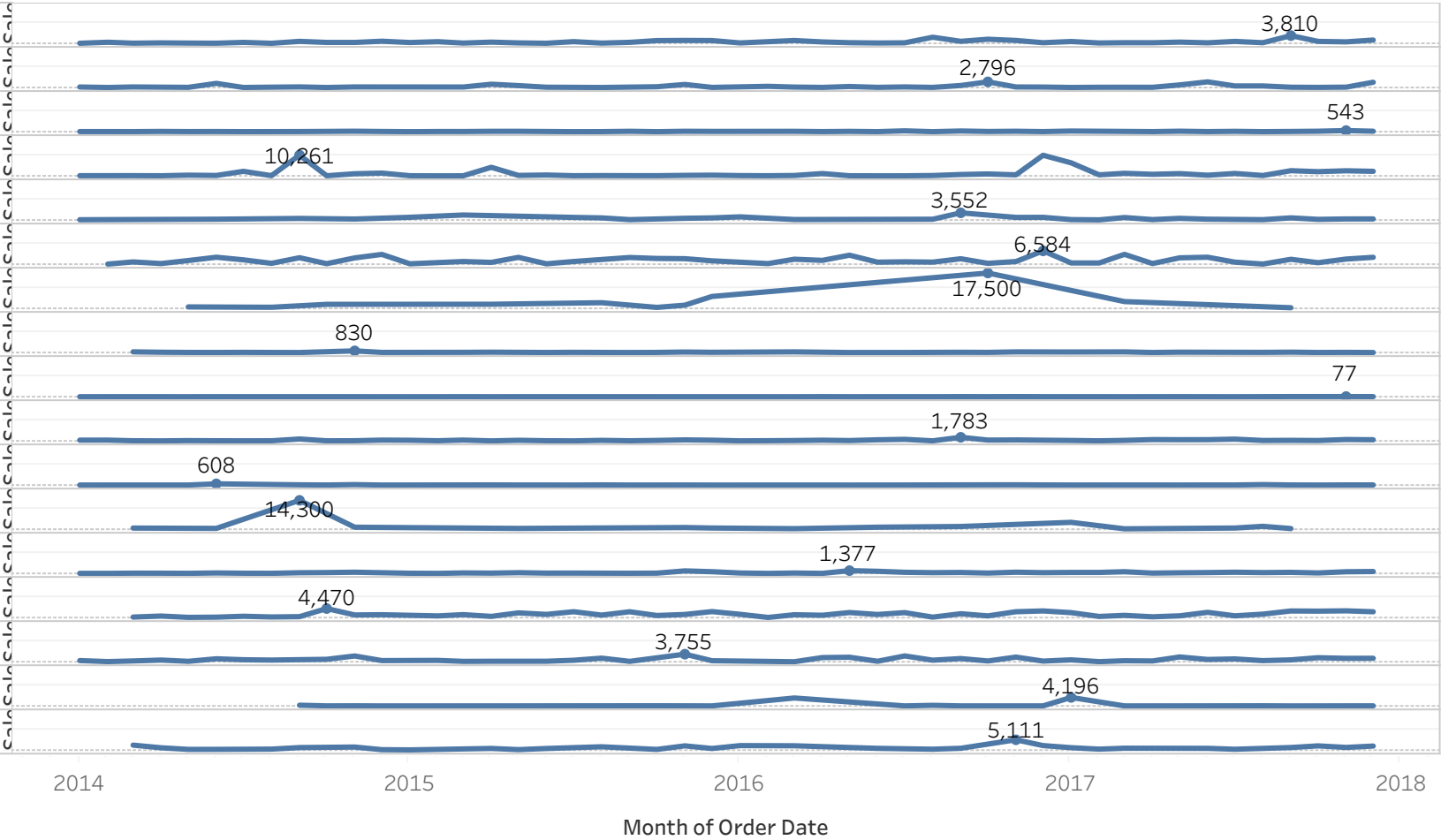
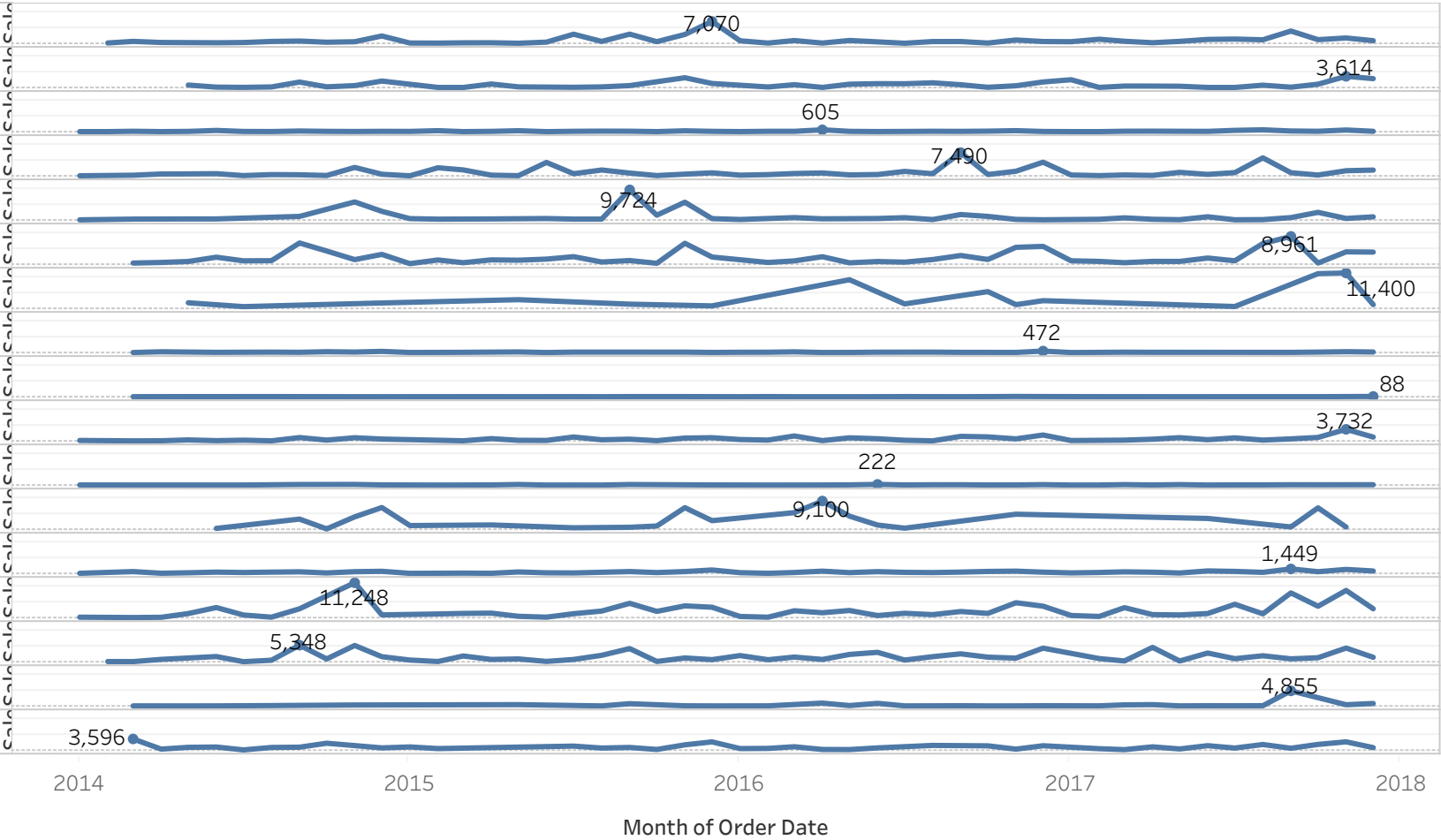


Central Cat wise monthly sales



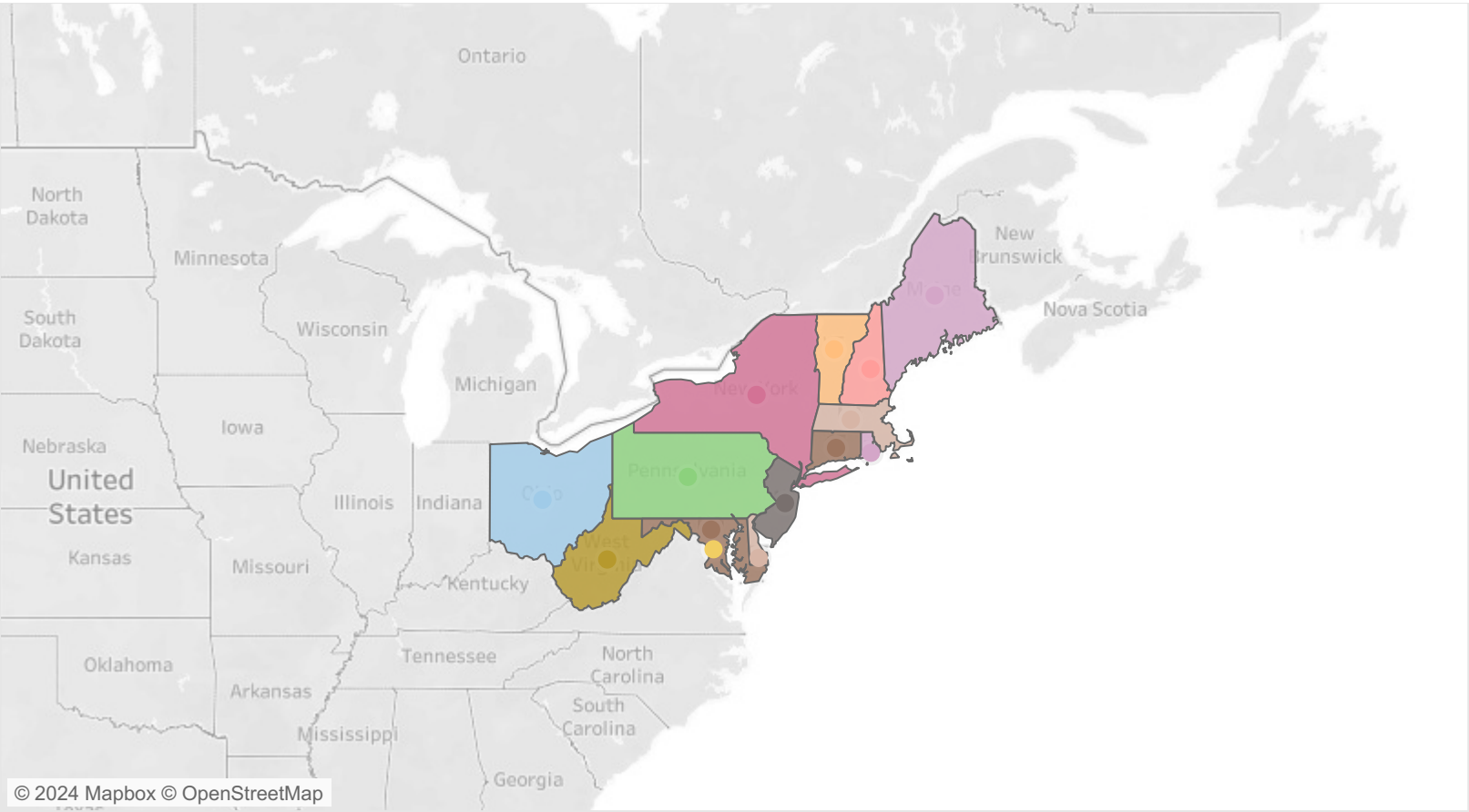
Cat wise monthly sales Eastern



<i>Region - (primary)East</i>	
Avg Sales/order	484
Count of Orders	2,848
No. of cust	674
No. of product sales	1,422
Total Sales	678,781

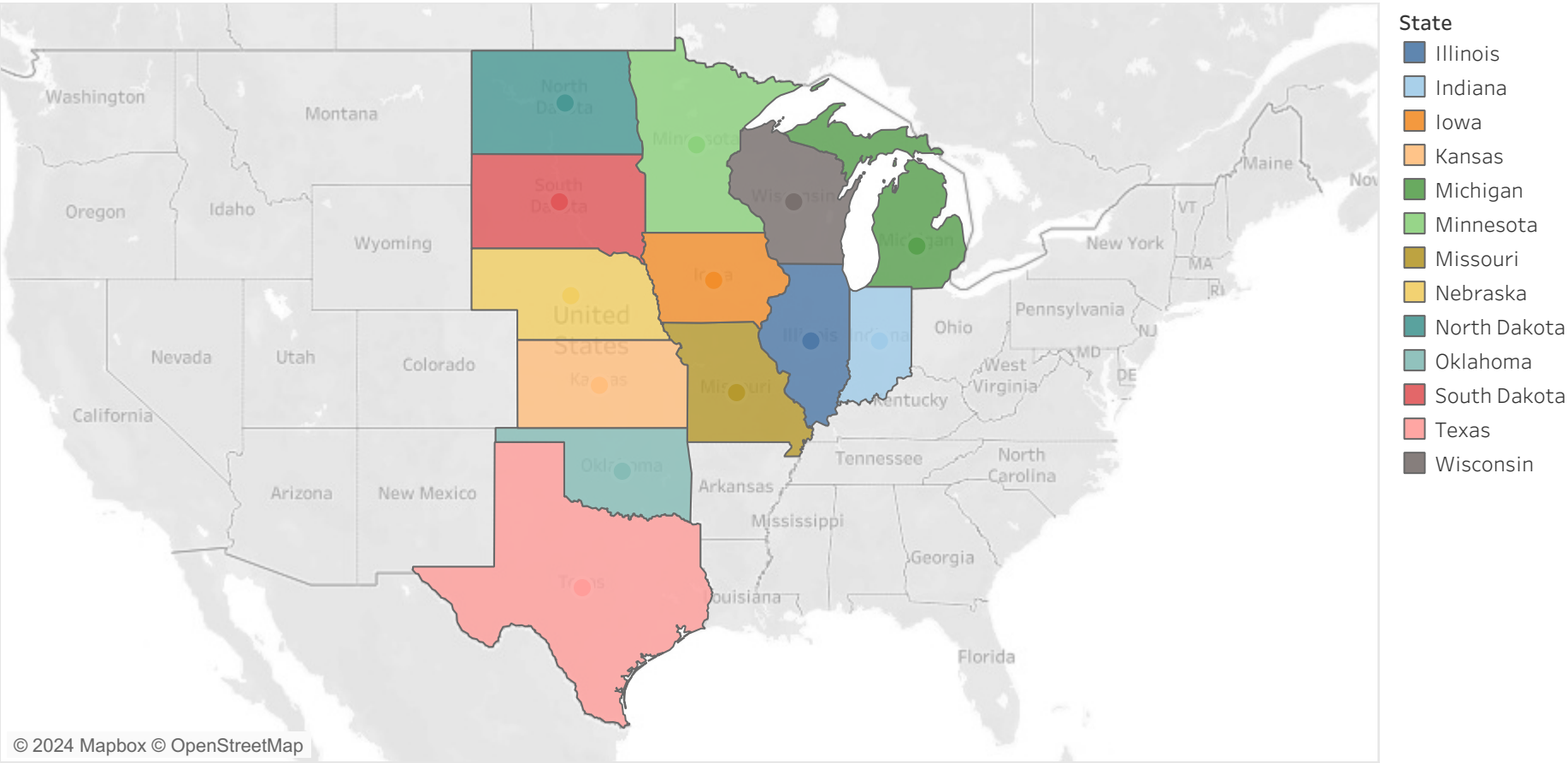
<i>Region - Secondary (Central)</i>	
Avg Sales/order	427
Count of Orders	2,323
No. of cust	629
No. of product sales	1,310
Total Sales	501,240

Eastern states



- State
- Connecticut
  - Delaware
  - District of Columbia
  - Maine
  - Maryland
  - Massachusetts
  - New Hampshire
  - New Jersey
  - New York
  - Ohio
  - Pennsylvania
  - Rhode Island
  - Vermont
  - West Virginia

Central states



## Sales Cat wise -Eastern

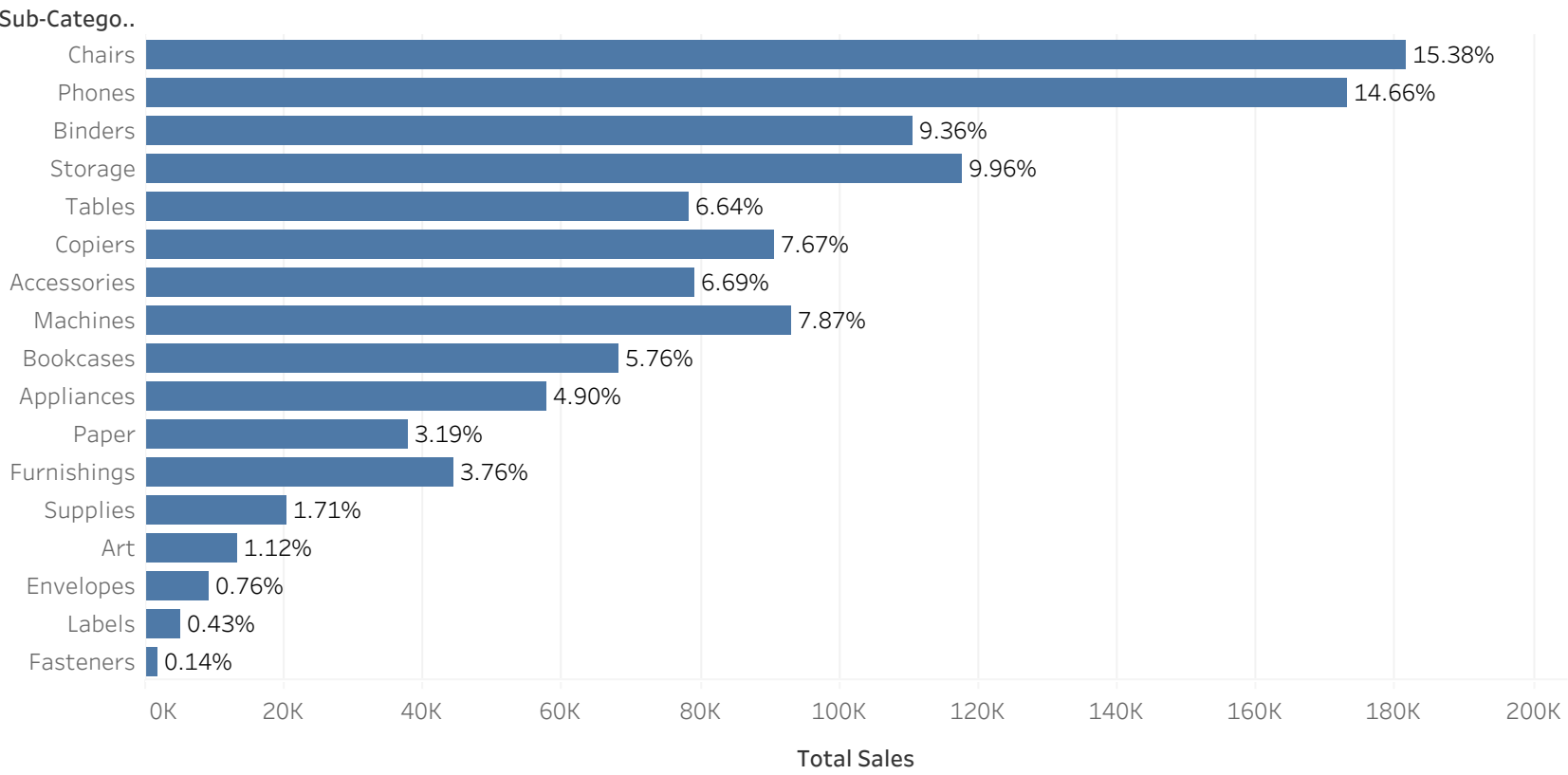
Sub-Category	Total Sales	Min Sales	Max Sales
Accessories	45,033	3	2,310
Appliances	34,188	2	2,625
Art	7,486	2	289
Binders	53,498	1	4,355
Bookcases	43,819	35	4,405
Chairs	96,261	48	4,416
Copiers	53,219	480	11,200
Envelopes	4,376	2	362
Fasteners	820	1	41
Furnishings	29,071	3	1,049
Labels	2,603	3	122
Machines	66,106	13	9,100
Paper	20,173	3	448
Phones	100,615	3	4,549
Storage	71,613	8	2,934
Supplies	10,760	3	4,664
Tables	39,140	27	2,065

## Sales Cat wise -Central

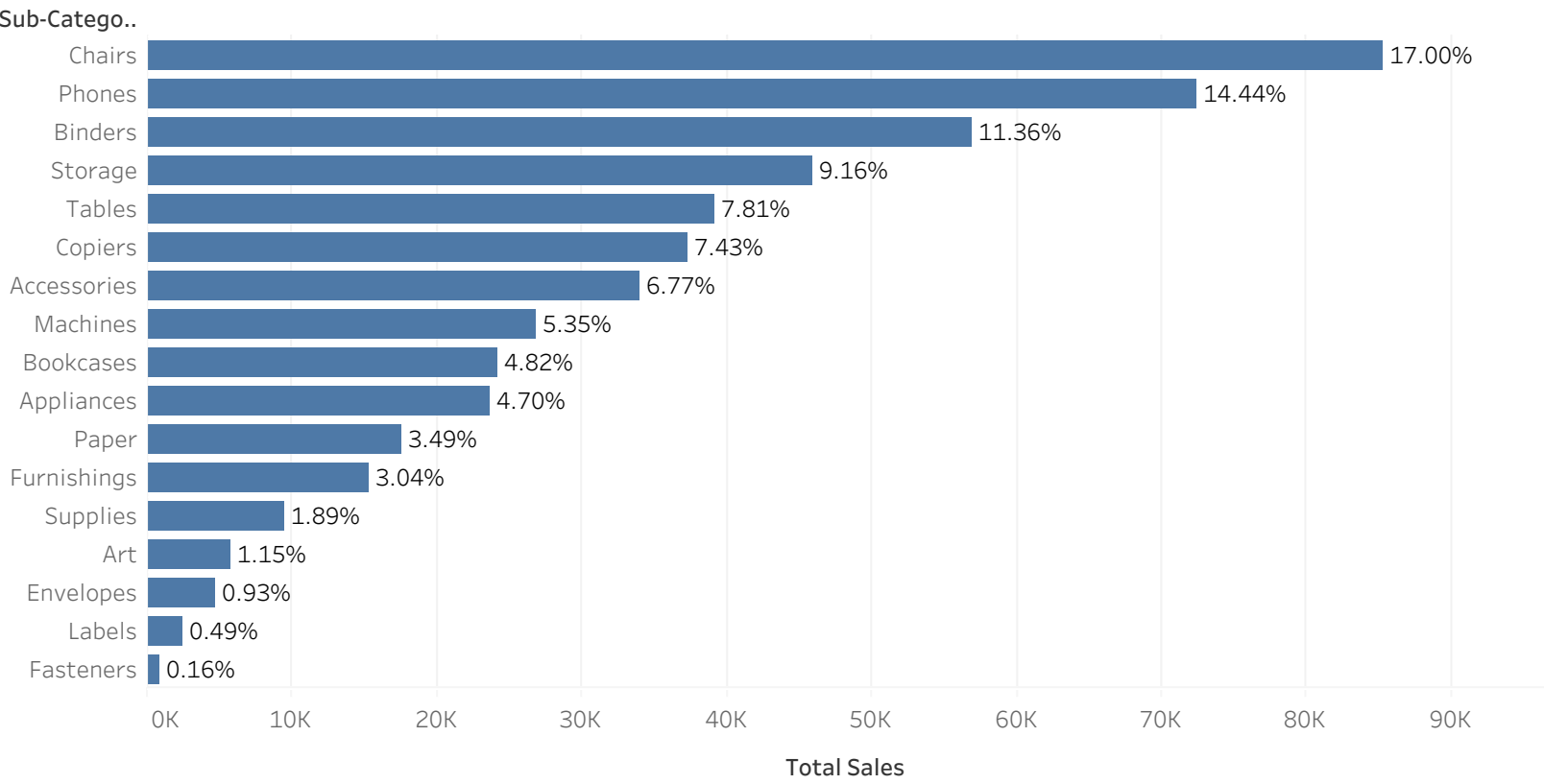
Sub-Category	Total Sales	Min Sales	Max Sales
Accessories	33,956	2	1,929
Appliances	23,582	0	2,405
Art	5,765	1	210
Binders	56,923	1	9,893
Bookcases	24,157	68	2,396
Chairs	85,231	27	3,505
Copiers	37,260	320	17,500
Envelopes	4,637	2	605
Fasteners	778	2	58
Furnishings	15,254	2	1,336
Labels	2,451	2	492
Machines	26,797	84	8,160
Paper	17,492	4	629
Phones	72,403	6	2,736
Storage	45,930	9	1,555
Supplies	9,467	2	4,164
Tables	39,155	67	2,679



# Eastern %sales



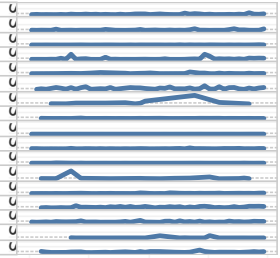
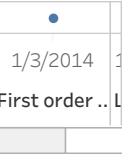
# Central %sales



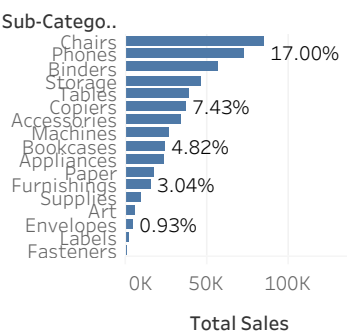
Order dates

	
1/3/2014	12/30/2017
First order ..	Last order ..

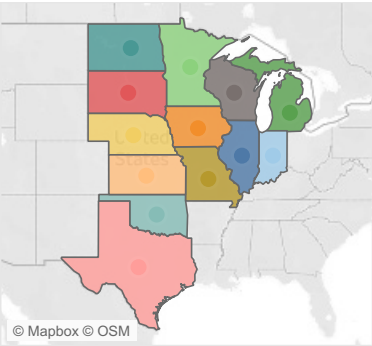
Order  
dates



2015 2017  
Month of Order Date



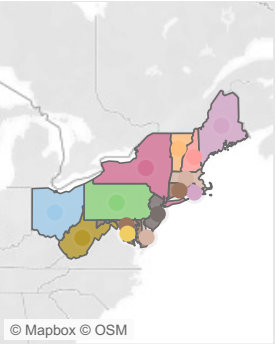
# Primary Region (East) vs Secondary Region (Central)



Sub-Category	Total S..	Min Sal..	Max Sa..
Accessories	33.956	2	1.929
Appliances	23.582	0	2.405
Art	5.765	1	210
Binders	56.923	1	9.893
Bookcases	24.157	68	2.396
Chairs	85.231	27	3.505
Copiers	37.260	320	17.500
Envelopes	4.637	2	605
Fasteners	778	2	58
Furnishinas	15.254	2	1.336
Labels	2.451	2	492
Machines	26.797	84	8.160
Paper	17.492	4	629
Phones	72.403	6	2.736
Storage	45.930	9	1.555
Supplies	9.467	2	4.164
Tables	39.155	67	2.679

Region - Secondary (Central)	
Avg Sale..	427
Count of..	2,323
No. of c..	629
No. of pr..	1,310
Total Sa..	501,240

Region - (primary)East	
Avg Sale..	484
Count of..	2,848
No. of c..	674
No. of pr..	1,422
Total Sa..	678,781



Sub-Category	Total Sal..	Min Sales	Max Sales
Accessories	45.033	3	2.310
Appliances	34.188	2	2.625
Art	7.486	2	289
Binders	53.498	1	4.355
Bookcases	43.819	35	4.405
Chairs	96.261	48	4.416
Copiers	53.219	480	11.200
Envelopes	4.376	2	362
Fasteners	820	1	41
Furnishinas	29.071	3	1.049
Labels	2.603	3	122
Machines	66.106	13	9.100
Paper	20.173	3	448
Phones	100.615	3	4.549
Storage	71.613	3	2.934
Supplies	10.760	3	4.664
Tables	39.140	27	2.065

