




































































BHAVESH TECH

| | |
|----------|-----|
| market | All |
| region | All |
| division | All |

Customers Net Sales Report

| Row Labels | net sale 2019 | net sale 2020 | net sale 2021 | 2020 vs 2021 |
|--------------------------|---------------|---------------|---------------|---|
| Acclaimed Stores | 1.4M | 2.9M | 10.9M |  378.08% |
| All-Out | | 0.2M | 0.8M |  495.70% |
| Amazon | 12.2M | 37.5M | 82.1M |  218.87% |
| Argos (Sainsbury's) | 0.4M | 0.7M | 2.3M |  305.98% |
| Atlas Stores | 0.2M | 0.7M | 3.2M |  470.34% |
| AtliQ e Store | 7.2M | 23.7M | 53.0M |  223.83% |
| AtliQ Exclusive | 9.6M | 17.7M | 61.1M |  345.77% |
| BestBuy | 0.9M | 1.8M | 6.3M |  356.08% |
| Boulanger | 0.2M | 0.8M | 4.1M |  492.93% |
| Chip 7 | 0.6M | 1.3M | 5.5M |  416.07% |
| Chiptec | | 0.4M | 3.0M |  722.03% |
| Control | 0.9M | 2.2M | 7.7M |  349.23% |
| Coolblue | 0.5M | 1.2M | 4.2M |  360.00% |
| Costco | 1.1M | 2.8M | 9.3M |  337.37% |
| Croma | 1.7M | 2.5M | 7.5M |  305.11% |
| Currys (Dixons Carphone) | 0.3M | 0.8M | 1.9M |  246.94% |
| Digimarket | 0.8M | 1.7M | 4.1M |  241.05% |
| Ebay | 2.6M | 6.3M | 15.2M |  242.16% |
| Electricalsara Stores | 0.1M | 0.6M | 1.9M |  285.96% |
| Electricalsbea Stores | | 0.1M | 0.7M |  504.64% |
| Electricalslance Stores | 0.1M | 0.7M | 2.3M |  313.34% |
| Electricalslytical | 1.8M | 2.6M | 11.9M |  457.50% |
| Electricalsocity | 2.3M | 3.5M | 12.4M |  358.75% |
| Electricalsquipo Stores | 0.2M | 0.7M | 3.6M |  535.32% |
| Elite | 0.4M | 0.8M | 4.1M |  495.52% |
| Elkjøp | 0.5M | 1.3M | 5.2M |  391.90% |
| Epic Stores | 0.4M | 0.9M | 4.2M |  446.06% |
| Euronics | 0.4M | 0.9M | 3.9M |  444.67% |
| Expert | 0.8M | 1.8M | 6.4M |  363.98% |
| Expression | 1.7M | 3.0M | 9.8M |  328.24% |
| Ezone | 1.5M | 2.0M | 7.9M |  391.62% |
| Flawless Stores | 0.1M | 0.5M | 1.8M |  396.28% |
| Flipkart | 2.9M | 8.3M | 19.3M |  231.03% |
| Fnac-Darty | 0.5M | 0.8M | 2.9M |  349.77% |
| Forward Stores | 0.6M | 1.5M | 4.1M |  271.97% |
| Girias | 1.5M | 2.1M | 8.7M |  419.29% |
| Info Stores | 0.1M | 0.5M | 1.8M |  384.09% |
| Insight | 0.4M | 1.0M | 2.8M |  271.84% |
| Integration Stores | | 0.2M | 1.4M |  887.19% |
| Leader | 4.7M | 6.0M | 18.8M |  314.81% |
| Logic Stores | 0.2M | 0.9M | 4.8M |  515.17% |
| Lotus | 1.5M | 2.1M | 8.1M |  382.61% |
| Neptune | 1.0M | 3.4M | 16.1M |  471.50% |
| Nomad Stores | 0.5M | 1.6M | 4.0M |  246.89% |

BHAVESH TECH

| | | | | | |
|--------------------|--------------|---------------|---------------|---|----------------|
| Notebillig | 0.2M | 0.4M | 1.1M |  | 287.39% |
| Nova | | 0.0M | 0.4M |  | 2664.92% |
| Novus | 1.9M | 3.7M | 9.9M |  | 264.20% |
| Otto | 0.3M | 0.4M | 1.2M |  | 298.58% |
| Premium Stores | 0.5M | 1.1M | 3.9M |  | 353.09% |
| Propel | 1.6M | 2.5M | 10.8M |  | 440.64% |
| Radio Popular | 0.5M | 1.5M | 5.3M |  | 362.56% |
| Radio Shack | 0.8M | 1.7M | 5.4M |  | 311.51% |
| Reliance Digital | 1.6M | 2.6M | 9.7M |  | 377.90% |
| Relief | 0.4M | 1.0M | 4.1M |  | 403.57% |
| Sage | 4.8M | 6.4M | 20.7M |  | 321.52% |
| Saturn | 0.2M | 0.4M | 1.2M |  | 310.46% |
| Sorefoz | 0.6M | 1.1M | 4.7M |  | 433.63% |
| Sound | 0.6M | 1.7M | 4.4M |  | 260.26% |
| Staples | 1.2M | 2.9M | 8.8M |  | 306.95% |
| Surface Stores | 0.1M | 0.5M | 2.1M |  | 398.80% |
| Synthetic | 1.9M | 4.4M | 12.2M |  | 275.98% |
| Taobao | 0.2M | 1.3M | 3.3M |  | 248.66% |
| UniEuro | 0.6M | 1.6M | 7.3M |  | 457.03% |
| Vijay Sales | 1.7M | 2.1M | 8.5M |  | 397.78% |
| Viveks | 1.6M | 2.2M | 7.8M |  | 348.10% |
| walmart | 1.3M | 2.6M | 9.7M |  | 370.45% |
| Zone | 0.3M | 1.6M | 5.3M |  | 336.20% |
| Grand Total | 87.5M | 196.7M | 598.9M | | 304.48% |