

Credit Card Transaction Report

F

M

Gold

Silver

Blue

Platinum

Revenue

57M

Total Interest

8M

Transaction Count

667K

Transaction Amount

46M

week start date

All

Q4

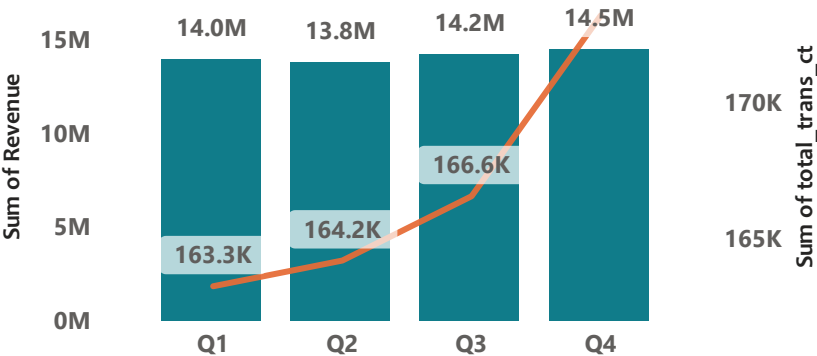
Q3

Q2

Q1

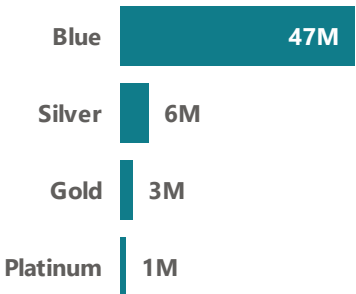
QTR Revenue and Total Transaction Cost

Sum of Revenue Sum of total_trans_ct

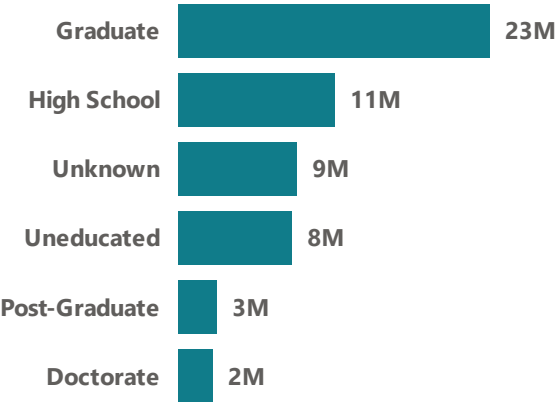


card_categor_v	Sum of Revenue	Sum of total_trans_amt	Sum of interest_earned
Blue	47188612	37840749	6614172.62
Gold	2533682	2091362	384755.16
Platinum	1135608	953314	161629.05
Silver	5659109	4647596	821922.98
Total	56517011	45533021	7982479.81

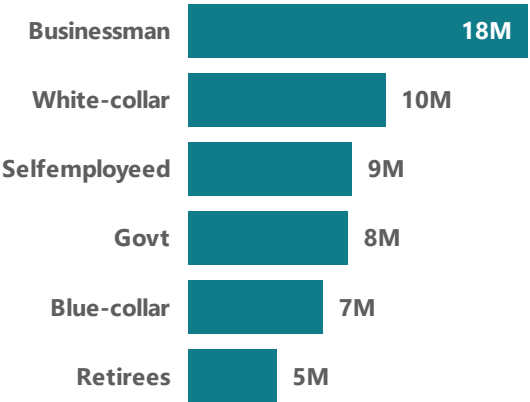
Revenue by Card Type



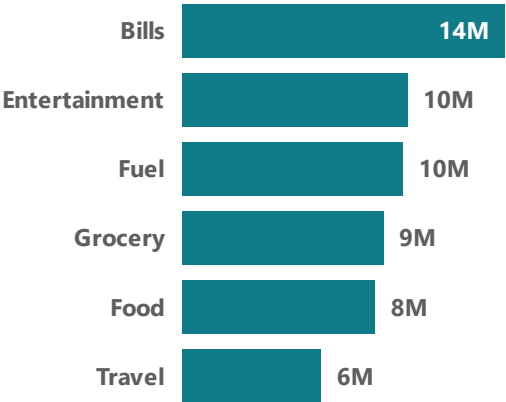
Revenue by Education Type



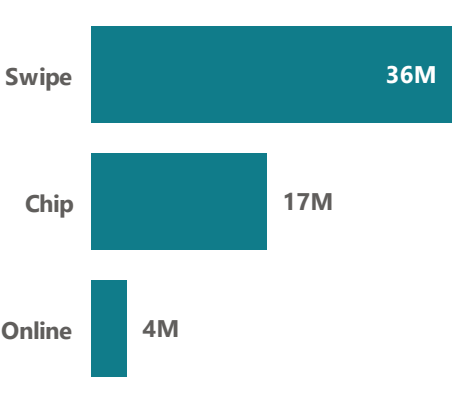
Revenue by Job Type



Revenue by Expenditure Type



Revenue by Card Use



Credit Card Customer Report

M

31M

F

26M

Q4

Q3

Q2

Q1

Revenue

57M

Total Interest

8M

Income

588M

CSS

3.19

week start date

All

Gold

Silver

Blue

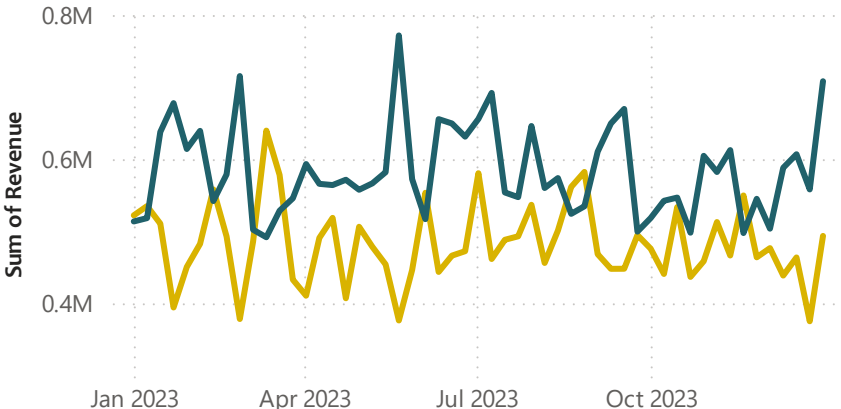
Platinum

Swipe

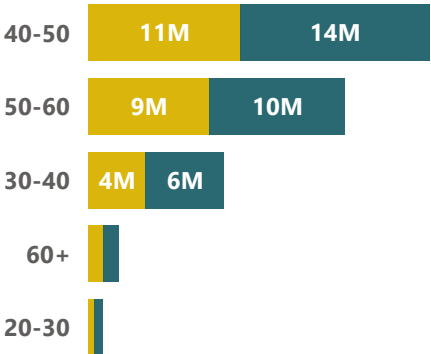
Online

Chip

Revenue by Week

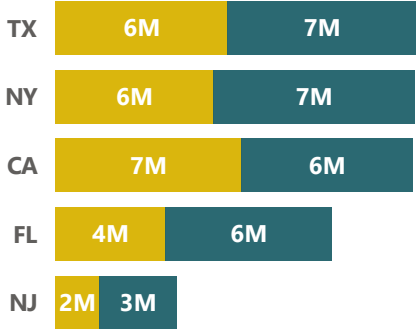


Revenue by Age Group

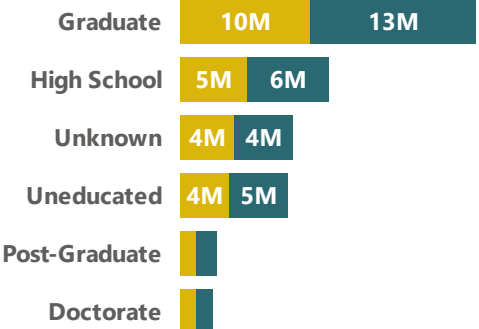


customer_job	Sum of Revenue	Sum of interest earned	Sum of income
White-collar	10283124	1464690.92	105618475
Selfemployee	8542826	1141510.40	77659931
Retirees	4617448	641692.22	49619308
Govt	8335534	1182230.84	90834727
Businessman	17697472	2584604.01	190350431
Blue-collar	7040606	967751.42	73516911
Total	56517011	7982479.81	587599783


Revenue by Top 5 States



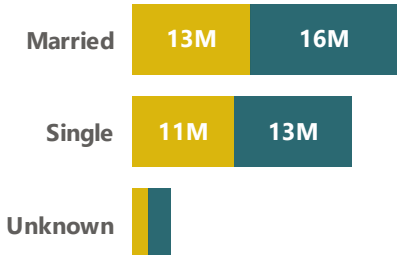
Revenue by Education Level



Revenue by Income Group



Revenue by Marital Status



Revenue by Dependent

