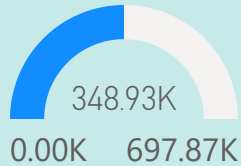


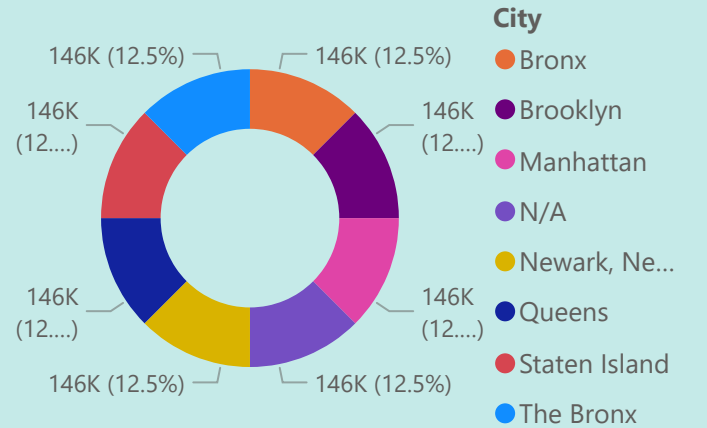
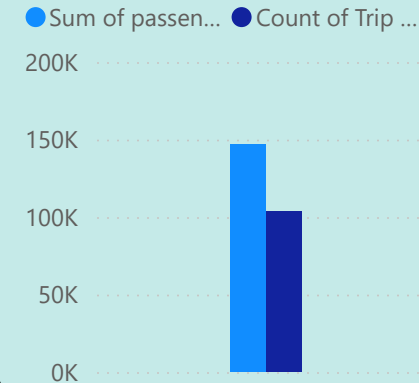
Data Analysis



Sum of passenger_count

- ☐ Bronx
- ☐ Brooklyn
- ☐ Manhattan
- ☐ N/A
- ☐ Newark, ...
- ☐ Queens
- ☐ Staten Isl...
- ☐ The Bronx

- ✓ ☐ 01-06-2024 00:10:...
- ✓ ☐ 01-06-2024 00:13:...
- ✓ ☐ 01-06-2024 00:16:...
- ✓ ☐ 01-06-2024 00:21:...
- ✓ ☐ 01-06-2024 00:22:...
- ✓ ☐ 01-06-2024 00:23:...
- ✓ ☐ 01-06-2024 00:23:...
- ✓ ☐ 01-06-2024 00:25:...



Location	Sum of trip_distance
Midwood	3,48,933.8
Morningside Heights	3,48,933.8
Morrisania/Melrose	3,48,933.8
Mott Haven/Port Morris	3,48,933.8
Mount Hope	3,48,933.8
Murray Hill	3,48,933.8
Murray Hill-Queens	3,48,933.8
NA	3,48,933.8
New Dorn /Midland Beach	3,48,933.8
Total	3,48,933.8

Location	Sum of passenger_count
Allerton/Pelham Gardens	146478
Alphabet City	146478
Arden Heights	146478
Arrochar/Fort Wadsworth	146478
Astoria	146478
Astoria Park	146478
Auburndale	146478
Baisley Park	146478
Bath Beach	146478
Total	146478

Sum of fare_amount	Location
13,48,291.45	Cambria Heights
13,48,291.45	Canarsie
13,48,291.45	Carroll Gardens
13,48,291.45	Central Harlem
13,48,291.45	Central Harlem North
13,48,291.45	Central Park
13,48,291.45	Charleston/Tottenville
13,48,291.45	Chinatown
13,48,291.45	City Island
13,48,291.45	Claremont/Bathgate
13,48,291.45	