

Super Store Sales Dashboard

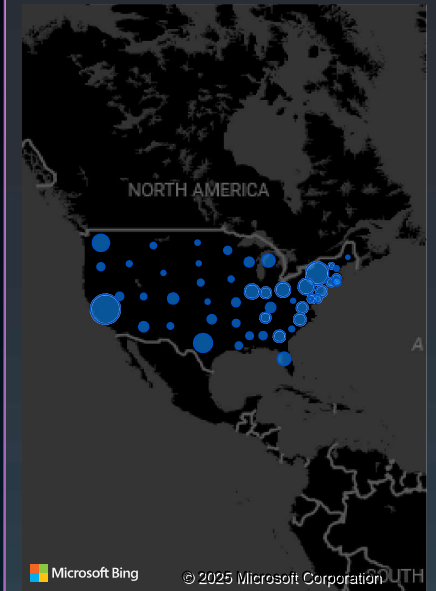
Central

East

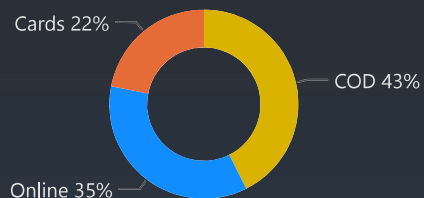
South

West

Sum of Sales and Sum of Profit by State



Sales by Payment Mode



Quantity

22K

Sales

1.57M

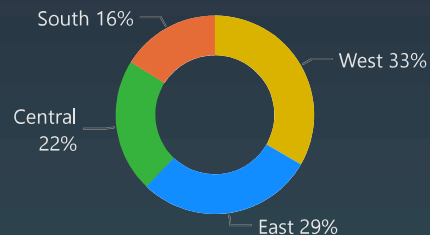
Profit

175K

Quantity

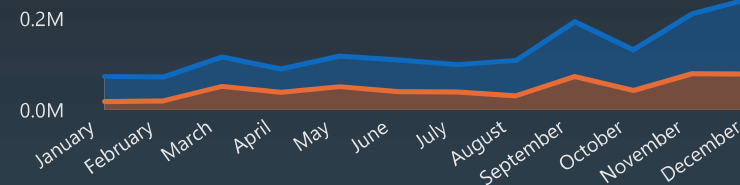
3.93

Sales by Region



Monthly Sales By YOY

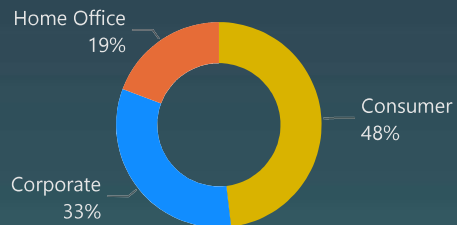
Year ● 2019 ● 2020



Sales by Ship Mode

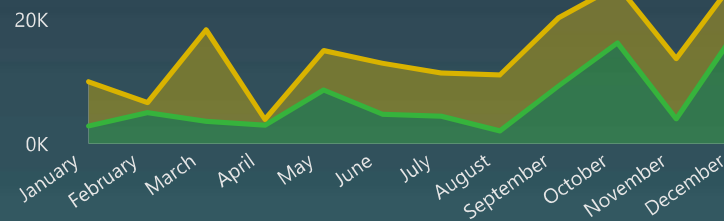


Sales by Segment




Monthly Profit By YOY

Year ● 2019 ● 2020



Sales by Category



Sales by SubCategory

