

# HR ANALYTICS DASHBOARD

Human Resources

Research & Development

Sales

Count of Employee

1470

Attrition Count

237

Attrition Rate

16.1%

Avg. Age of Employee

37


Avg. Income

6.50K

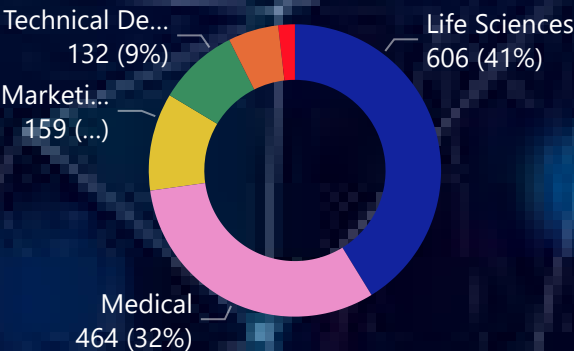
Avg. Yrs in Company

7.0

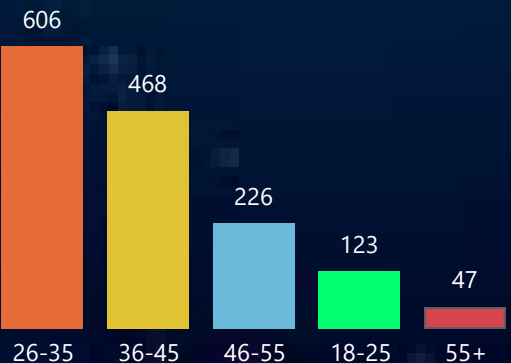
## Attrition by Gender



## Attrition by EducationField




## Attrition by Age



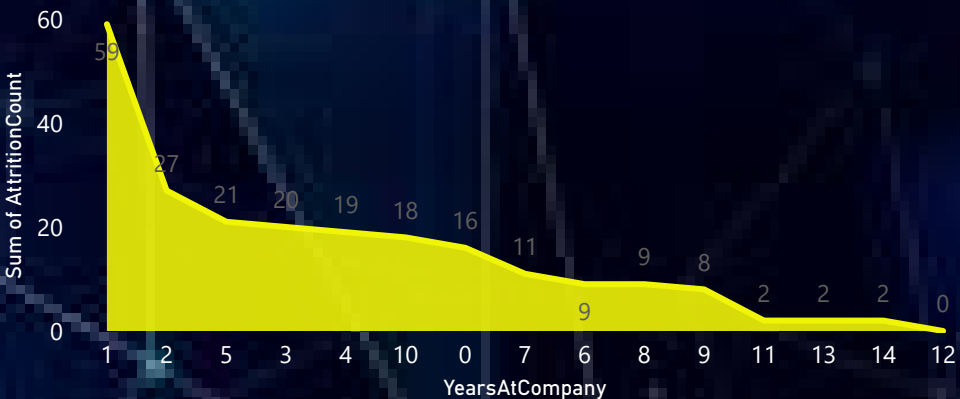
## JobRole

JobRole	1	2	3	4	Total
Healthcare Representative	2	2	1	4	9
Human Resources	5	2	3	2	12
Laboratory Technician	20	8	21	13	62
Manager	1	2	1	1	5
Manufacturing Director	2	2	4	2	10
Research Director	0	1	1	0	2
Research Scientist	13	10	15	9	47
Sales Executive	16	9	18	14	57
Sales Representative	7	10	9	7	33
Total	66	46	73	52	237

## Attrition by Salary



## Attrition Count by Years



## Attrition by Job Role

