

Credit Card Customer Report

Card_Category

All

Week_Start_Date

All

55M

Revenue

8M

Interest_Earned

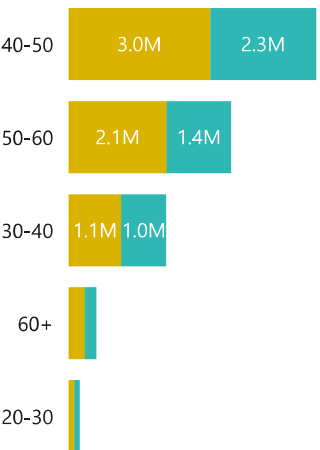
576M

Income

3.19

CSS

Age_Group



M

30M

F

25M

Q2

Q3

Q1

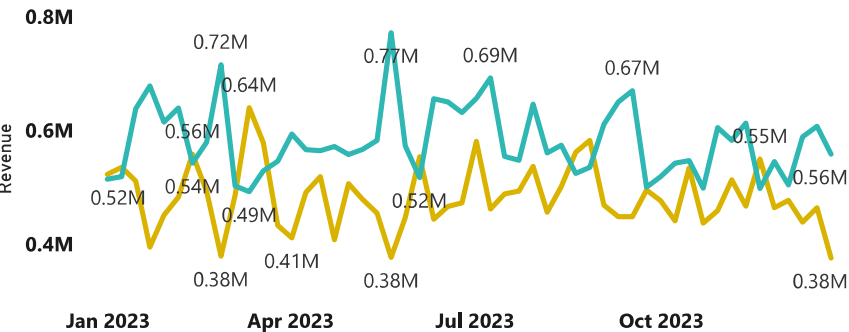
Q4

Low

Mid

High

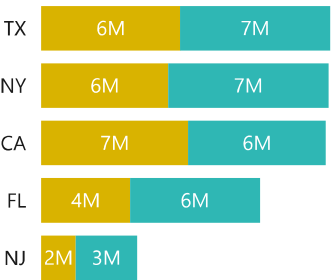
Revenue VS Gender



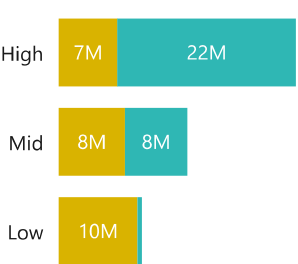
Customer_Job	Revenue	Total_Trans_Amt	Sum of Income
--------------	---------	-----------------	---------------

Retirees	4535184	3623120	48675030
Blue-collar	6904279	5488838	72262158
Govt	8111701	6507875	88773989
Selfemployed	8261758	6395026	75313288
White-collar	10114656	8221742	103930055
Businessman	17387832	14285412	186959919
Total	55315410	44522013	575914439

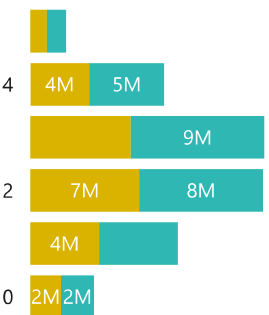
Top 5 State



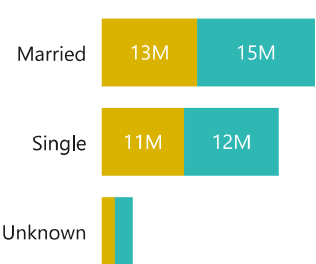
Salary



Department Count



Maritale Stutas



Educaton Level

