



Overview

Orders

Analysis

Revenue

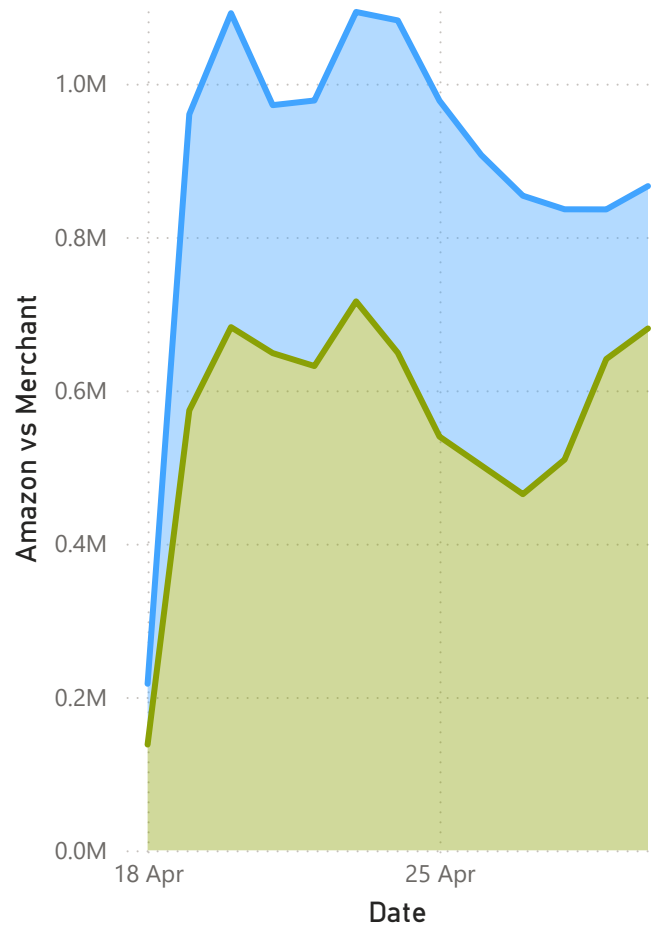
11.67M

Total Orders

20K

Amazon vs Merchant by Date and Delivery

Delivery ● Amazon ● Merchant



Filter

Date

18-04-2022

30-04-2022

Location

All

Category

All

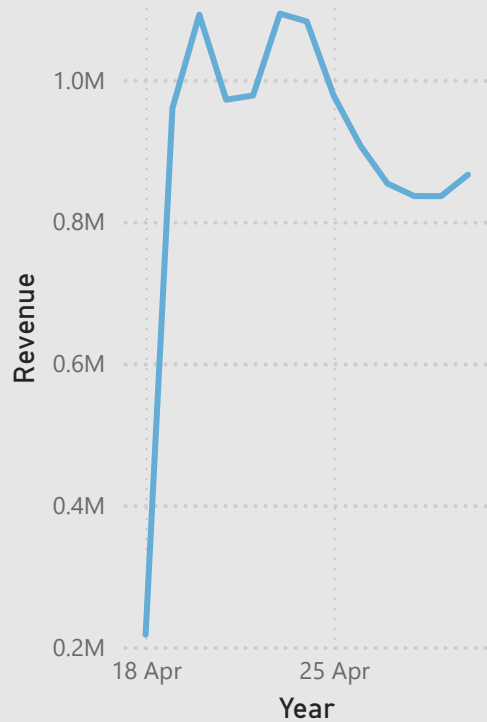
Status

All

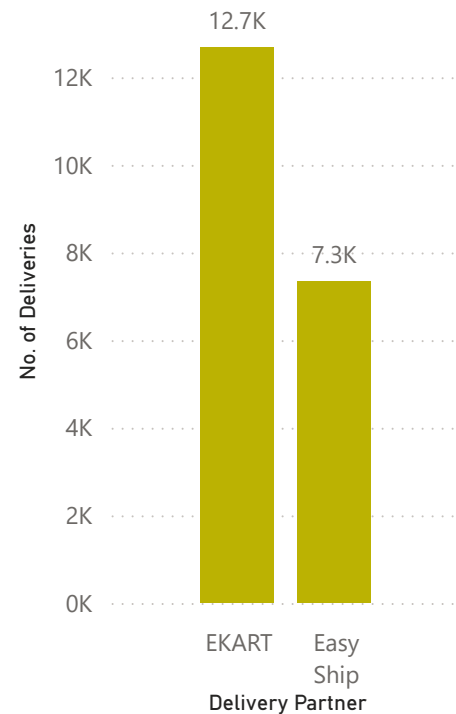
Fulfilment

All

Growth



Delivery Count



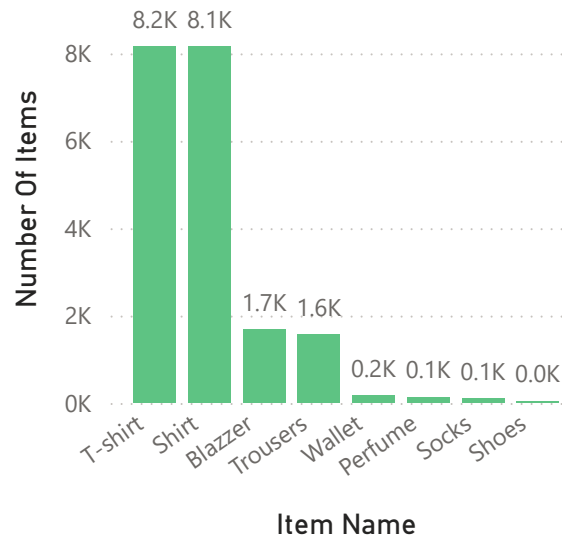


Overview

Orders

Analysis

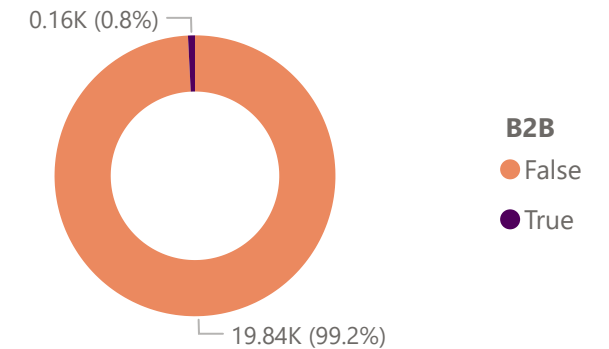
Item Scale



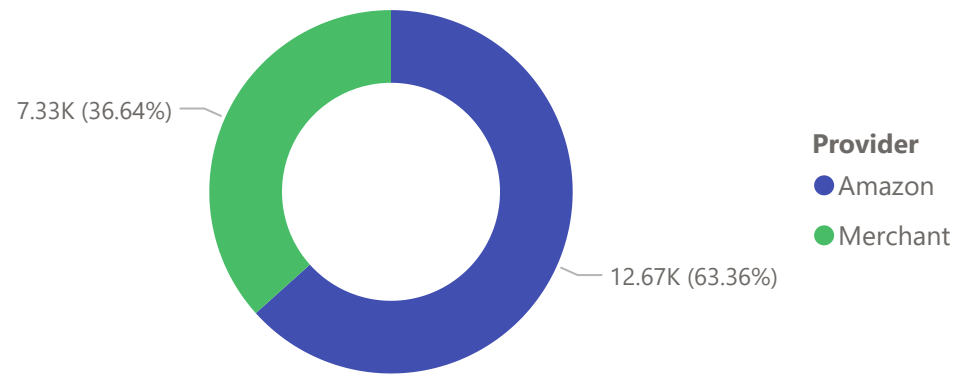
Courier Status Sum of Amount Sum of Qty

Courier Status	Sum of Amount	Sum of Qty
Shipped	1,06,60,580.00	17177
On the Way	5,37,455.01	1243
Cancelled	0.00	858
Unshipped	4,74,319.00	818
Total	1,16,72,354.01	20096

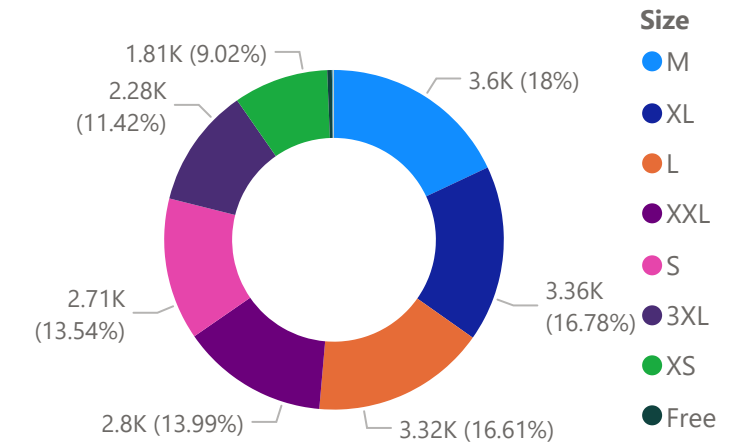
B2B order by B2B



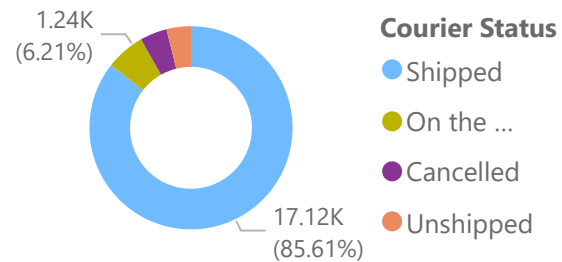
Fulfilment by Provider



Orders by Size



Delivery Status by Courier Status



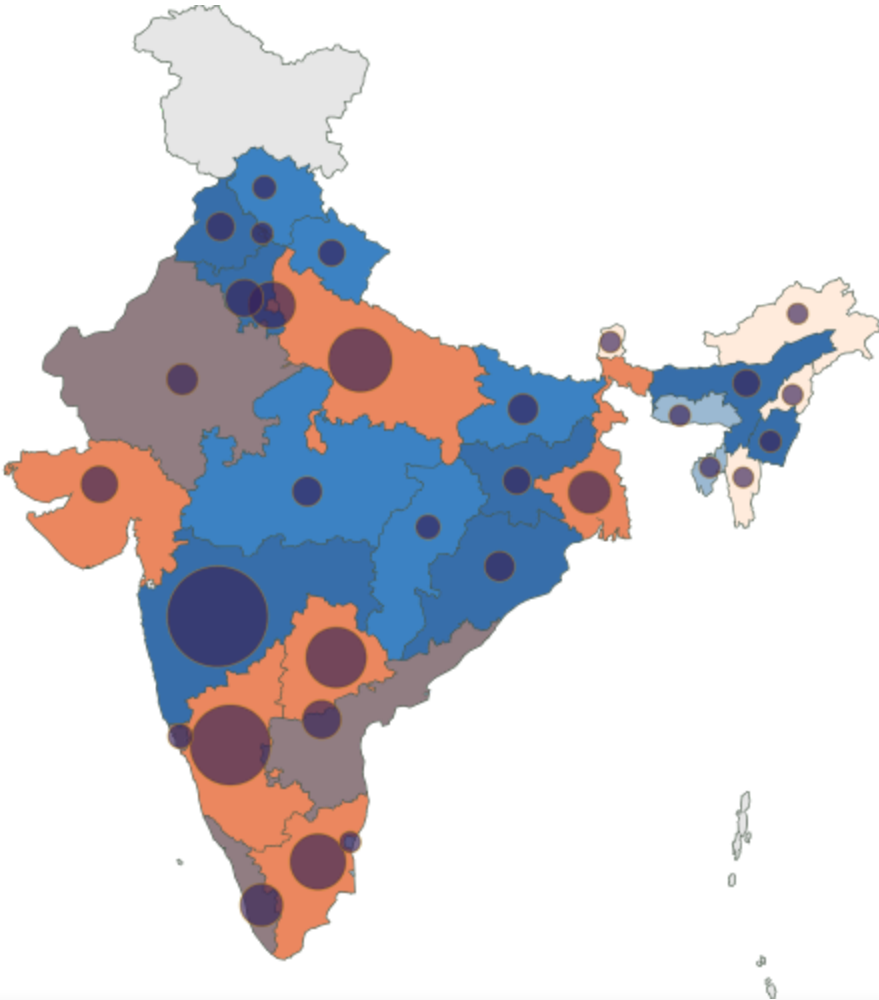


Overview

Orders

Analysis

Count of Order ID and Revenue by ship-state and Category



ship-state	Sum of Amount	Sum of Qty
	5,298.00	10
ANDAMAN & NICOBAR	18,441.30	29
ANDHRA PRADESH	4,52,026.12	807
ARUNACHAL PRADESH	10,980.90	15
ASSAM	1,69,588.21	287
BIHAR	2,44,175.78	374
CHANDIGARH	37,914.76	57
CHHATTISGARH	1,01,648.67	164
DADRA AND NAGAR	7,994.90	15
DELHI	6,50,013.88	1069
Goa	1,08,089.05	189
Gujarat	4,06,137.84	756
HARYANA	4,25,269.69	688
HIMACHAL PRADESH	74,281.85	124
JAMMU & KASHMIR	80,995.98	124
JHARKHAND	1,75,100.59	274
KARNATAKA	14,71,847.76	2556
KERALA	5,51,750.92	1011
LADAKH	5,375.00	6
MADHYA PRADESH	2,26,706.10	378
MAHARASHTRA	19,58,638.88	3393
MANIPUR	35,017.33	49
MEGHALAYA	23,739.00	40
MIZORAM	6,733.00	15
Total	1,16,72,354.01	20096