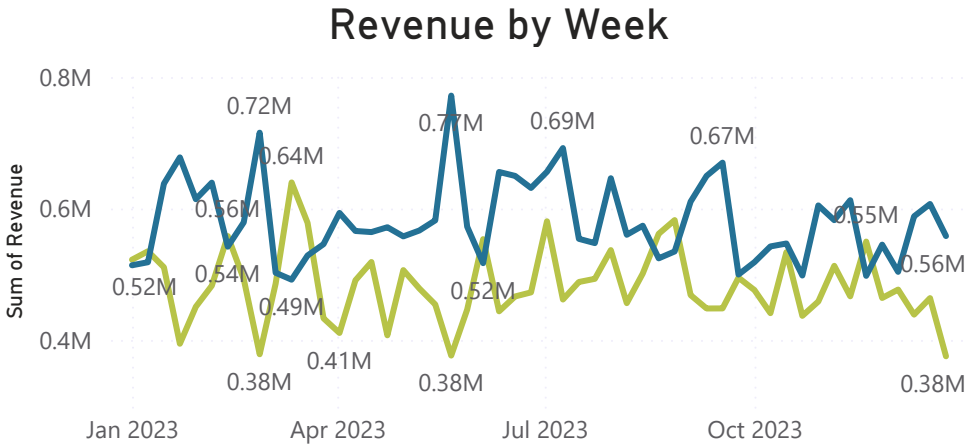
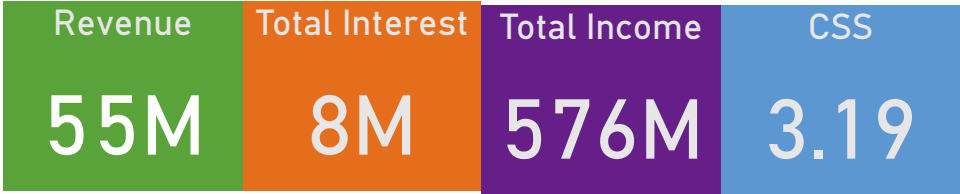
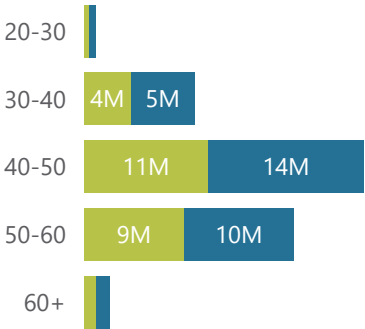


Credit Card Customer Report

1.

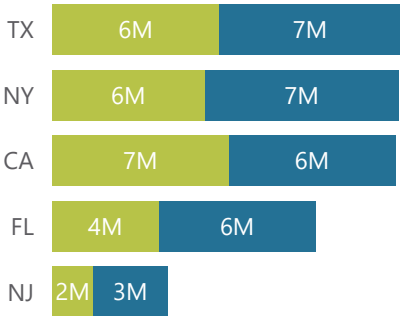


Revenue by Age-Group

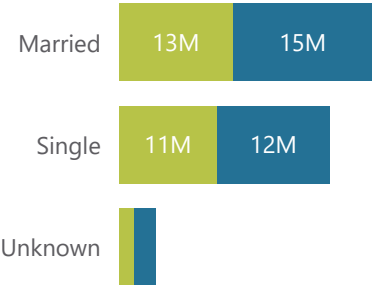


Customer_Job	Sum of Revenue	Sum of Interest_Earned	Sum of Income
Retirees	4535184	630359	48675030
Blue-collar	6904279	952801	72262158
Selfemployeed	8261758	1119742	75313288
Govt	8111701	1160016	88773989
White-collar	10114656	1441074	103930055
Businessman	17387832	2539390	186959919
Total	55315410	7843382	575914439

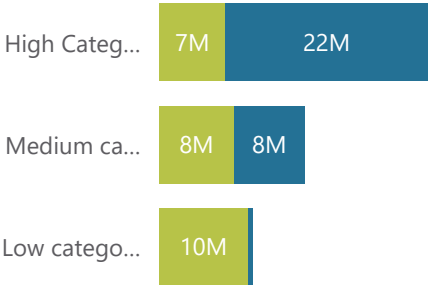
Revenue by Top-5 States



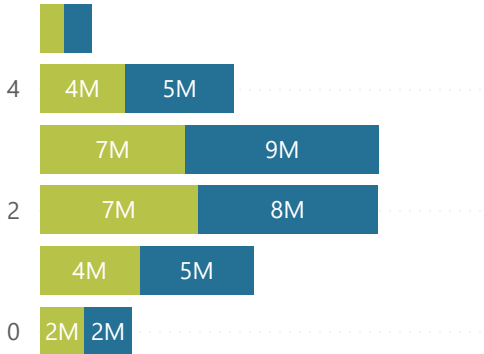
Revenue by Marital-status



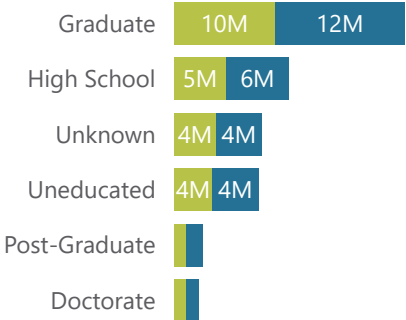
Revenue by Income-Category



Revenue by Dependent



Revenue by Education-Level



Credit Card Transaction Report

1.

Revenue

55M

Total Interest

8M

Total Amount

45M

Count

656K

Card_Category	Sum of Revenue	Sum of Total_Trans_Amt	Sum of Interest_Earned
Platinum	1135608	953314	161629
Gold	2454072	2024078	373784
Silver	5586332	4586746	812081
Blue	46139398	36957875	6495888
Total	55315410	44522013	7843382

Q4

Q3

Q2

Q1

Week_Start_Date

All

Silver

Blue

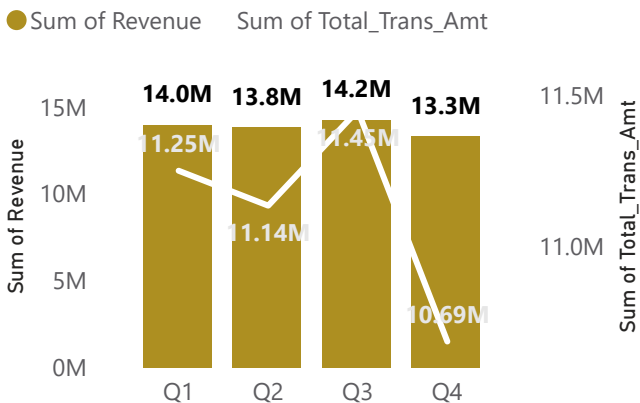
Gold

Platinum

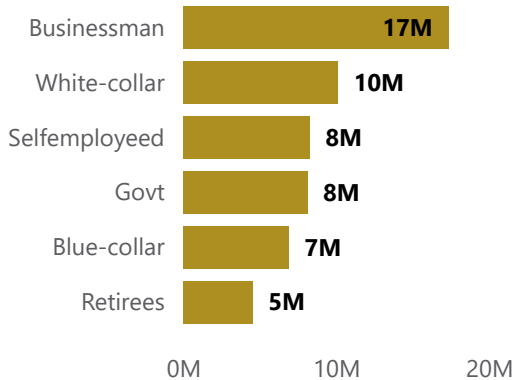
F

M

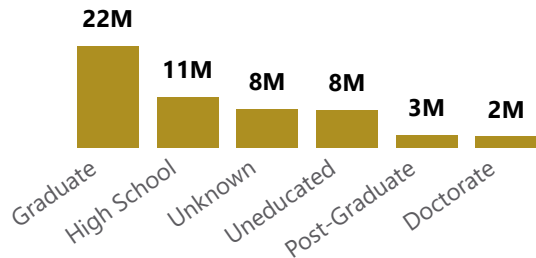
QTR Revenue and Sum of Total Transaction Count



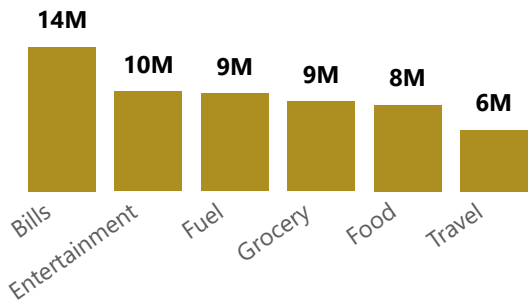
Revenue by Customer Occupation



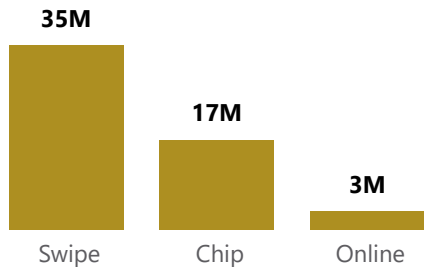
Revenue by Education-Level



Revenue by Expenditures



Revenue by Expenditure-Type



Revenue by Card-Type

