

# Employees Dashboard

## EmployeeType

Contract  
Full-Time  
Part-Time

Total Employees  
3000

Active Employees  
2458

Avg.Engagement score  
2.93

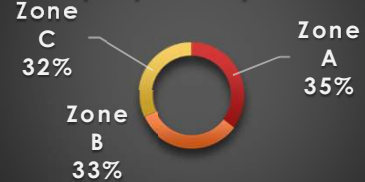
Avg.Satisfaction score  
3.22

Avg.Work-Life Balance score  
2.98

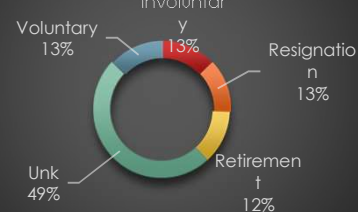
## Total Employee-Type



## Employee Pay-Zone



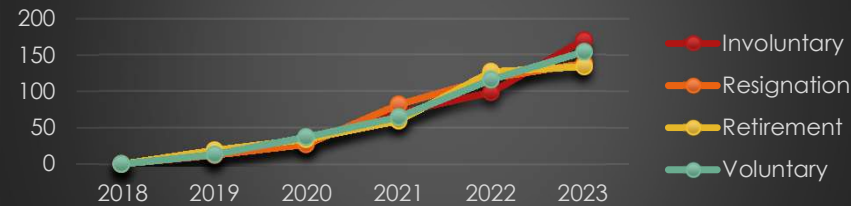
## Employee-Termination-Type



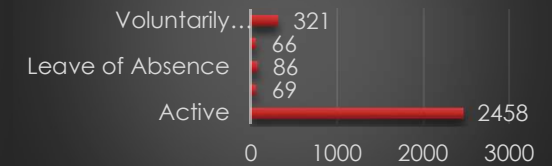
## Total Employee Classification-Type



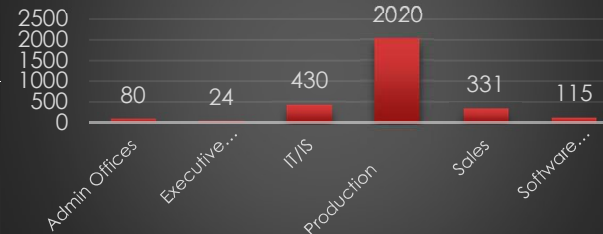
## Terminated Employees by Year



## Total Employees by Employee-Status



## Total Performance Score by Department



## Training Program and Training Outcome



## Racedesc by Gender



## Training Name and Type by Training Cost

