

SALES DASHBOARD

Qtr 1

Qtr 2

Qtr 3

Qtr 4

State

All

438K

Sum of Amount

37K

Sum of Profit

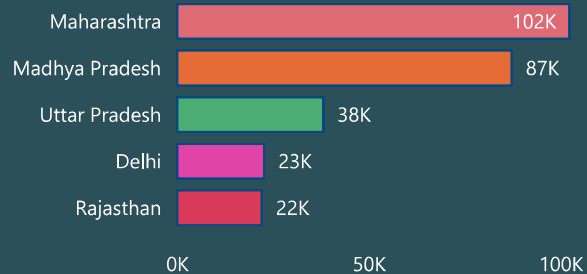
5615

Sum of Quantity

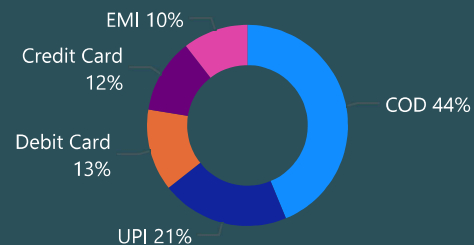
121K

Sum of average

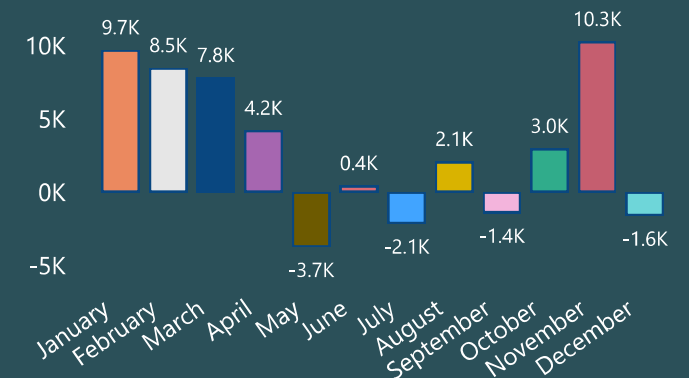
Sum of Amount by State



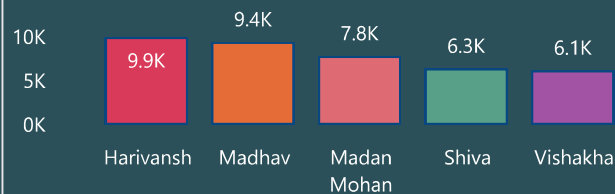
Quantity by Payment Modes



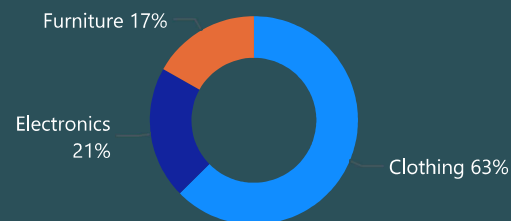
Monthly Profit



Sum of Amount by CustomerName



Quantity by Category



Sum of Profit by Sub-Category

