



# FLIPMART SALES DASHBOARD

Year, Quarter, Month, Day

- ☒ Select all
- ▼

2019
- ▼

2020
- ▼

2021

Shipping Mode

- ☐ Select all
- ☐ First Class
- ☐ Same Day
- ☐ Second Class

12.64M

Total Sales

1.47M

Total Profit

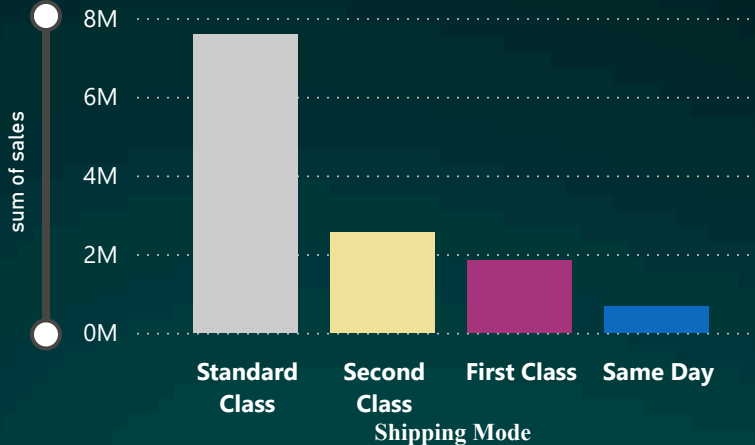
178K

Total Quantity

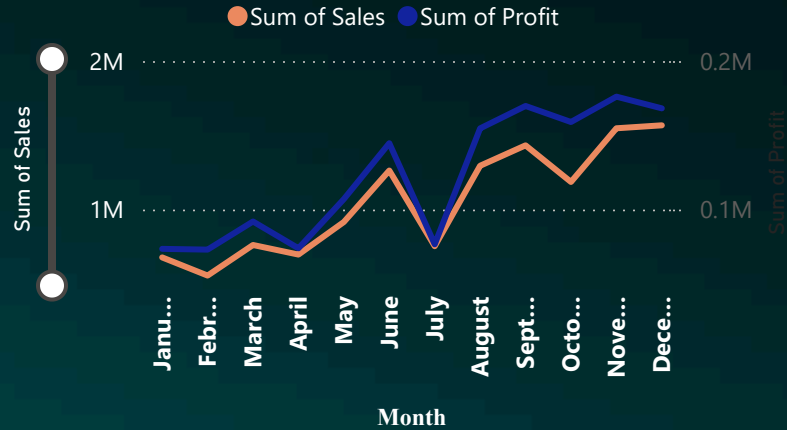
51.29K

Transactions

sum of sales by Shipping Mode



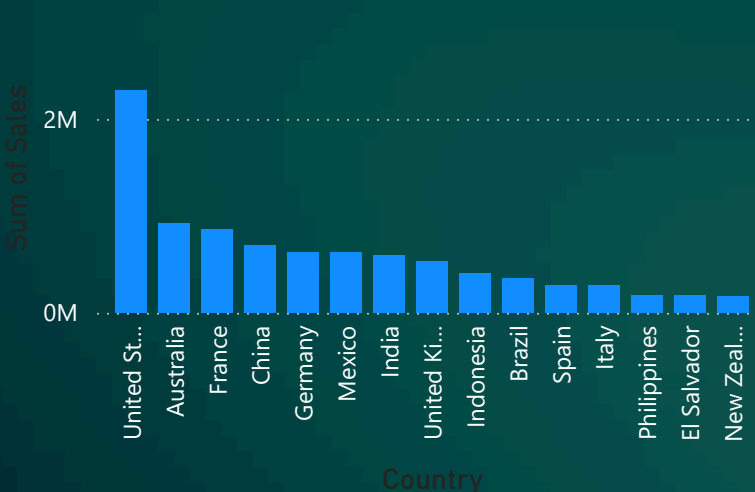
Sum of Sales and Sum of Profit by Month



top 5 sales sub category wise

Sub-Category	Sum of Sales	Sum of Profit	Sum of Quantity
Binders	4,61,869.39	72,433.15	21403
Storage	11,26,812.97	1,08,416.68	16884
Art	3,71,613.15	57,829.86	16215
Paper	2,41,787.53	58,111.65	12672
Chairs	15,01,681.76	1,40,396.27	12336
Phones	17,06,824.14	2,16,717.01	11870
Furnishings	3,85,155.97	46,845.43	11163
Accessories	7,49,237.02	1,29,626.31	10946
Total	1,26,42,501.91	14,67,457.29	178312

Sum of Sales by Country



Sum of Profit by Category

Technology Office Supplies Furniture

