



Total Sales

769M



Total Quantity

19K



Total Transactions

4K



Average

40.11K



Month

January

February

March

April

May

June

July

August

Septemb...

October

November

December

Date

All

Payment Method

☐ Cash

Brand

☐ Apple

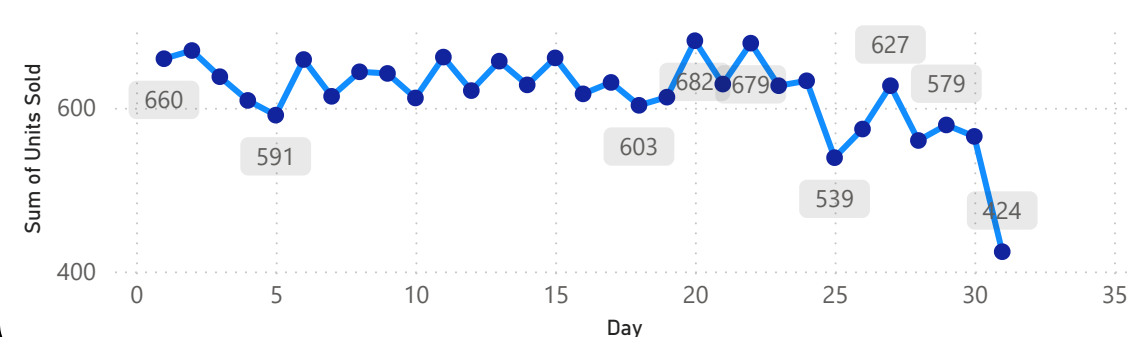
Day Name

☐ Friday

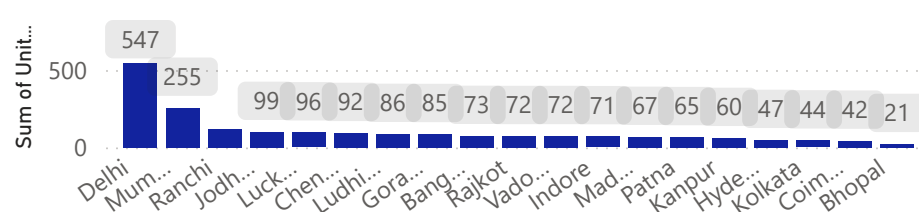
Total Sales by City



Sum of Units Sold by Day



Sum of Units Sold by City

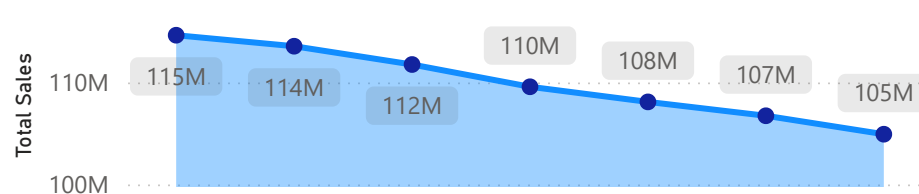


Customer Ratings by Customer Ratings



Brand	Total Sales	Total Quant
Apple	161615730	39
Samsung	160038055	39
OnePlus	153719439	38
Vivo	150078428	38
Total	769204988	191

Total Sales by Day Name



Total Transactions by Payment Method

