

FILTER PANEL

Outlet Location Type
All

Outlet Size
All

Item Type
All



\$1.20M

TOTAL SALES



\$141

AVG SALES



8523

NO OF ITEMS



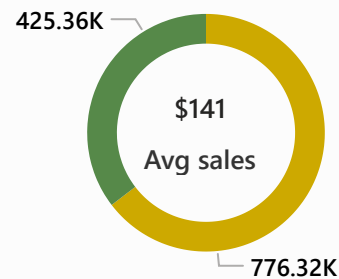
3.9

AVG RATING




OUTLET SIZE

Low Fat Regular



FAT BY OUTLET

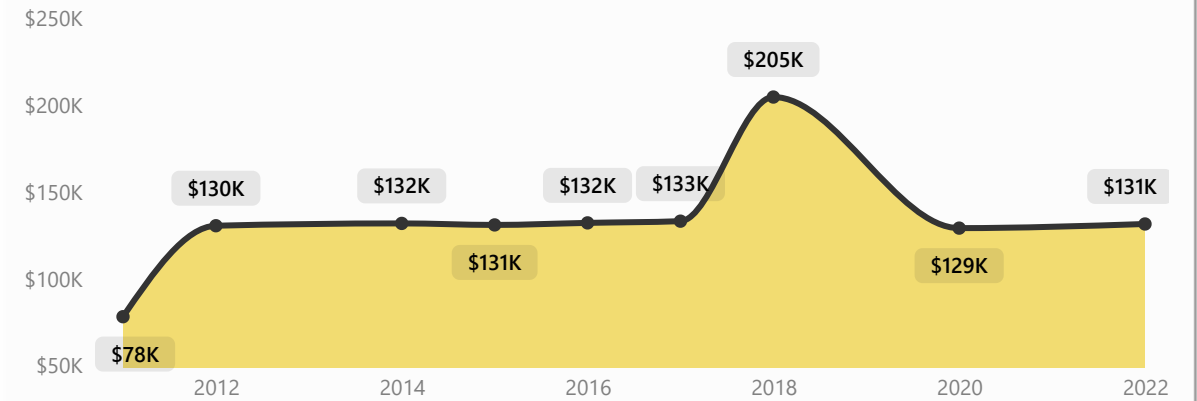
Low Fat Regular



ITEM TYPE

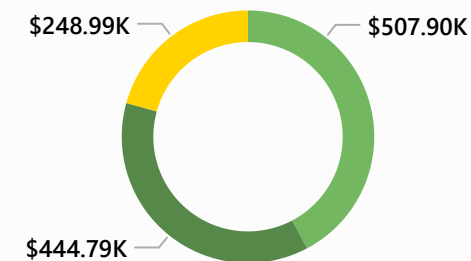
Total Sales	Avg sales	No of Items	Avg Rating
Household		\$149	
Dairy		\$148	
Starchy F...		\$148	
Snack Fo...		\$146	
Fruits an...		\$145	
Seafood		\$142	
Breakfast		\$142	
Breads		\$141	
Meat		\$140	
Canned		\$140	
Frozen F...		\$139	
Hard Dri...		\$137	
Others		\$133	
Soft Drin...		\$131	
Health a...		\$131	
Baking G...		\$126	

OUTLET ESTABLISHMENT

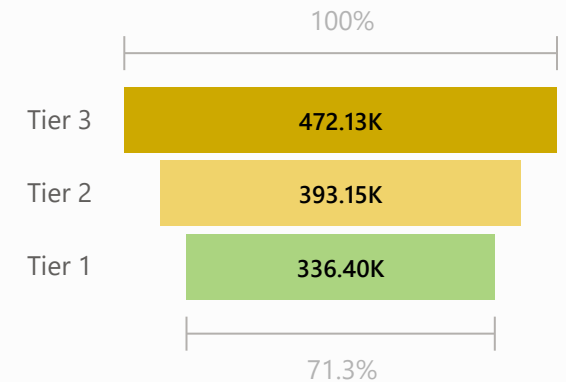


OUTLET SIZE

Medium Small High



OUTLET LOCATION



OUTLET TYPE

Outlet Type	Total Sales	No of Items	Avg sales	Avg Rating	Item Visibility
Supermarket Type3	\$130.71K	935	\$140	4	0.06
Supermarket Type2	\$131.48K	928	\$142	4	0.06
Supermarket Type1	\$787.55K	5577	\$141	4	0.06
Grocery Store	\$151.94K	1083	\$140	4	0.10