

Superstore Dashboard

Sales
1.10M

Profit
132.17K

Quantity
19K

Count of Orders
4999

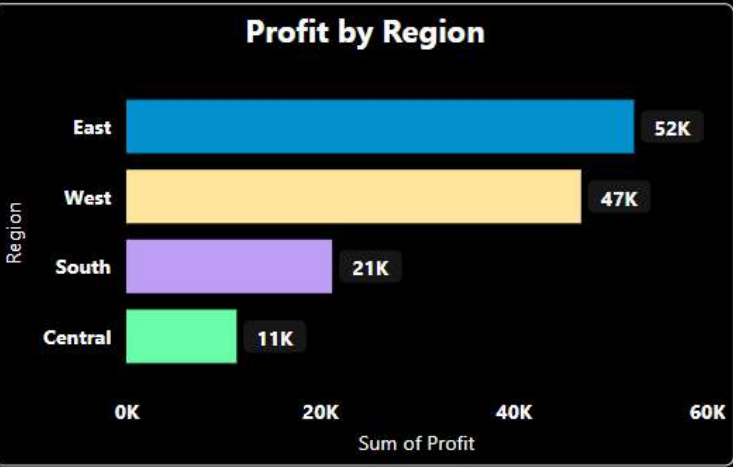
Profit %
13.69%

Region
All

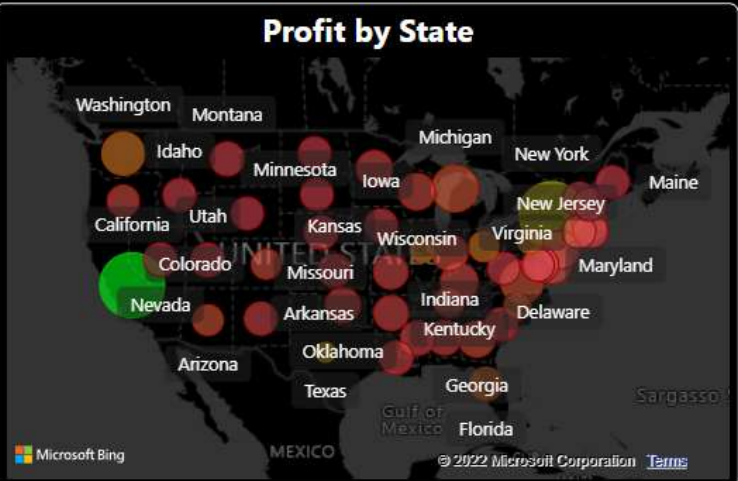
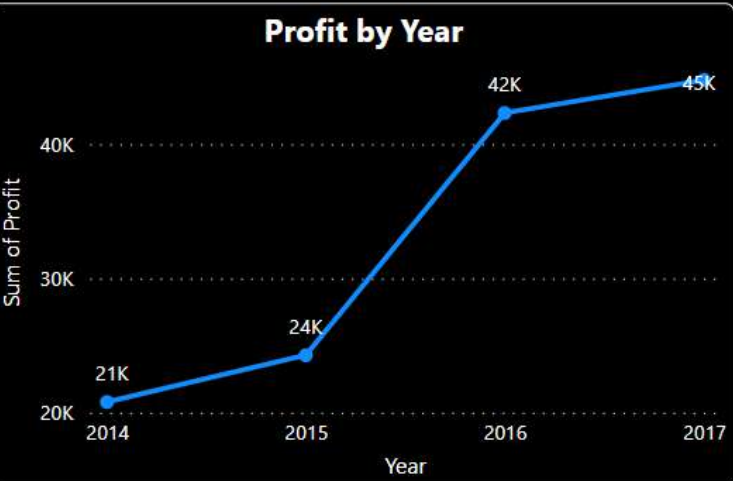
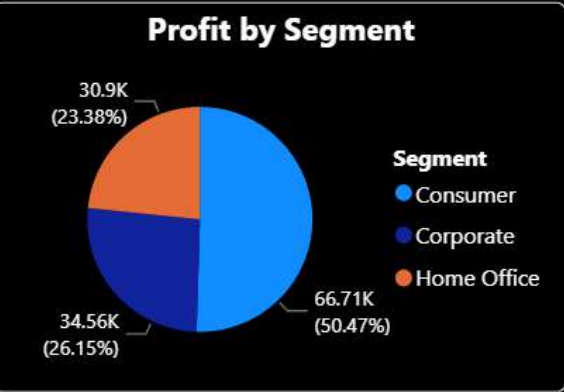
Segment
All

Sub-Category
All

Order Date
03-01-2014 30-12-2017



Country	State	City	Profit
United States	Alabama	Auburn	326.19
United States	Alabama	Decatur	455.86
United States	Alabama	Florence	82.91
United States	Alabama	Hoover	13.72
United States	Alabama	Huntsville	678.57
United States	Alabama	Mobile	309.44
United States	Alabama	Montgomer	350.19
Total			1,32,166.76



Superstore Dashboard

Sales
1.10M

Profit
132.17K

Quantity
19K

Count of Orders
4999

Profit %
13.69%

Region

All

Segment

All

Sub-Category

All

Order Date

03-01-2014

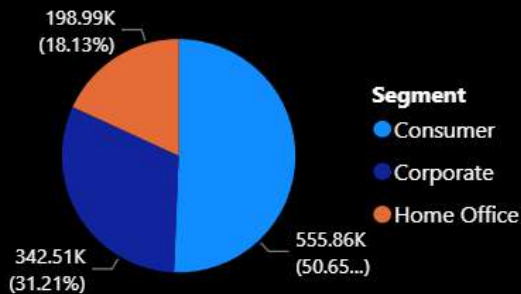
30-12-2017

Sales by Region



Country	State	City	Sales
United States	Alabama	Auburn	846.29
United States	Alabama	Decatur	1,863.62
United States	Alabama	Florence	170.22
United States	Alabama	Hoover	492.71
United States	Alabama	Huntsville	1,761.17
United States	Alabama	Mobile	1,091.87
United States	Alabama	Montgomer	1,400.57
Total			10,97,358.66

Sales by Segment



Sales by Year



Sales by State



Superstore Dashboard

Sales
1.10M

Profit
132.17K

Quantity
19K

Count of Orders
4999

Profit %
13.69%

Region
All

Segment
All

Sub-Category
All

Order Date
03-01-2014 30-12-2017

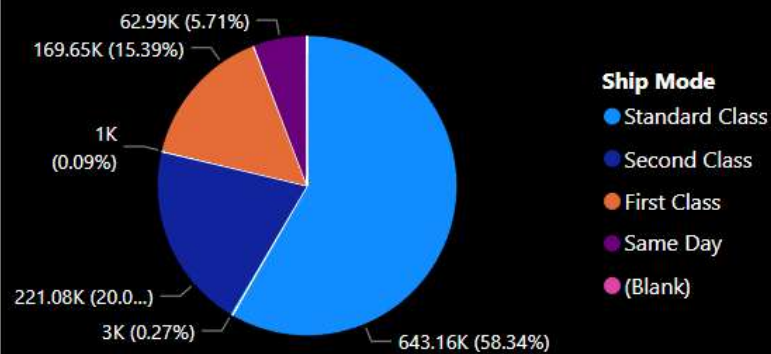
Category
All

Ship Mode
All

Sales and Profit by Year



Sales and Count of Orders by Ship Mode



Sales by Sub-Category

