

Years

2019

2020

127.41M

Total Revenue

39.04K

Average Revenue

9

Total Country

3264

Total Transaction

Quarter

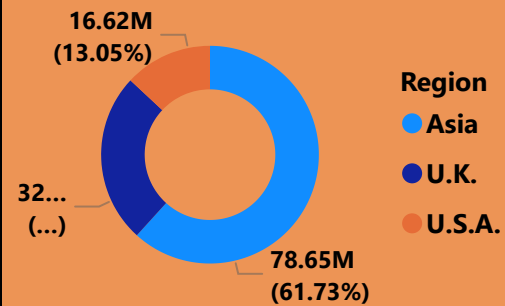
QTR 1

QTR 2

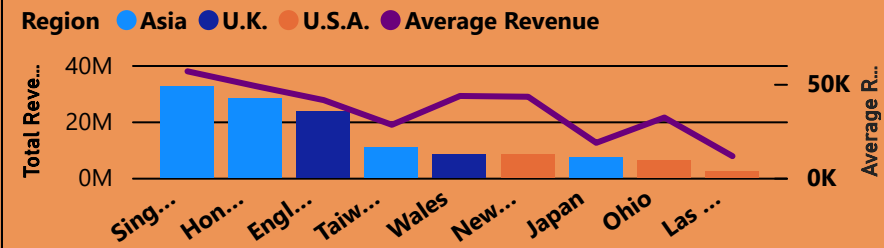
QTR 3

QTR 4

Total Revenue by Region



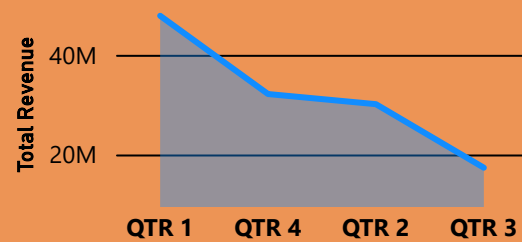
Total Revenue and Average Revenue by Country and Region



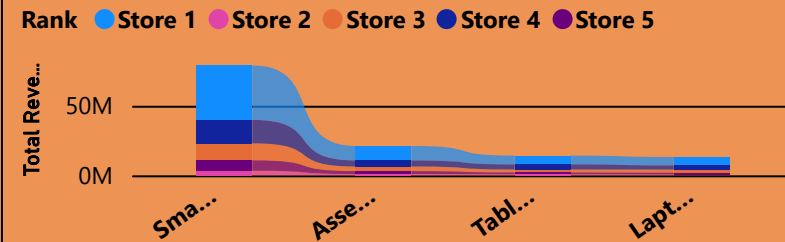
Total Revenue by Store



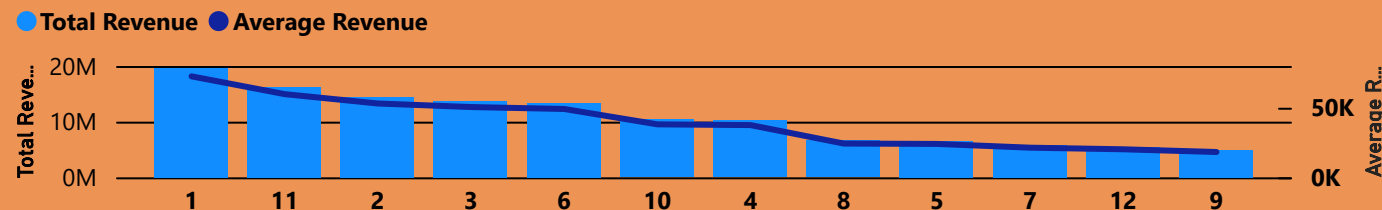
Total Revenue by Quarter



Total Revenue by Products and Rank



Total Revenue and Average Revenue by Month



Rank

Store 1

Store 2

Store 3

Store 4

Sales Reps

Total Transaction

Total Revenue

Aaron C.	192	21,63,330.
Andrew T.	192	2,09,20,686.
Bryan K.	192	82,73,187.
Claire P.	192	69,30,946.
Dennis C.	192	86,49,488.
Edson L.	192	34,53,300.
Emma J.	192	22,00,990.
George C.	192	61,47,842.
Jansen B.	192	1,37,43,773.
Jason W.	192	83,13,976.
Louis N.	192	1,90,08,610.
Michelle L.	192	33,84,749.
Simon W.	192	31,12,122.
Total	3264	12,74,14,058.