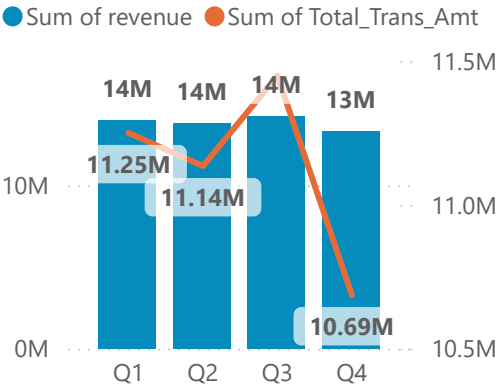


Credit Card Transaction Reports

QTR Revenue And Total Trans count



Week_Start_...
All

Sum of Total_Trans_Vol
656K

Sum of revenue
55M

Sum of Total_Trans_Amt
45M

Sum of...
8M

Q4

Q3

Q2

Q1

Silver

Blue

Gold

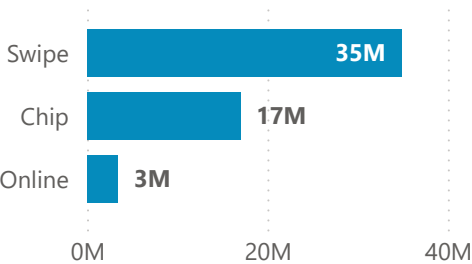
Platinum

F

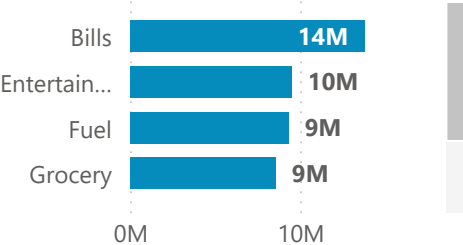
M

Card_Category	Sum of revenue	Sum of Total_Trans_Amt	Sum of Interest_Earned
Blue	46139398	36957875	6495888
Gold	2454072	2024078	373784
Platinum	1135608	953314	161629
Silver	5586332	4586746	812081
Total	55315410	44522013	7843382

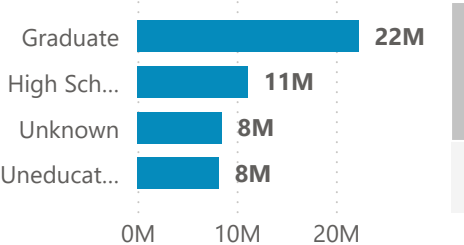
Revenue by Chip



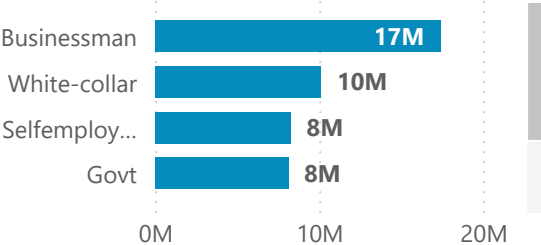
Revenue by Exp Type



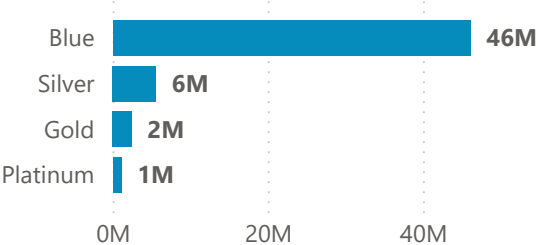
Revenue by Education



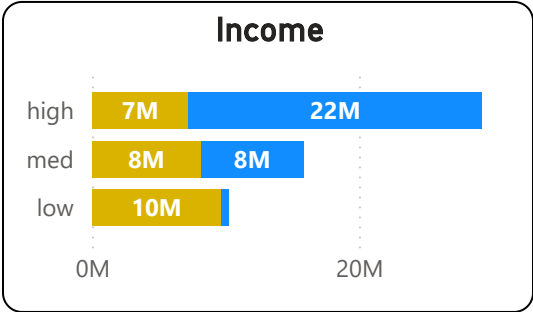
Revenue by Customer Job



Revenue by Card Category



Customers Transaction Reports



Week_Start_Date

All

Sum of revenue

55M

Sum of Income

576M

Sum of Interest_Earned

8M

Average of...

3.19

Q4 Q3 Q2 Q1

Silver Blue Gold Platinum

M F

Customer_Job	Sum of revenue	Sum of Income	Sum of Interest_Earned
Blue-collar	6904279	72262158	952801
Businessman	17387832	186959919	2539390
Govt	8111701	88773989	1160016
Retirees	4535184	48675030	630359
Selfemployeed	8261758	75313288	1119742
White-collar	10114656	103930055	1441074
Total	55315410	575914439	7843382

