

HOTEL DATA ANALYSIS

02-01-2018

14-09-2020

Hotel

All

Country

All

\$14.79M

Sum of Revenue

\$104.47

Average of adr

367.78K

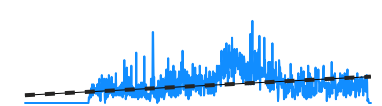
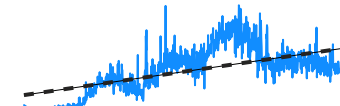
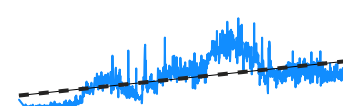
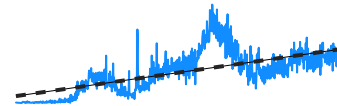
Total Nights

25.81%

Average of Discount

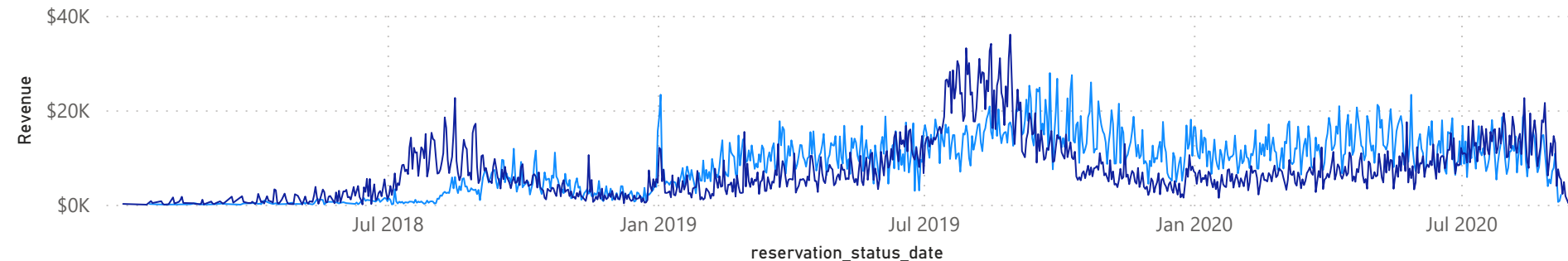
8.69K

Sum of required_car_parkin...



Revenue by reservation_status_date and Hotel

Hotel ● City Hotel ● Resort Hotel



Year	Sum of Revenue	Sum of required_car_parking_spaces	Parking Space
2018	\$17,77,663.192000012	1,283.00	2.49%
City Hotel	\$6,16,909.2109999994	185.00	0.95%
Resort Hotel	\$11,60,753.9809999997	1,098.00	3.43%
2019	\$79,31,346.614999856	5,161.00	2.50%
City Hotel	\$43,88,221.474999956	1,384.00	1.29%
Resort Hotel	\$35,43,125.140000005	3,777.00	3.80%
2020	\$50,81,802.978999957	2,248.00	2.05%
Total	\$1,47,90,812.785999983	8,692.00	2.36%

Sum of Revenue by hotel

