

BANK LOAN REPORT | SUMMARY



Summary

Overview

Details

State

All

Grade

All

Purpose

All

Total Loan Applications

38.6K

MTD

4.3K

MOM

6.9%

Total Funded Amount

\$435.8M

MTD

\$54.0M

MOM

13.0%

Total Amount Received

\$473.1M

MTD

\$58.1M

MOM

15.8%

Average Interest Rate

12.0%

MTD

12.4%

MOM

3.5%

Average DTI

13.3%

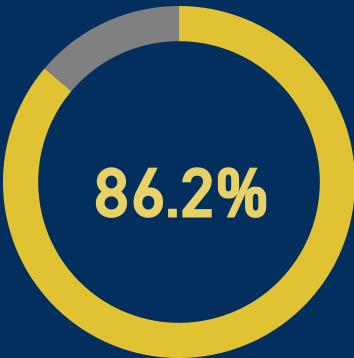
MTD

13.7%

MOM

2.7%

Good Loan Issued



Good Loan Application

33K

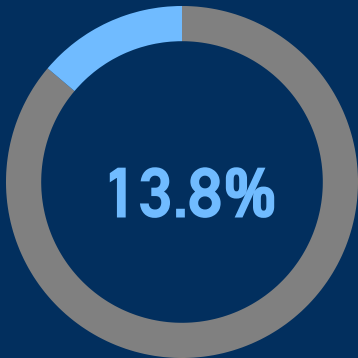
Good Loan Funded Amount

\$370.2M

Good Loan Received Amount

\$435.8M

Bad Loan Issued



Bad Loan Application

5.33K

Bad Loan Funded Amount

\$65.5M

Bad Loan Received Amount

\$37.3M

Loan Status

Loan Status	Total Loan Application	Total Funded Amount	Total Amount Received	MTD Funded Amount	MTD Amount Received	Average Interest Rate	Averag DTI
Fully Paid	32145	\$35,13,58,350	\$41,15,86,256	\$4,13,02,025	\$4,78,15,851	11.64%	13.17%
Charged Off	5333	\$6,55,32,225	\$3,72,84,763	\$87,32,775	\$53,24,211	13.88%	14.00%
Current	1098	\$1,88,66,500	\$2,41,99,914	\$39,46,625	\$49,34,318	15.10%	14.72%
Grand Total	38576	\$43,57,57,075	\$47,30,70,933	\$5,39,81,425	\$5,80,74,380	12.05%	13.33%

BANK LOAN REPORT | Overview



Summary

Overview

Details

Select a Measure

Total Funded Am... ▾

State

CA ▾

Grade

All ▾

Good vs Bad

Bad Loan ▾

Total Loan Applications

1057

MTD

0.1K

MOM

25.0%

Total Funded Amount

\$13.1M

MTD

\$1.9M

MOM

49.2%

Total Amount Received

\$7.2M

MTD

\$1.1M

MOM

74.1%

Average Interest Rate

13.8%

MTD

14.7%

MOM

2.6%

Average DTI

13.5%

MTD

14.4%

MOM

16.0%

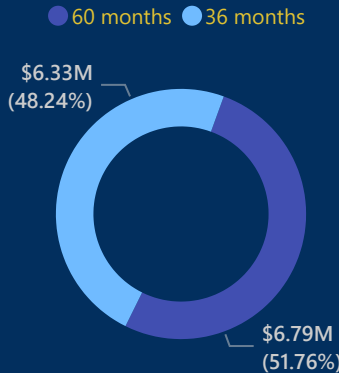
Total Funded Amount by Month



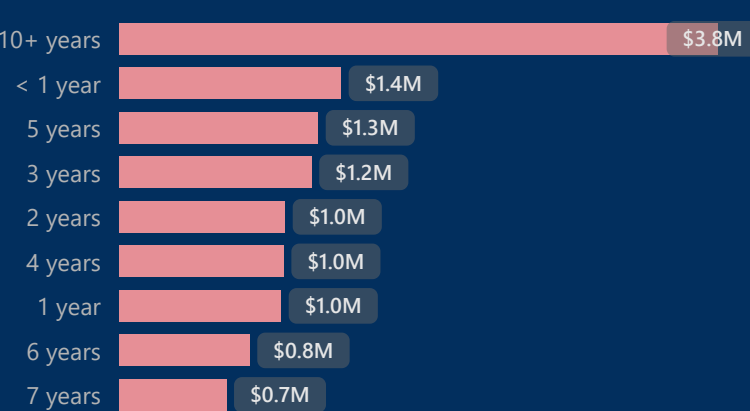
Total Funded Amount by State



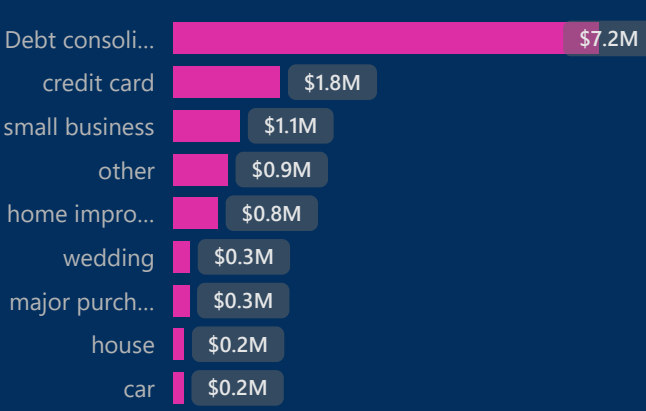
Total Funded Amount by Term



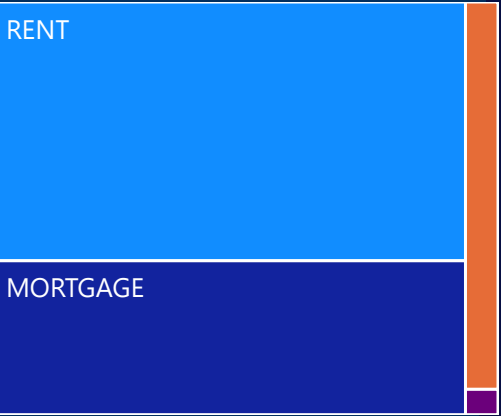
Total Funded Amount by Employee Length



Total Funded Amount by Purpose



Total Funded Amount by Home Ownership



BANK LOAN REPORT | Details



Summary

Overview

Details

Select a Measure

Total Funded Am... ▾

State

CA ▾

Grade

All ▾

Good vs Bad

Bad Loan ▾

Total Loan Applications

1057

MTD

0.1K

MOM

25.0%

Total Funded Amount

\$13.1M

MTD

\$1.9M

MOM

49.2%

Total Amount Received

\$7.2M

MTD

\$1.1M

MOM

74.1%

Average Interest Rate

13.8%

MTD

14.7%

MOM

2.6%

Average DTI

13.5%

MTD

14.4%

MOM

16.0%

Id	Purpose	Home Ownership	Grade	Sub grade	Issue_date	Total Funded Amount	Interest Rate	Installments	Total Amount Received
359401	car	RENT	C	C3	08 October 2021	\$6,000	0.12	200.47	\$5,104
434591	car	RENT	A	A5	09 August 2021	\$4,000	0.09	127.09	\$3,042
470041	car	OWN	A	A1	10 January 2021	\$4,800	0.07	148.32	\$3,210
523776	car	RENT	B	B4	10 June 2021	\$10,000	0.11	219.88	\$12,181
558758	car	MORTGAGE	B	B5	10 August 2021	\$5,000	0.12	165.74	\$2,375
568568	car	RENT	D	D2	10 August 2021	\$5,000	0.15	173.85	\$3,824
572896	car	RENT	B	B3	10 September 2021	\$4,625	0.11	100.84	\$906
573788	car	MORTGAGE	F	F1	10 September 2021	\$8,500	0.18	217.24	\$8,921
596895	car	RENT	D	D4	10 October 2021	\$4,000	0.16	97.17	\$766
660819	car	RENT	C	C2	11 February 2021	\$10,000	0.13	337.23	\$2,409
669087	car	RENT	C	C3	11 February 2021	\$2,900	0.13	66.63	\$2,148
672391	car	RENT	F	F1	11 February 2021	\$12,000	0.18	306.36	\$3,375
678111	car	RENT	B	B5	11 February 2021	\$6,600	0.11	143.87	\$3,427
693693	car	MORTGAGE	D	D3	11 March 2021	\$12,000	0.15	287.25	\$14,650
722089	car	RENT	B	B2	11 April 2021	\$4,375	0.10	141.17	\$879
751543	car	RENT	D	D5	11 May 2021	\$2,950	0.17	105.90	\$1,375
783561	car	RENT	A	A4	11 June 2021	\$6,000	0.07	186.61	\$1,575
794680	car	MORTGAGE	C	C5	11 June 2021	\$6,000	0.15	208.67	\$1,869
857274	car	RENT	D	D2	11 August 2021	\$12,000	0.16	291.76	\$6,351