

Financial Analysis Dashboard

Year

2019

2020

Quarter

QTR 1

QTR 2

QTR 3

QTR 4

Rank

Store 1

Store 2

Store 3

Store 4

Store 5

Total Revenue

127.41M

Total Average Revenue

39.04K

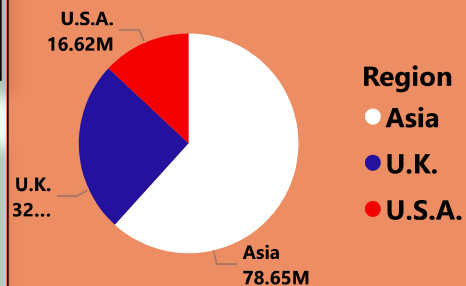
Total Country

3264

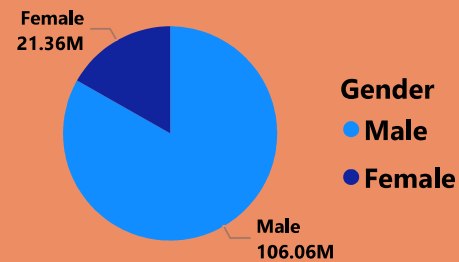
Total Transaction

3264

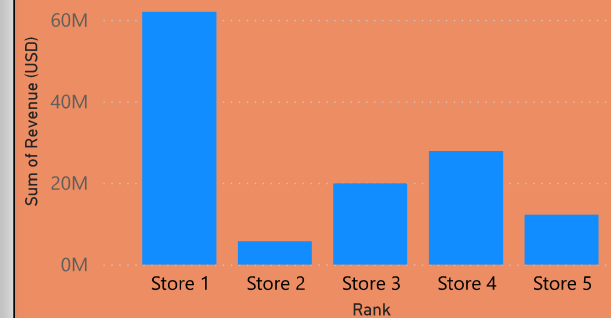
Total Revenue by Region



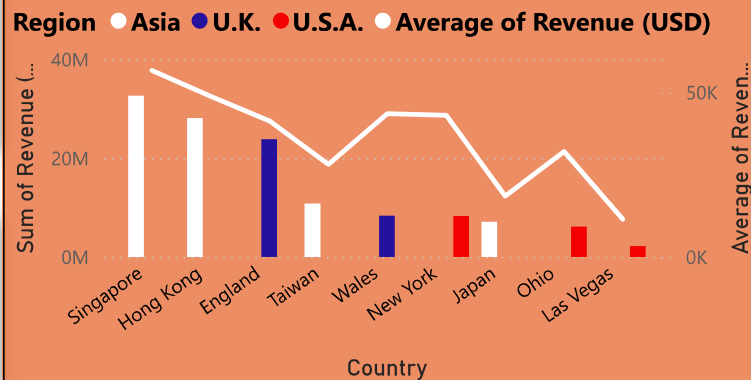
Total Revenue by Gender



Total Revenue by Rank



Total Revenue and Average of Revenue by Country and by region



Total Revenue by Products and Rank

