

SAVAN'S DASHBOARD

Order Date

1/1/2017



12/31/2020

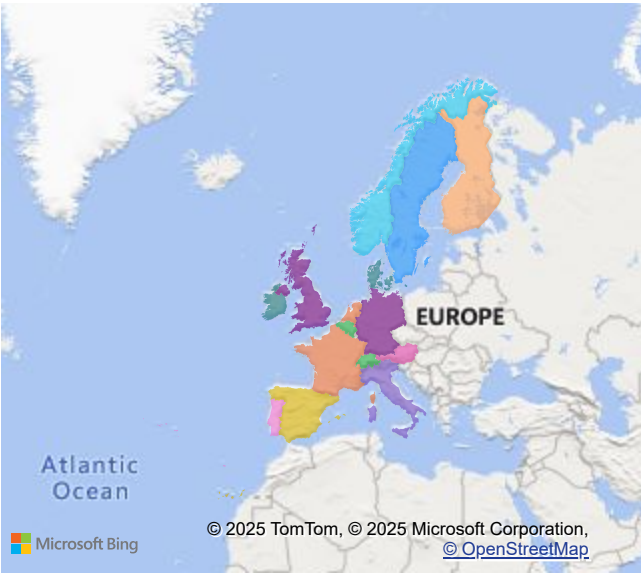


Ship Mode

- ☐ Economy
- ☐ Economy Plus
- ☐ Immediate
- ☐ Priority

Business By Countries Served

Sales ●3 ●4 ●5 ●6 ●7 ●8 ●9 ●10 ●11



1M

Sum of Sales

641K

Sum of Cost

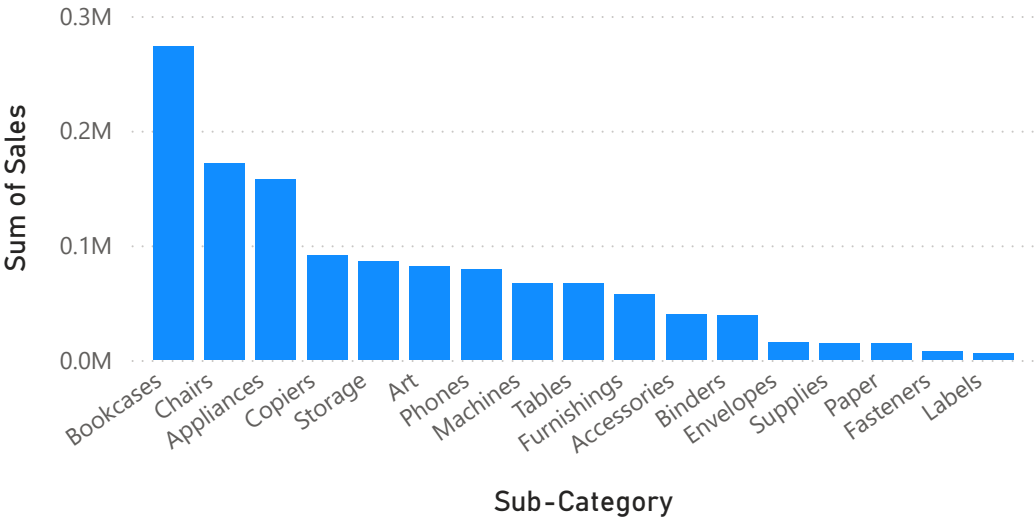
627K

Sum of Profit

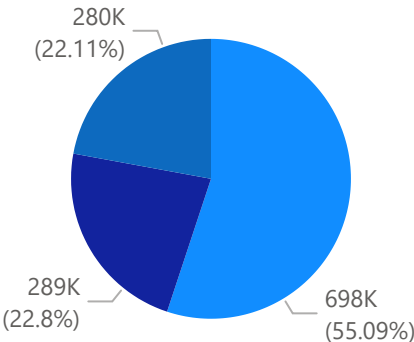
List of company customers

Customer Name	Sum of Sales	Sum of Profit	Sum of Cost
Lola Hughes	7623	3506	4117
Alexander Bond	6961	3506	3455
Ashton Charles	6895	5397	1498
Philip Newsom	6631	2402	4229
Juan Smith	6424	3298	3126
Phoebe Moore	6355	1620	4735
Harrison Cooke	6217	1939	4278
Bettie Lang	6026	2426	3600
George Dawson	5951	3351	2600
Maya O'Sullivan	5834	783	5051
Total	1267564	626967	640597

Sum of Sales by Sub-Category



Sum of Sales by Region



Region

- Central
- North
- South

Count of Order ID by Year and Quarter

